

United States Department of Agriculture

Natural Resources Conservation Service

Aberdeen, Idaho

January 2023

Idaho Plant Materials Technical Note No. 24 (2023 revision)

CONSERVATION PLANT SPECIES FOR THE INTERMOUNTAIN WEST





United States Department of Agriculture

Acknowledgements

Issued January 2023

Plant Materials Technical Note No. 24 (2023 revision) was prepared by Dan Ogle, Plant Materials Specialist, NRCS Boise, Idaho (retired), Derek Tilley, PMC Manager, Aberdeen, ID, Loren St. John, Team Leader, NRCS Plant Materials Center Aberdeen, Idaho (retired), Mark Stannard, PMC Manager, NRCS, Pullman, Washington (retired), Larry Holzworth, Plant Materials Specialist, NRCS, Bozeman, Montana (retired), and Mary Wolf, PMC Agronomist, Aberdeen, ID.

Suggested citation:

USDA-Natural Resources Conservation Service. 2023. Plant Materials Technical Note No. 24: Conservation Plant Species for the Intermountain West. USDA-NRCS Aberdeen Plant Materials Center, Aberdeen, ID.

In accordance with Federal civil rights law and U.S. Department of Agriculture (USDA) civil rights regulations and policies, the USDA, its Agencies, offices, and employees, and institutions participating in or administering USDA programs are prohibited from discriminating based on race, color, national origin, religion, sex, gender identity (including gender expression), sexual orientation, disability, age, marital status, family/parental status, income derived from a public assistance program, political beliefs, or reprisal or retaliation for prior civil rights activity, in any program or activity conducted or funded by USDA (not all bases apply to all programs). Remedies and complaint filing deadlines vary by program or incident.

Persons with disabilities who require alternative means of communication for program information (e.g., Braille, large print, audiotape, American Sign Language, etc.) should contact the responsible Agency or USDA's TARGET Center at (202) 720-2600 (voice and TTY) or contact USDA through the Federal Relay Service at (800) 877-8339. Additionally, program information may be made available in languages other than English.

To file a program discrimination complaint, complete the USDA Program Discrimination Complaint Form, AD-3027, found online at <u>How to File a Program Discrimination Complaint</u> and at any USDA office or write a letter addressed to USDA and provide in the letter all of the information requested in the form. To request a copy of the complaint form, call (866) 632-9992. Submit your completed form or letter to USDA by: (1) mail: U.S. Department of Agriculture, Office of the Assistant Secretary for Civil Rights, 1400 Independence Avenue, SW, Washington, D.C. 20250-9410; (2) fax: (202) 690-7442; or (3) email: <u>program.intake@usda.gov</u>.

USDA is an equal opportunity provider, employer, and lender.

Table of Contents

INTRODUCTION	4
ECOLOGY AND CLIMATE	5
PLANS AND SPECIFICATIONS	6
Seed Mixture Development	6
Table 1. Example seed mix developed for LOAMY 10-13 ARTRW8/PSSPS	6
Table 2. Drill calculations for the seed mix from Table 1	7
Seed	7
Seedbed Preparation	7
Fertilizer	7
Seeding	8
Row Spacing Rate Adjustments	8
Table 3. Seeding rate and seeds/row foot calculations	8
Seeding Dates	9
Table 4. Generally accepted planting dates for the Intermountain West	9
Cover and Nurse Crops	9
Seeding Protection	10
EVALUATION AND MAINTENANCE	10
GRASSES	11
WETLAND GRASS-LIKE PLANTS	24
FORBS AND LEGUMES	26
WOODY PLANTS	41
APPENDIX	53
Table 5. Grass characteristics ranked by precipitation requirements (low-high)	53
Table 6. Grass seeding information	56
Table 7. Grass-like wetland species	59
Table 8. Forb characteristics ranked by precipitation requirements (low-high)	60
Table 9. Forb seeding information	65
Table 10. Shrub characteristics ranked by precipitation requirements (low-high)	70
Table 11. Shrub planting information	73

Introduction

The plants discussed in this Technical Note are recommended for use in suitable habitat in Idaho and Utah. These two states cover a vast range of elevations and climate with elevations ranging from 660 feet in Washington County, UT and 700 feet in Nez Perce County, ID to over 12,000 feet in the higher peaks of both states. The primary focus of this document is to describe species for those habitats most frequently encountered by NRCS field office staff; therefore, upper alpine species are not covered here. Additionally, due to the wide range of elevation and climate found within these two states, many of the species have applicability in appropriate sites in neighboring areas with similar conditions.

Conservation seedings and plantings are a complicated process requiring considerable planning to provide the best chances of success. Selecting species that are best adapted to the site and that will provide the desired ecological outcome is critical. This Technical Note is intended to provide conservationists with relevant information on those species most commonly used in restoration, reclamation and forage plantings in the Aberdeen Plant Materials Center (PMC) service area including Idaho and Utah and portions of neighboring states. Brief species descriptions and uses are provided in the text. Finally, the Apendix contains a number of tables listing characteristics that are important for species selection and the implementation of a seeding or planting.

All seeding rates are based on Pure Live Seed (PLS). The rates used in this guide generally target 20 to 30 seeds/ft² for the larger seed size species (< 500,000 seeds per pound) and 40 to 50 seeds/ft² for the smaller seed size species (> 500,000 seeds per pound). The rates have also been adjusted based on past research findings for establishing stands and optimizing production. For additional seeding rate calculations for drill spacing see Table 3 on page 8. When developing seed mixtures, use a percentage of the full seeding rate to reflect the percentage desired in the mix. Listed rates are for drill seeding. For broadcast seeding, critical area planting and irrigated pasture and hay seeding, use 1.5 to 2X the listed rate.

The first scientific name listed in the plant narratives is the currently accepted name as found in the USDA-NRCS, PLANTS Database and is considered the proper scientific name. All other scientific names listed are intended for cross-reference in older publications.

For further information on specific topics and individual species, visit the <u>Plant Materials Program Technical</u> <u>Documents</u> website. The following Technical Notes (TNs) are suggested:

- TN 2a: Plants for Pollinators in the Intermountain West
- TN 2b: Plants for Pollinators in the Inland Northwest
- TN 2c: Plants for Pollinators in Eastern Utah and Western Colorado
- TN 4: Reading Seed Packaging Labels and Calculating Seed Mixtures
- TN 5: Using the Appropriate Legume Inoculant for Conservation Plantings
- TN 9a: Plants for Saline to Sodic Soil Conditions
- TN 10: Pasture and Range Seedings, Planning-Installation-Evaluation-Management
- TN 12: Guidelines for Determining Stand Establishment on Pasture, Range and Conservation Seedings
- TN 13: Principles of Seedbed Preparation for Conservation Seedings
- TN 32: Native Shrubs and Trees for Riparian Areas in the Intermountain West
- TN 38: Description, Propagation and Establishment of Wetland-Riparian Grass and Grass-like Species in the Intermountain West
- TN 65: Planning and Implementing a Seeding in Sage-Grouse Country

Ecology and Climate

The climate of the region is affected by location and elevation. Much of the area lies in the rain shadow created by the Cascade or Sierra Nevada Mountain ranges that block precipitation from Pacific storms. The winter weather depends on latitude. In the southern portion, winters are shorter, and have less winter precipitation and snow. In the northern portion, winters are colder and can have significant snow. Some areas in the southern and eastern portions of Utah in the Colorado Plateau can also experience summer, monsoonal moisture patterns.

The flora at lower elevations includes deserts, xeric shrublands and temperate grasslands. Higher elevation montane habitats include temperate coniferous forests including groves and forests of various species of pine, cedar, juniper, aspen, and other trees, with understory shrubs, grasses, and forbs. Wetland and riparian systems have unique species assemblages based on soil water availability and temperature. These areas can be dominated by sedges, willows and other species that tolerate periods of soil saturation.

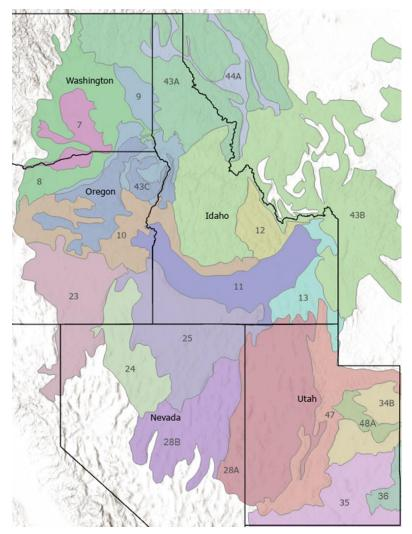


Figure 1. Map of general area covered by this Technical Note including Major Land Resource Areas (MLRAs).

Plans and Specifications

Seed Mixture Development

For native seed mixtures, a review of the ecological site description (ESD) assigned to the dominant soil at the planting site is a good place to start when selecting species and the percentage of each species in the seed mixture. For habitat restoration scenarios, choose 6 or more species including grasses, forbs and shrubs. Use the tables located in the appendix to help select species adapted to the precipitation range and soil texture of the site. It is also important to consider plant community succession. Inclusion of early seral species may assist the transition to the desired plant community. When developing a seed mix, consider the expected life span of the species. Some species have relatively short life spans, such as slender wheatgrass and, usually, should not make up more than a fraction of the mix. These species often establish quickly and including them will help stabilize the site while the slower and longer-lived species develop.

Be mindful of species compatibility issues due to varying growth forms or competitiveness. It is also important to be aware of recommended seeding depths for each species. When using a seeding drill, deep seeded species and shallow seeded species should be planted separately, if possible. If separate seeding is not feasible, then the shallower depth should be used.

Extra consideration should be used when combining native and introduced species in a seeding mix. This practice is generally not recommended, as introduced species are very competitive and may out-compete native plants. However, introduced forbs such as alfalfa, blue flax and small burnet can be successfully established with native grasses.

Another consideration is whether the seed needs a pre-treatment. Many, if not most, native forbs require a cold stratification period in order to germinate. These species are typically planted in the fall rather than the spring to allow for natural stratification. Additionally, legume seed should be inoculated with the proper rhizobacteria prior to planting. Legume seed often has a hard seed coat which may need to be mechanically or chemically scarified to allow immediate germination. This is most often handled by the seed vendor and should be specified when purchasing the seed.

	ed for LOAMY 10-13 ARTRW8/PSSPS. ses, forbs, and shrubs were chosen at bundance found in the ESD for the		
Species	Percentage in Mix		
Bluebunch wheatgrass	35		
Indian ricegrass	10		
Nevada bluegrass	5		
Thickspike wheatgrass	5		
Slender wheatgrass	5		
Curlycup gumweed	5		
Lewis' flax	5		
Western Yarrow	5		
Palmer penstemon	5		
Winterfat	t 10		
Wyoming big sagebrush 10			

Table 1 shows an example of a possible seed mixture developed for a project located within a LOAMY 10-13 ARTRW8/PSSPS community as determined by Web Soil Survey. Species selected and their percentages in the mix were estimated using the production values found in the ESD and by evaluating the tables in the appendix for other

complimentary species adapted to the local conditions. This seed mix includes grasses, forbs, and shrubs and offers some species (curlycup gumweed and slender wheatgrass) that are known early successional colonizers to aid in initial establishment.

In Table 2, the actual amounts of seed per acre to be applied are calculated by multiplying the full stand seed rate of each species (found in the appendix) by the percent of that species in the mix. Drill rates for 12-inch row spacing are shown. Other rate adjustments for row spacing and broadcast seeding are covered later in this document.

Table 2. Drill calculations for the seed mix from Table 1. Full stand seed rates (from the appendix) are multiplied by the desired percentage of the mix for each species

appendix) are multiplied by the desired percentage of the mix for each species				
Species	Percentage in Mix	Full Stand Drill Seed Rate (lb/ac)	Applied Drill Seed Rate (lb/ac)	
Bluebunch wheatgrass	35	8	2.8	
Indian ricegrass	10	8	0.8	
Nevada bluegrass	5	2	0.1	
Thickspike wheatgrass	5	6	0.3	
Slender wheatgrass	5	6	0.3	
Curlycup gumweed	5	5	0.25	
Lewis' flax	5	4	0.2	
Western Yarrow	5	0.5	0.025	
Palmer penstemon	5	2	0.1	
Winterfat	10	5	0.5	
Wyoming big sagebrush	10	0.25	0.025	

Seed

Use of certified seed is encouraged. All seed and planting materials shall be labeled and meet state seed/horticultural law standards. Seeding rates must be adjusted based on the seed tag purity and viability to ensure the required amount of pure live seed (PLS) is applied to site. See Plant Materials TN 4: Reading Seed Packaging Labels and Calculating Seed Mixtures, for detailed information on seed labels and calculating seed mixtures. Most legume seed is pre-inoculated when purchased. If fresh inoculation is needed, guidance on inoculation and the proper species of viable *Rhizobia* for each legume is listed in National Plant Materials TN 5: Using the Appropriate Legume Inoculant for Conservation Plantings.

Seedbed Preparation

Provide a firm weed-free seedbed (mechanically or chemically) that ensures seed contact with mineral soil and ample soil moisture to uniformly facilitate seedling emergence. *Seedbed Firmness Rule-of-thumb: a person's footprint will be no deeper than ¹/₂ inch.* A weed-free seedbed will generally not exceed 1 seedling/ft² of an unwanted plant at time of planting. Use of chemicals as an alternative to mechanical seedbed preparation should be considered when appropriate. See TN 13: Principles of Seedbed Preparation for Conservation Seedings for more information.

Fertilizer

Fertilizer is generally not applied on rangeland, but when needed, will be in accordance with a soil analysis and will meet the requirements of Nutrient Management (590). Research on low rainfall areas indicates that fertilization is not economical on sites with less than 16 inches mean annual precipitation. For forage plantings in areas with greater than 16 inches annual precipitation or irrigated, fertilizer applications will be in accordance with a soil analysis and will meet the requirements of Nutrient Management (590). Nitrogen fertilizer should <u>not</u> be applied before the stand is seeded or during the first growing season. During stand establishment, nitrogen fertilizer generally benefits annual grasses and weeds at the expense of the more slowly establishing perennial species.

Seeding

Seeding with a drill is recommended over broadcasting when available. The drill should provide depth control with bands or other suitable method such that seed placement depth does not exceed recommended depths expressed in this Technical Note for that species or seed mixture. Inspect, clean, repair and calibrate equipment prior to seeding to ensure proper rate, distribution, and depth of seeding.

Broadcast seeding will only be used on designated seedings or special situations. Broadcast seeding rates should be 1.5 to 2 times the normal drill seeding rates. When seed is broadcast planted, the field should be covered by a roll-type packer or by trampling with grazing animals following seeding to improve seed to soil contact. Seedbeds with large amounts of residue that would prevent seed from contacting mineral soil should be lightly dragged or raked prior to broadcast seeding.

Direct seeding over burned rangeland that is <u>not</u> infested with annual invasive grasses and weedy herbaceous species without mechanical seedbed disturbance is an acceptable practice.

Actual seeding rates of applied seeding mixture will be within 80 to 125 percent of rate specified during the planning process in the ID-CPA-025 Seeding/Planting Plan Specification to meet NRCS Idaho standards.

Row Spacing Rate Adjustments

Pounds per acre and seeds per linear foot for various row spacings can be calculated. Seeds per linear foot calculations can be determined using the following formula:

$$\frac{(\text{lb seed per acre} \times \text{ no. seeds per lb})}{43,560} \times \frac{\text{row spacing, inches}}{12 \text{ inches}} = \text{number of seeds/linear foot}$$

All seeding rates in narratives and appendix Tables 5-11 are for 12-inch row spacing.

For row spacing narrower or wider than 12 inches, calculate seeding rate using the following information in Table 3. For information on rate adjustments for atypical seeding configurations such as alternating forb and grass rows, see TN 68: Alternative Seeding Configurations.

Table 3. Seeding rate and seeds/row foot calculations					
Row spacing (inches)	PLS Lbs/ac	Seeds/Linear Foot			
(inclics)		Secusy Linear root			
6	Same as 12-inch rows	Multiply 12-inch seeds/foot by 0.50			
7	7 Same as 12-inch rows Multiply 12-inch seeds/foot by 0.58				
9	9 Same as 12-inch rows Multiply 12-inch seeds/foot by 0.75				
10	Same as 12-inch rows	Multiply 12-inch seeds/foot by 0.83			
12					
14	Divide lbs/acre at 12-inch rows spacing by 1.17	Same as 12-inch rows			
18	Divide lbs/acre at 12-inch rows spacing by 1.50	Same as 12-inch rows			
20	Divide lbs/acre at 12-inch rows spacing by 1.67	Same as 12-inch rows			
21	Divide lbs/acre at 12-inch rows spacing by 1.75	Same as 12-inch rows			
24	Divide lbs/acre at 12-inch rows spacing by 2.00	Same as 12-inch rows			
27	Divide lbs/acre at 12-inch rows spacing by 2.25	Same as 12-inch rows			
28	Divide lbs/acre at 12-inch rows spacing by 2.33	Same as 12-inch rows			
30	Divide lbs/acre at 12-inch rows spacing by 2.50	Same as 12-inch rows			
35	Divide lbs/acre at 12-inch rows spacing by 2.91	Same as 12-inch rows			
36	Divide lbs/acre at 12-inch rows spacing by 3.00	Same as 12-inch rows			
40	Divide lbs/acre at 12-inch rows spacing by 3.33	Same as 12-inch rows			
42	Divide lbs/acre at 12-inch rows spacing by 3.50	Same as 12-inch rows			
48	Divide lbs/acre at 12-inch rows spacing by 4.00	Same as 12-inch rows			

Seeding Dates

On light sandy to loamy soils, dormant fall planting is recommended for non-irrigated plantings. On heavy to medium textured soils that tend to form soils crusts over winter, early spring planting should be considered. On irrigated land, seed anytime during the growing season when temperatures are favorable for seed germination and seedling growth but avoid seeding during very hot periods from late June to mid-August. Sufficient irrigation water must be available and applied often enough to allow the soil surface to remain moist and favorable for seed germination, emergence, and establishment. Irrigated fall seedings will be expected to attain the 3 to 5 leaf stage prior to cessation of growth in the fall. This requires at least 30 to 45 days of growth from date of planting to first killing frost.

Table 4. Generally accepted planting dates for the Intermountain West andsurrounding MLRAs				
MLRA	(before)	(before)	(after)	
7	4/15	9/20	11/1	
8	4/15	9/15	11/1	
9	5/1	9/15	10/25	
10	5/10	9/10	10/25	
11	4/15	9/20	11/1	
12	5/1	9/20	11/1	
13	5/15	9/10	10/20	
23	5/15	9/10	10/20	
24	5/15	9/10	10/20	
25	5/1	9/10	10/20	
28A	5/1	9/20	11/1	
28B	5/1	9/20	11/1	
34B	5/1	9/20	11/1	
35	5/1	9/20	11/1	
36	5/1	9/20	11/1	
43A	5/15	9/1	10/20	
43B	5/15	9/1	10/20	
43C	5/15	9/1	10/20	
44A	5/15	9/1	11/1	
47	5/15	9/10	10/20	
48A	5/15	9/10	10/20	

* Complete spring plantings as early as possible.

** Fall seedings on irrigated land only.

*** Earlier dormant planting dates are acceptable if the measured soil temperature is below 45° F.

Seeding dates may vary from these guidelines based on local experience and conditions. Fall and very early spring seedings may expose legumes and forbs to potential killing frosts during the seedling stage. For shrub plantings, refer to Idaho Plant Materials Technical Note 41: Restoration of Plant Communities with Woody Plants.

Cover and Nurse Crops

On sloping land where relatively weed-free crop residues are present or will result from the existing or planned crop, consider minimizing seedbed operations to maintain crop residues on the surface to protect the new planting. Use of a nurse crop is not acceptable for range plantings; however, use of early seral natives is encouraged. See TN 79: Succession Management for Rangeland Seedings, for more information on this topic.

Seeding Protection

Temporary fencing may be required to protect new seeding from grazing animals. When plantings are irrigated for establishment, maintain adequate moisture at least in the upper 6 inches of soil during the first 4 weeks and then in the upper 12 inches until the end of the growing season. Noxious and invasive weeds should be controlled by mowing, clipping or herbicides. Seedlings should be allowed to attain at least 4 to 5 leaf stage before herbicides are applied.

Evaluation and Maintenance

Plantings should be inspected as soon as possible after plant emergence. See TN 12: Guidelines for Determining Stand Establishment on Pasture, Range and Conservation Seedings, for more information on this topic. If an obvious failure is recognized in early spring, there may be time to allow reseeding to capitalize on stored soil moisture. In the Intermountain West, reseeding should occur before May at lower elevations (valley bottoms) and no later than late May at higher mountain elevations. If adequate germination and emergence has occurred, summer survival should be evaluated that fall. If failure is noted at that time, reseeding without complete seedbed preparation may still be possible as long as the site has few weeds.

Post-establishment maintenance needs will vary among sites and objectives. Periodic inspection and evaluation of the site is necessary to determine needs as conditions change. Periodic management of vegetation growth may be necessary, as applicable, by mowing, approved chemicals, or other means to establish the desired cover. Replanting may also be required due to drought, insects or other events which prevented adequate stand establishment. This should be addressed within 2 to 3 years of planting. Recommendations may vary from complete re-establishment to overseeding or spot replanting. Thin stands may only need additional grazing deferment.

Other needed management can include repair of fences and gates, and control of pests (weeds, grasshoppers, rabbits, rodents, etc.) as needed. Any control specified shall be in accordance with Pest Management (595). Additionally, stands not disturbed over long periods may become decadent, low in vigor, and accumulate excess plant residues (litter) resulting in poor stand health. Periodic treatment (every 5 to 7 years) including light tillage, mowing, prescribed burning or grazing is recommended.



Figure 2. A density frame is used to measure plant density in a rangeland seeding.

Species Descriptions

The following provides general information for many species available for conservation plantings in the Intermountain West. Additional information can be found in the tables in the appendix and in NRCS Plant Guides located in the <u>PLANTS Database</u> and Plant Materials Technical Documents website. Full stand seeding rate indicates the rate used if the species were seeded alone. For seed mixtures, reduce the seeding rate to the percentage the species makes up in the mix.

GRASSES

Alkaligrass, Nuttall's

Nuttall's akaligrass is an early successional native bunchgrass common to moist sites and wet meadows in salt desert shrub communities receiving 12 to 16 inches annual precipitation. This species is adapted to disturbance and can be found on ditches and waterways and other disturbed sites. It can be used in wetland restoration to help transition to a rush/sedge community. It should be considered for wetland and riparian understory seed mixtures, especially when transplanting rushes and sedges is not feasible. Full stand seeding rate is 1 lb/ac.

Barley, Meadow

Meadow barley is a native perennial bunchgrass that inhabits wetlands and wet meadows. It is adapted to moist soils in areas receiving 10 to 20 inches annual precipitation but has fair drought tolerance. It is tolerant to moderately saline and alkaline conditions in a range of soil textures. Meadow barley has excellent seedling vigor and can be used for quick establishment and cover in occasionally saturated sites. It should be considered for wetland and riparian understory seed mixtures, especially when transplanting rushes and sedges is not feasible. Seed quality, especially the extent to which awns are removed, is highly variable among seed lots. Full stand seeding rate is 8 lb/ac for well-cleaned seed.

Bentgrass, Redtop

Redtop is a cool season, long-lived, sod forming grass native to Eurasia and North Africa. The *Agrostis* genus includes many species, usually perennial, often occurring on hydric soils. There are over 100 species worldwide of which approximately 20 are native to North America. Colonial bentgrass and creeping bentgrasses are important turf grasses. Redtop is fine textured, usually rhizomatous and commonly occurs in wetland and riparian areas and is used for erosion control, forage, turf and revegetation of sites with poor soils (acidic, heavy metals, mine spoils). Redtop requires a minimum of 18 inches annual precipitation. Many naturalized stands were probably introductions from Europe. Adapted variety is 'Streaker'. Recommended full stand seeding rate is 0.5 lb/ac.

Bluegrass, **Big**

Big bluegrass is a medium-lived native bunchgrass that establishes by seed. Big bluegrass is adapted for early spring grazing (sometimes as much as four weeks ahead of crested wheatgrass) but becomes unpalatable earlier in summer than most grasses. It has poor seedling vigor and requires as much as 4 to 8 years to reach full productivity. Because young plants are easily pulled up, grazing should be deferred until roots are well anchored. Recommended sites include sagebrush-grass sites at 2,000 to 6,000 feet elevation, sunny places on mountain brush and ponderosa pine ranges. It provides excellent nesting cover for upland birds. It is adapted to 9 to 20 inches annual precipitation. It will not tolerate early spring flooding, high water tables, or poor drainage. It tolerates weakly acidic to weakly saline conditions. It can also be used for ground cover and erosion control on cut or burned-over timberland. Use only in native seed mixtures due to its slow establishment. Planting depth is 0 to 1/4 inch. Adapted variety is 'Sherman'. Recommended pure full stand seeding rate is 2 lb/ac.

Bluegrass, Canada

Canada bluegrass is a long-lived, low growing introduced bluegrass with short rhizomes and tolerance to shade. This species is adapted to areas of low fertility and medium acid soils. Growth occurs in the early spring providing good ground cover but can be slow to establish. This attractive low maintenance plant provides excellent groundcover and erosion control on roadsides, ditch banks, barrow pits, dam sites, under trees and recreational areas. Once established, it is very persistent and performs better than Kentucky bluegrass on poorer soils and drier sites above 18 inches annual

Puccinellia nuttalliana

Hordeum brachyantherum

Agrostis gigantea

Poa secunda or P. ampla

Poa compressa or P. canadensis

11

precipitation. It is not well suited for grazing but can withstand heavy trampling. Adapted low maintenance turf varieties are 'Canon', Foothills Germplasm, 'Rubens' and 'Talon'. The recommended full stand seeding rate is 2 lb/ac.

Bluegrass, Canby

Canby bluegrass is a long-lived native, understory bunchgrass. This grass makes vigorous early spring growth for spring grazing. Where season-long moisture is available, it is commonly crowded out by other species. It thrives on early season moisture and sets seed and goes dormant in late spring. Plants go dormant easily to resist drought. Recommended sites include dry, shallow and rocky well-drained soils in the sagebrush, and ponderosa pine areas. It is adapted to 9 to 15 inch annual precipitation zones. Use only in native seed mixtures due to its slow establishment. Adapted variety is 'Canbar.' The recommended full stand seeding rate is 2 lb/ac.

Bluegrass, Kentucky

Kentucky bluegrass is a major lawn and turf grass, introduced from Europe, adapted to cool climates and moist growing conditions. This species has relatively low herbage production and should not be planted for pasture. It commonly outcompetes desired species on irrigated pasture and along riparian areas when poor grazing management has occurred because its low growing point makes it very resistant to overgrazing. It is an excellent erosion control species in appropriate areas and may be recommended for small acreages. Do not plant in riparian areas, wetlands, irrigated pasture, and native meadows. Kentucky bluegrass requires 18 inches annual precipitation or irrigation. Numerous adapted varieties have been developed in the northwest and are available. Recommended full seeding rate is 2 lb/ac.

Bluegrass, Mutton (Muttongrass)

Muttongrass is a perennial bunchgrass growing to 2.5 feet tall. It is an important understory component in juniper, pinon pine-juniper, ponderosa pine and sagebrush steppe plant communities. It is also occasionally found in aspen, Engelmann spruce and lodgepole pine plant communities. It is a drought tolerant species found most commonly on well drained clay loam to silt loam to sandy to gravelly soils and is rated as excellent forage for cattle and horses. It is adapted to areas receiving 10 to 22 inches annual precipitation. There are no releases currently available, but source identified seed is. Recommended full stand seeding rate is 2 lb/ac.

Bluegrass, Nevada

Nevada bluegrass is a medium to long lived native bunchgrass adapted for early to mid spring grazing, sometimes as much as 2 weeks ahead of crested wheatgrass but becomes less desirable early in summer. It has a similar maturity date to big bluegrass but is much later maturing than Sandberg bluegrass. It has poor seedling vigor and requires as much as 2 to 4 years to reach full productivity. Because young plants are easily pulled up, grazing should be deferred until roots are well anchored. Recommended sites include mountain foothill and mountain sites in sagebrush-grass sites at 2,000 to 8,000 feet elevation, sunny places on mountain brush and ponderosa pine ranges. It provides excellent nesting cover for upland birds. It is adapted to 10 to 20 inches annual precipitation. It will not tolerate early spring flooding, high water tables, or poor drainage. It tolerates weakly acidic to weakly saline conditions. It can also be used for ground cover and erosion control on cut or burned-over timberland. Use only in native seed mixtures due to its slow establishment. Adapted source is Opportunity Selected Germplasm. Recommended full stand seeding rate is 2 lb/ac.



Sandberg bluegrass. Photo by **Derek Tilley**

Bluegrass, Sandberg

Sandberg bluegrass is a small, low producing, very drought tolerant, native, perennial bunchgrass that grows in small tufts usually no larger than 6 to 8 inches in diameter. It is widely distributed throughout western rangelands where it is considered an important grass for soil stabilization and forage for wildlife. It is best adapted to medium to heavy textured soils. It is found from 1,000 feet in Washington to 12,000 feet in northern New Mexico. It is recommended in sites receiving 8 to 18 inches annual precipitation. It is tolerant of heavy trampling. Forage yields are very low, seed viability is generally poor, and forage quality declines rapidly in mid to late spring as it matures. It is one of the first grasses to green-up in the spring. Due to its low stature, Sandberg bluegrass can withstand heavy grazing pressure. On large areas of western semi-desert rangelands, overgrazing has depleted most of the desirable bunchgrasses except Sandberg bluegrass. It provides little to no forage in summer and fall unless fall rains occur. High Plains Selected Germplasm is a release from Bridger PMC.

Poa secunda or *P. canbyi*

Poa fendleriana

Poa pratensis

Poa secunda or P. nevadensis

Poa secunda or *P. sandbergii*

release originating from the Mountain Home, Idaho area is also available. Recommended full stand seeding rate is 2 lb/ac. It is best utilized in low rainfall area native mixes.

Bluejoint

Calamagrostis canadensis

Bluejoint is a native wetland or wet meadow rhizomatous grass occurring in a broad range of elevations from lowlands to alpine communities. It has good forage value for wildlife and livestock and can produce good hay. It should be considered for wetland and riparian understory seed mixtures, especially when transplanting rushes and sedges is not feasible. It is adapted to sites with wet soils in areas receiving 18 to 60 inches annual precipitation. 'Sourdough' is a cultivar developed in Alaska. Use of local ecotypes is recommended for our area. Recommended full stand seeding rate is 0.5 lb/ac.

Brome, Meadow

Bromus biebersteinii, B. erectus or B. riparius

Bromus marginatus or B. cartinatus

Meadow brome is a perennial long-lived, introduced, weakly rhizomatous grass reaching full productivity in 2 to 3 years. Seedling vigor is strong and palatability to livestock and wildlife is excellent. Use in pasture and hayland seedings under irrigation or non-irrigated areas where annual precipitation is above 14 inches. Applications of nitrogen during the growing season will significantly increase forage production and regrowth following clipping or grazing. Do not graze until forage has reached 8 to 12 inch height for best stand management. Meadow brome is moderately shade tolerant, winter hardy, recovers quickly after grazing, and is well adapted to sites that had supported mountain brush, aspen, conifer forest and subalpine sites in mountain valleys and plains. It is more productive and does not go dormant following harvest or under high summer temperatures as smooth brome does. It is an excellent choice in areas that are prone to early or late spring frost. It is productive and compatible in mixtures with legume species such as alfalfa, sainfoin, cicer milkvetch, and birdsfoot trefoil. Varieties include 'Cache', 'Fleet', "Montana PVP', 'MacBeth PVP', 'Paddock' and 'Regar'. Recommended full stand seeding rate is 10 lb/ac.

Brome, Mountain

Mountain brome is a short-lived vigorous native bunchgrass which reaches full productivity in 1 to 3 years. It establishes quickly, volunteers well on disturbed sites, is moderately palatable, and valuable for quick cover. Because it is short-lived, it is replaced by long-lived species over time. It is shade tolerant and must be allowed to go to seed every 3 to 4 years to reseed a site. It is susceptible to seed head smut. Recommended sites include mountain brush, aspen, conifer forest and subalpine areas in mountain valleys at medium to high altitudes and timber harvest or burns with 16 inches or more annual precipitation. Adapted varieties are 'Bromar', which is susceptible to seed head smut and Garnet Tested Class Germplasm, which is believed to be more smut resistant. The recommended full stand rate is 10 lb/ac. Limit mountain brome to <2 lb PLS per acre in native mixes. Higher rates effect establishment of slower developing native species.

Brome, Smooth

Smooth brome is a long-lived, introduced aggressive sod-forming grass. Smooth brome is very shade tolerant. Seedlings are often weak, but once established, plants spread vegetatively to provide full stands. Regrowth is slow when mowed and plants become dormant during hot dry summer periods. Smooth brome should not be planted directly adjacent to areas being restored to native plant communities. It is best adapted to moist well-drained soils in 14 inches or higher

annual rainfall zones. Cultivars have traditionally been divided into three adaptation types: northern, southern and intermediate. Only southern and intermediate types are recommended for the Intermountain West. It is tolerant of slightly saline and alkaline conditions. The southern type (Lincoln) is best for sites that had supported mountain brush and favorable sites in the southern sagebrush and pinyon-juniper zone. Recommended full stand seeding rate is 6 lb/ac.

Dropseed, Sand

Sporobolus cryptandrus

Sand dropseed is an early successional, warm season grass commonly found growing on sandy to gravelly to loamy soils in the Intermountain West. It most commonly grows at lower elevations and dry coarse soils in the 7 to 12 inches annual precipitation zones. Sand dropseed has a low grazing preference by livestock and wildlife and is best utilized as winter forage when more palatable species are not available. This plant is a prolific seed producer. It can be used



Sand dropseed. Photo by Derek Tilley

Bromus inermis erant. Seedlings in seed mixtures on dry areas with coarse textured soils. No varieties for the Intermountain West have been released. Recommended full stand seeding rate is 1 lb/ac.

Fescue, Hard

Festuca brevipila, F. trachyphylla or *F. ovina duriuscula* Hard fescue is a very fine-leaved, low growing introduced bunch grass with poor palatability to livestock. It is widely used for turf, highway plantings, landing strips, burned over forestland and reclamation areas where a long-lived, persistent, competitive ground cover is needed. It is adapted to areas with 14 inches or greater annual precipitation. Seedlings are slow to establish but persist through the development of abundant fibrous roots. The dense root system may encourage increased rodent populations. Early spring seedings are recommended. Only full stands or mixtures with sheep fescue are recommended. 'Durar' is the adapted variety. The recommended full stand seeding rate is 4 lb/ac.

Fescue, Idaho

Idaho fescue is a long-lived, native, perennial bunchgrass. It has fine leaves and stems, which grow primarily from the base. It is a palatable grass in spring, cures well on the stem and makes good fall forage. It commonly greens up in fall with rain. Idaho fescue occurs abundantly on north exposures in areas with 14 inches or more annual rainfall. It prefers medium textured soils but is also found on coarser textured soils with steep north slopes. 'Joseph' and 'Nezpurs' are adapted varieties but can be difficult to establish due to poor seedling vigor. Winchester Source Identified Germplasm is a selection originating from the Winchester grade between Lewiston and Grangeville, Idaho. Recommended full stand seeding rate is 4 lb/ac.

Fescue, Red (Creeping)

Red fescue is a long-lived, slow developing, low growing, weakly rhizomatous, very competitive, fine leaved grass. Native and introduced varieties from North America and Europe are available. Chewings and slender creeping fescue are subspecies of creeping red fescue. They perform best on acidic soils (pH 5.5-6.5) and overall production increases as acidity increases. They are most commonly used as turf grasses, erosion control and roadside stabilization. These grasses are not recommended for pasture or hayland production and are susceptible to disease and insects. Red fescue requires 18 inches annual precipitation. There are over 200 releases of red fescue. Recommended full stand seeding rate is 4 lb/ac.

Fescue, Sheep

Sheep fescue is a long-lived short stature introduced bunchgrass with short leaf blades. It is more drought tolerant than other fescues. Production is low, but groundcover and root production are excellent. It is used for turf, highway plantings, landing strips, burned over forestland and reclamation areas where a long-lived, persistent, competitive ground cover is needed. Not recommended for pasture or hay. Sheep fescue is best adapted to 12+ inch annual precipitation sites. It is a very good erosion control and understory species that competes well with weeds. Early spring seedings are recommended. Only full stands or mixtures with hard fescue are recommended. Adapted varieties are 'Covar' and 'Bighorn'. The recommended full stand seeding rate is 4 lb/ac.

Fescue, Tall

Tall fescue is a long-lived, deep rooted, high producing introduced cool-season bunchgrass suited for use under a wide range of soil and climatic conditions. It has lower palatability than most other pasture grasses and other species will be grazed out of a mixed stand. Tall fescue is suited to irrigation, subirrigation, or moderately wet conditions, as well as dryland areas where the effective annual precipitation is over 18 inches. This species is adapted to acidic to moist, saline to alkali areas in lowlands with pH from 4.7 to 9.5. It is not well adapted to sandy soils having prolonged droughty periods. It produces large quantities of forage with fertilization. It should only be recommended as a monoculture seeding or if used in a mixture, seeded in an alternate row planting because it tends to out-compete other species. Adaptable varieties include 'Alta', 'Fawn', 'Forager' and 'Tuscany II'. Turf types are becoming more prevalent on the market and many of these contain endophytes. 'Johnstone' is a hybrid of tall fescue and perennial ryegrass. It is more palatable than regular strains of tall fescue but retains its wide adaptation and resiliency. NOTE: Fungal endophyte problems can develop in livestock foraging on tall fescue. This problem can be greatly reduced or eliminated by seeding with endophyte-free seed (forage production may be lower with endophyte free plants). Endophyte-infected varieties also have allelopathic effects on some legumes. The recommended full stand seeding rate is 5 lb/ac.

Festuca idahoensis

Festuca ovina

Schedonorus phoenix or Festuca arundinacea

Festuca rubra

Alopecurus arundinaceus

Foxtail, Creeping

Creeping foxtail is a long-lived, cool-season, dense sod forming introduced grass that is adapted to wet, slightly saline, acidic and poorly drained sites with at least 18 inches annual precipitation. It has low seedling vigor, but once established spreads readily by rhizomes. It is palatable to all classes of livestock. Growth begins early in the spring. and leaves remain green until after hard frosts in the late fall. Creeping foxtail is very cold tolerant and can persist in areas where the frost-free period averages less than 30 days. It produces abundant, quality forage on wet sites (with proper fertility). It is usually superior to other wet area pasture grasses such as reed canarygrass and timothy. Creeping foxtail is similar in appearance to timothy, but seedheads are generally black and hairy. It can be invasive in wet areas. It is compatible with cicer milkvetch in a mixture. 'Garrison' and 'Retain' are well-adapted cultivars. The seed is very light and fluffy and difficult to plant without the use of cracked corn, rice hulls, or other carrier. The recommended full stand seeding rate is 3 lb/ac.



Creeping foxtail. Photo by **Derek Tilley**

Galletta, James'

Galleta is a perennial, warm season grass with strong rhizomes, but is commonly found growing in bunches. Galleta is commonly found between 3,500 and 7,500 feet elevation in 6 to 18 inch annual precipitation zones. It is adapted to a wide variety of soils but prefers neutral to moderately alkaline soils with low water holding capacity and coarse loamy texture. It is also adapted to fine textured soils, often found on clay soils where other grasses are rare. In the Colorado Plateau region of Utah, it thrives on well-drained, sandy or rocky soils. It is a desirable forage for livestock during active plant growth in late spring and early summer. 'Viva' was selected and released at the Los Lunas, New Mexico Plant Materials Center in 1979 in cooperation with the New Mexico and Colorado State University Experiment Stations. Recommended full stand seeding rate is 4 lb/ac.

Grama, Blue

Blue grama is a short statured warm season grass found throughout the Great Plains. Blue grama demonstrates good drought, fair salinity and moderate alkalinity tolerance. It grows well on soil types as varied as sandy to clayey in texture; however, its growth is not as vigorous on true sands or clays. Blue grama is not tolerant of frequent flooding or submergence. It is also intolerant of shade and acidic soils. It is variably tolerant of fire and can be damaged if burned during active growth, especially under drought conditions. Blue grama grows at elevations of 3,500 feet up to 7,000 feet in New Mexico and has been reported growing at 10,000 feet. Forage production is best where annual precipitation is 12 to 14 inches and occurs during the warmest part of summer. Released varieties include 'Lovington', 'Hachita', 'Alma' and Bad River. Recommended full stand seeding rate is 3 lb/ac.

Hairgrass. Tufted

Tufted hairgrass is a native, perennial, cool season bunchgrass found along streams, moist meadows, lakes and wetlands. Potential uses include streambank, shoreline, and wetland enhancement and reclamation stabilization in areas with 18 or more inches annual precipitation. It is also used for livestock forage. It is slow to establish, but long-lived with moderate production. Varieties include 'Nortran', 'Norcoast' and 'Peru Creek', (a released cultivar from Meeker PMC with adaptation in soils with a pH of 3.0 to 7.8). Corvallis PMC has released Willamette and Tillamook Selected Class releases, but they are not recommended for planting in the Intermountain region. Recommended full stand seeding rate is 1.5 lb/ac.

Junegrass, Prairie

Prairie junegrass is a long-lived, cool season, tufted, North American and European perennial grass, 0.5 to 2 feet in height. This species prefers deep to very deep silty to sandy soils. It is used in restoration seed mixtures and is also used for erosion control. It has good forage value for livestock and big game during the spring. It requires 14 to 20 inches annual precipitation. Wildland seed is available, but request "Source Identified" seed. The recommended full stand seeding rate is 1 lb/ac.

Needlegrass, Green

Nassella viridula or Stipa viridula Green needlegrass is a cool season, medium to fine-leaved bunchgrass native to the Great Plains and portions of the Intermountain West. It is adapted to a wide range of soils but prefers clayey soils in 14 to 24 inch annual precipitation areas. It is moderately palatable to livestock and wildlife. It has good drought tolerance. High seed dormancy is common and scarification and/or wet prechilling (fall dormant planting) is recommended to break dormancy and improve

Bouteloua gracilis

Deschampsia cespitosa

Pleuraphis jamesii

Koeleria macrantha or K. cristata

germination. It is used primarily as a part of native seed mixtures. 'Lodorm', 'Green Stipagrass' 'Fowler', 'AC Millard', and Cucharas Selected Germplasm are available releases. Recommended full stand seeding rate is 6 lb/ac.

Needlegrass, Letterman

Achnatherum lettermanii or Stipa lettermanii Letterman needlegrass is a cool season, perennial, native bunchgrass. It is best adapted to mountain foothills and valleys at 5,000 to 10,000 feet elevation. It prefers at least 16 inches annual precipitation. Adapted to a wide range of soils, but most often found on clayey to loamy soils. No releases are available. Native seed mixtures should specify "Source Identified" seed. The recommended full stand seeding rate is 6 lb/ac.

Needlegrass, Thurber's

Achnatherum thurberianum or Stipa thurberiana Thurber's needlegrass is a medium height, cool season, native bunchgrass. It is very drought tolerant and often found on well drained, rocky sites and southern exposures in the 8 to 16 inch annual precipitation zones. It has fine leaves and is fair to good forage in the early spring when most species are not productive and can green-up in fall with rainfall. It is currently under evaluation for release by the Forest Service. Native seed mixtures should specify "Source Identified" seed. Recommended full stand seeding rate is 6 lb/ac.

Needle and Thread

Needle and thread is a cool season, tufted, perennial, native bunchgrass, 1 to 3 feet tall. It is adapted to fine sandy loam to sandy soils in the 7 to 16 inch annual precipitation zone. This species is a fairly early vegetative component on sand dunes in the intermountain region. Used for grazing in spring and winter following disarticulation of seed. The long awn (3 to 5 inches) attached to the seed can cause injury to livestock. No cultivars are available. Native seed mixtures should specify "Source Identified" seed. Recommended full stand seeding rate is 6 lb/ac.

Orchardgrass

Dactylis glomerata Orchardgrass is a long-lived, introduced bunchgrass, adapted to well-drained soils. It produces long folded leaves arising mostly from the plant base and large quantities of forage under proper management. It is a shade tolerant plant that is highly palatable to livestock and wildlife, especially in the early part of the growing season. It is a widely preferred species for hay, pasture, or silage. For optimum forage quality and regrowth, harvest while still in the boot stage. It is less winter hardy than meadow or smooth brome or timothy and is more vulnerable to diseases than many pasture grasses. Not well adapted to areas that are cold and very dry in winter (minimal snow cover) and areas that commonly experience mid to late spring frost. Orchardgrass is compatible in alfalfa, sainfoin and clover mixes. It can be grown under irrigation or on dryland where the effective annual precipitation is 18 inches or more. It requires a good fertility program for high production. It is also used in erosion-control mixes primarily for its forage value. This species does best on soils with few limitations and good drainage. Avoid shallow and sandy soils. There are numerous varieties available. Orchardgrass varieties are divided into two main categories: early maturing and late maturing. Late maturing varieties are best suited in mixtures with alfalfa. Early maturing varieties tend to have larger forage yields. Early maturing varieties include 'Hallmark', 'Potomac' and 'Paiute'. Paiute is more drought tolerant (adapted to 16 inches annual precipitation) than the other varieties. Late-maturing variety is 'Latar' (very compatible with alfalfa). Recommended full stand seeding rate is 4 lb/ac.

Hesperostipa comata or Stipa comata

16



Indian ricegrass. Photo by Derek Tilley

Rvegrass, Perennial

Ricegrass, Indian

Achnatherum hymenoides

Indian ricegrass is a native perennial, very drought tolerant bunchgrass adapted to well-drained sandy to clay loam soils and dry desert ranges. Seed is very slow to germinate due to a thick seedcoat and embryo dormancy. To improve seed germination, the seed can be treated in sulfuric acid, mechanically scarified, or dormant fall planted (preferred) to allow for a cool moist stratification. Untreated seed requires a greater depth of planting than most species to promote seed germination. Recommended sites are sunny exposures in 6 inch or more annual precipitation zones with sandy or gravelly soils (10+ inch annual rainfall areas result in the most successful seedings). It grows on raw subsoil from lowlands into high mountains. Recommended planting depth is 1.5 inches in loamy soils to 3 inches on sandy to gravelly soils. It is very palatable, considered excellent winter forage, and seed production enhances forage value because of high protein and fat content in the seed. It is also considered an excellent plant for wildlife habitat seedings. Upland game birds and songbirds readily utilize the seed. Good grazing management is necessary for stands to persist. 'Nezpar' is a northern variety with improved germination characteristics. 'Paloma' and Star Lake Selected Class are best adapted to southern semidesert areas. White River Selected Class is intended for use in Utah, southern Idaho, eastern Oregon and southeastern Washington. 'Rimrock' and Ribstone Germplasm are northern varieties selected for better seed retention characteristics. Recommended full stand seeding rate is 8 lb/ac.

Lolium perenne

Perennial ryegrass is a relatively short-lived, introduced perennial bunchgrass adapted to a wide variety of soil conditions but thrives on dark, rich soils. Perennial ryegrass is best suited for irrigated sites in this region. To produce high yields, perennial ryegrass requires as much as 30 to 50 inches of irrigation and high fertility inputs (split applications recommended). It can be grazed within two months of planting if vegetation is 10 to 12 inches high and well established so livestock cannot pull plants out by the roots. It does best where winters are mild. Perennial ryegrass may retard the growth of other perennials if seeded too heavily in a mixture. It is generally not recommended in a mixture with other grasses because of strong grazing animal preference towards perennial ryegrass over other grasses. It has good recovery after grazing in the spring but tends to go dormant when summer temperatures exceed 80° F. Suited for most acidic to mildly basic (pH 5 to 8) areas as a turf, hay or pasture. Perennial ryegrass can be differentiated from annual ryegrass by lack of awns, whereas annual ryegrass has awns. Perennial ryegrass usually contains a fungal endophyte which is linked to the occurrence of ryegrass staggers (there have been reports of ryegrass staggers in Oregon and California). Perennial ryegrasses are divided into diploid and tetraploid varieties. Tetraploid varieties tend to be more upright and somewhat better forage producers. Diploid varieties tend to be more persistent under grazing. New Zealand varieties generally tend to grow earlier in the spring and later into the fall and New Holland varieties generally go dormant earlier in the fall. Due to the large number of varieties on the market, it is recommended that you consult a seed supplier in your area for up-to-date information on varieties and blends that are best suited for your area. Recommended full stand seeding rate is 4 lb/ac (15 lb/ac for irrigated forage).

Sacaton, Alkali

Sporobolus airoides

Alkali sacaton is a native (central Utah and Nevada and south), warm season; perennial grass that grows in large bunches, 1 to 3 feet tall. It sometimes forms a uniform cover and appears to be a sod type. It is slow to establish and grows in areas with saline-alkali, rocky, semiarid soils, commonly with a high water table present. It is adapted to as little as 10 inches annual precipitation. It is used mainly for erosion control, forage plantings and increased diversity in adapted areas. Cultivars released for southwestern states include Vegas Germplasm, 'Salado' and 'Saltalk'. 'Saltalk' is considered more winter hardy. Full stand seeding rate is 1 lb/ac.



Bottlebrush squirreltail. Photo by Derek Tilley

Squirreltail, Big

Elymus multisetus

Big squirreltail is a short-lived perennial, drought tolerant, cool season, native bunchgrass. It is short to medium sized (6 to 22 inches tall), tufted and has fair forage value in winter and spring and poor forage value in summer when seedheads are present. The bristly awns are objectionable to grazing animals and cause difficulties in seed handling, planting, and harvesting. This species is often an increaser on poor to fair condition rangelands. It is adapted to a wide variety of soils including saline soils in the 12 to 20 inch annual precipitation zones. Sand Hollow Selected Germplasm was released in 1996. It is considered to be adapted to the mountain foothills of the Snake River Plain of Idaho and adjacent regions of Oregon, Nevada and Utah. Full stand seeding rate is 7 lb/ac.

Squirreltail, Bottlebrush californicus

Elymus elymoides ssp. elymoides, E.e. ssp.

Bottlebrush squirreltail is an early successional, short-lived perennial, drought tolerant, cool season, native bunchgrass. It is short to medium sized (6 to 22 inches tall), tufted and has fair forage value in winter and spring and poor forage value in summer when seedheads are present. The bristly awns are objectionable to grazing animals and cause difficulties in seed handling, planting and harvesting. This species is often an increaser on poor to fair condition rangelands. It is adapted to a wide variety of soils including saline soils in the 8 to 18 inch annual precipitation zones. Toe Jam Creek Selected Germplasm (*E. elymoides* ssp.

californicus) is adapted to loam to sandy loam soils in the northern Great Basin and lower to middle Snake River Plains receiving 8 to 14 inches of annual precipitation. Fish Creek Selected Germplasm (*E. elymoides* ssp. *elymoides*) is best adapted to sandy loam to silt loam to clay loam soils receiving 10 inches or more annual precipitation in the middle to upper Snake River Plains. Other available releases include Rattlesnake Germplasm, Pueblo Germplasm, Wapiti Germplasm, Pleasant Valley Germplasm, Antelope Creek Germplasm, and Tusas Germplasm. Full stand seeding rate is 7 lb/ac.

Switchgrass

Switchgrass is a perennial, warm season, tall, weakly sod-forming grass native to the Midwest and the Great Plains. It grows on a wide range of soil textures and is tolerant of wet, acid soils and brackish marshes, requiring a minimum of 16 inches annual precipitation. It provides excellent wildlife cover, and seed is utilized as food by songbirds and game birds. It provides excellent late summer forage for livestock and is being used for biofuel applications in the Midwest and eastern U.S. There may be a small niche for this species in the corn producing areas of the Intermountain West under irrigation as a mid-summer forage. It will not exceed forage production of other irrigated forage varieties including orchardgrass and meadow brome. The best-performing winter hardy cultivars tested in Idaho, Nevada and Utah are 'Blackwell' and 'Cave-In-Rock'. Other releases include 'Dakotah', 'Forestburg' and 'Sunburst'. Full stand seeding rate is 4 lb/ac.

Threeawn, **Purple**

Purple threeawn is an early successional, native perennial bunchgrass. It is not considered highly palatable but is grazed in early spring by livestock. The long awns can cause injuries as the flowers mature. This species has been established in low precipitation sites in the Intermountain Region on disturbed roadways and mined sites. Wide variation in the processing of the awns can make this species difficult to seed. Full stand seeding rate of well-processed seed is 4 lb/ac.

Timothy

Timothy is an introduced, short-lived, bunchgrass adapted to cool, humid areas. It performs well with moderate to high forage yields on wet fertile pasturelands; it establishes cover quickly, volunteers readily on preferred sites, is late maturing, and is very palatable early in the growing season (jointing stage) and only moderately palatable later in the growing season (post seed head development). It should be grazed before the jointing stage and hayed before seed heads have emerged from boot. Timothy hay is a premium feed for horses and is compatible in legume mixes. Severe damage can result from early grazing during moist conditions. Regrowth is very slow following grazing or haying. It is adapted to high elevations and areas where effective annual precipitation is 18 inches or irrigated. Recommended sites include cool, moist meadows, ponderosa pine zone and above. It can also be used for ground cover and erosion control on cut or

Aristida purpurea

Panicum virgatum

Phleum pratensis

burned-over timberland. There are many proprietary varieties grown under contract for seed companies. Recommended full stand seeding rate is 3 lb/ac.

Wheatgrass, Beardless

Pseudoroegneria spicata inermis

Pseudoroegneria spicata

Beardless wheatgrass is a long-lived, drought tolerant, erect native bunchgrass. It differs from bluebunch wheatgrass in the absence of awns. It begins growth in early spring and readily greens up in fall following fall rains. It is very palatable; quality persists longer into growing season and forage yields are equal to crested wheatgrass. Recommended sites include the 12 to 18 inch annual precipitation areas in mountain foothills after timber harvest or wildfire. It is best adapted to winter-wet and summer-dry climates. It has poor seedling vigor. Adapted variety is 'Whitmar'. The recommended full stand seeding rate is 8 lb/ac.



Wheatgrass, Bluebunch

Bluebunch wheatgrass is a long-lived, drought-tolerant, native bunchgrass common to the Intermountain region, Great Plains, and Northern Rocky Mountains. It begins growth early in spring and again with the onset of fall rains. It is highly palatable and recovers rapidly after grazing but has low resistance to repeated or heavy grazing. It is not recommended as a hay crop. Several years are required for stand to obtain full productivity due to poor seedling vigor. Allow seedings to reach maturity (seedhead development) before grazing. Recommended sites include foothills and valleys with 10 to 20 inches annual precipitation, sagebrush, ponderosa pine, mountain brush and juniper-pinyon ranges. Low plant vigor results in poor stands on sites above 6500 ft. elevation. Adapted varieties are Anatone Selected Class germplasm for use above 10 inches precipitation and 'Goldar' and 'P7' for use above 12 inches precipitation. Snake River wheatgrass is morphologically similar and occupies a similar ecological niche and is often used as a substitute for bluebunch wheatgrass. Recommended full stand seeding rate is 8 lb/ac.

Bluebunch wheatgrass. Photo by **Derek Tillev**

Wheatgrass, Crested (Fairway type-AGCR)

Agropyron cristatum Fairway type crested wheatgrass is a very long-lived, drought-tolerant, vigorous introduced bunchgrass. Similar to standard crested wheatgrass but shorter, earlier maturing, with finer stems and leaves. Establishes on similar sites (10 to 18 inches annual precipitation) as standard and grows more effectively than standard at higher elevations. This species does not survive as well as standard crested wheatgrass under severe drought conditions. 'Ephraim' is weakly rhizomatous in higher rainfall areas. 'Roadcrest' is significantly more rhizomatous than Ephraim and is recommended for roadsides and low maintenance turf applications. 'Douglas' is characterized as having larger seed, broader leaves and stays green longer into the early summer than other types mentioned above but requires 14 or more inches annual precipitation for long-term survival. It also establishes easily but produces less forage. Because it stays green longer than other types, it is a preferred forage selection. Other cultivars available but less adapted include 'Parkway' and 'Ruff'. Recommended full stand seeding rate is 5 lb/ac.

Wheatgrass, Crested (Standard type-AGDE2)

Standard type crested wheatgrass is a very long-lived, drought tolerant, introduced bunchgrass adapted to a wide range of sites and annual precipitation zones as low as 9 inches (more drought tolerant than Fairway types). Growth begins early in the spring and again with fall moisture. Palatability is excellent in the spring and late fall, less during summer dormancy and after seed formation. It has very vigorous seedlings. Adapted to foothills with 9 to 16 inches precipitation, sagebrush, ponderosa pine, mountain brush, and juniper-pinyon ranges. Expect low vigor and poor stands above 6,500 feet elevation. Adapted varieties are 'Nordan' and 'Summit'. Recommend full stand seeding rate is 5 lb/ac.

Wheatgrass, Crested (hybrid cross between Fairway and Standard types) Agropyron cristatum x A. desertorum This is a hybrid cross between standard type and induced tetraploid fairway type crested wheatgrass. Seedlings are extremely vigorous during germination and early establishment. It survives under greater competition than other crested wheatgrasses. Yields more forage (15 to 20%) in younger stands; is an outstanding seed producer, but more stemmy. It occupies same sites as standard and fairway crested wheatgrass and is especially useful in drier sagebrush-cheatgrass sites, surviving in areas with 9 to 16 inches annual precipitation. It does not persist as well as standard type crested

Agropyron desertorum

wheatgrass or Siberian wheatgrass in very droughty sites. Cultivars include 'CD-II' 'Hycrest II', 'Hycrest' and ForageCrest. Recommended full stand seeding rate is 5 lb/ac.

Wheatgrass, Intermediate

Intermediate wheatgrass is a mildly rhizomatous sod-forming, late maturing, long-lived, introduced grass, suited for use as hay and pasture, alone or with alfalfa or other legumes on medium to fine textured soils. It is very useful as fall-winter forage. It begins growth early in the spring and remains green and palatable into the summer, producing large amounts of quality forage. It does not mature seed at high elevations but spreads vegetatively. It is recommended for the sagebrush to high mountain zones (up to 9,000 feet) and deep, upland soils with 12 to18 inches or more annual rainfall. This species is excellent for situations where only one to three irrigation applications are possible, because it readily responds to irrigation with increased forage production but can also withstand extended drought periods when irrigation water is not available. It is useful on disturbed sites for soil stabilization and erosion control because of its heavy root production. It is not shade tolerant but is moderately tolerant of saline soil conditions. Adapted varieties are 'Rush,' selected for excellent seedling vigor, drought tolerance, and forage yield; 'Reliant,' selected for disease resistance and forage production, forage yield, and rust resistance; 'Manifest' for forage and seed yield; and 'Tegmar', a low growing cultivar noted for erosion control, sod-formation and seedling vigor. Recommended full stand seeding rate is 10 lb/ac.

Wheatgrass, Pubescent

Pubescent wheatgrass is a long-lived, late maturing, introduced sod-forming grass adapted to low-fertility sites and coarse to medium textured soils. It is very similar to intermediate wheatgrass (except it has pubescence on leaves and seed heads) and is slightly more drought-resistant, alkali tolerant, and somewhat less palatable. It is better adapted for pasture than for hay. Its ability to remain green during the summer, when soil moisture is limited, is a significant characteristic. Adapted to foothills with 11 to 18 inches annual precipitation, this species is excellent for situations where only one to three irrigation applications are possible because it readily responds to irrigation with increased forage production but can also withstand extended drought periods when irrigation water is not available. It is useful on disturbed sites for soil stabilization and erosion control. It is not shade tolerant but is moderately tolerant of saline soil conditions. Suggested varieties are 'Luna' (most commonly used), 'Manska' and 'Greenleaf'. Recommend full stand seeding rate is 10 lb/ac.

Wheatgrass, RS Hybrid

RS Hybrid wheatgrass is a hybrid cross between quackgrass and bluebunch wheatgrass. RS Hybrid wheatgrass is a mildly rhizomatous grass suited for use under a wide range of soil conditions and specifically saline conditions. It begins growth early in the spring, retaining succulence and palatability for livestock later in the summer than many grasses. Some problems exist with seedling vigor and germination which may reduce initial stands; however, once established it becomes a very vigorous, high producing, high forage quality species capable of withstanding repeated grazing with good recovery. In saline areas, RS Hybrid wheatgrass is not as productive as tall wheatgrass or tall fescue, but forage quality is significantly better. RS Hybrid wheatgrass is noted for tolerance to moderate to high levels of salinity and responds to irrigation, sub-irrigation or moderately wet conditions, and dryland areas where effective annual precipitation is 13 inches or more. It is adapted to foothills, intermediate sagebrush and juniper sites, and higher mountain areas up to 8,000 feet elevation, and on saline dry or wet bottomland and pastures. The cultivars 'NewHy' and 'AC Saltlander' (salinity tolerance equal to tall wheatgrass) are available. Recommended full stand seeding rate is 8 lb/ac.

Wheatgrass, Siberian

Siberian wheatgrass is a long-lived, introduced, drought tolerant, cool season bunchgrass similar to crested wheatgrass. Siberian wheatgrass has finer leaves and retains its greenness and palatability later into the summer than crested wheatgrass. It yields less than most crested wheatgrass cultivars. It occupies sites where standard crested wheatgrass will grow but is more drought tolerant (8 to 16 inches annual precipitation). It is well adapted to light, sandy, droughty soils and can withstand extended periods of drought better than crested wheatgrasses. Adapted varieties include 'Vavilov', 'Vavilov II' (improved seedling vigor), and 'Stabilizer'. Recommended full stand seeding rate is 6 lb/ac.

Wheatgrass, Slender

Slender wheatgrass is a short-lived (3 to 5 years) native bunchgrass with good seedling vigor and moderate palatability. It is valuable in erosion-control seed mixes because of its rapid development, moderate salt tolerance, and compatibility with other species. It is well adapted as a cover crop to improve soil tilth and to increase organic matter in saline sites. It tolerates a wide range of conditions and adapts well to high altitude ranges and more favorable sites on mountain brush areas receiving 10 inches or more annual precipitation. It is excellent in aspen and tall mountain brush areas and is shade

Thinopyrum intermedium, Elytrigia intermedia

Thinopyrum intermedium, Elytrigia intermedia

Elymus hoffmanii or Pseudoroegneria spicata x Elytrigia repens grass and bluebunch wheatgrass RS Hybrid wheatgrass is a mildly

Agropyron fragile

Elymus trachycaulus

tolerant. Adapted releases include Copperhead Selected Class Germplasm, 'First Strike', 'Pryor' and 'San Luis'. Recommended full stand seeding rate is 6 lb/ac. Limit slender wheatgrass to 1 to 2 lb/ac in native mixtures as higher rates can limit the establishment of slower developing native species in a seed mixture.

Wheatgrass, Snake River

Snake River wheatgrass is a native bunchgrass of the lower canyons of the Snake River and its tributaries in Washington, eastern Oregon, and western to northern Idaho but is widely used as a surrogate for bluebunch wheatgrass because of its drought tolerance (10 to 16 inches annual precipitation). It is similar in appearance to bluebunch wheatgrass but differs morphologically in having narrower glumes, a more imbricate spike, and glabrate basal leaf sheaths. It is adapted to most bluebunch wheatgrass sites. Two varieties are available; 'Discovery' and 'Secar' are early maturing bunchgrasses with good seedling vigor. They establish well in native seed mixtures. Recommended full stand seeding rate is 8 lb/ac.

Wheatgrass, Streambank

Streambank wheatgrass is a native, long-lived, very drought tolerant, creeping sod-former adapted to fine to medium textured well-drained soils. Streambank wheatgrass has excellent seeding vigor and is particularly well adapted for erosion control where effective annual precipitation is 8 or more inches. It has little value as forage and is primarily used for stabilization of roadsides, airport runways, ditchbanks, and lakeshores. It has also been used as a drought tolerant turfgrass, but care must be taken to not overirrigate or the stand will be lost. The only variety is 'Sodar'. Recommended full stand seeding rate is 6 lb/ac. Seeding rate for critical area applications should be approximately 24 lb/ac.

Wheatgrass, Tall

Tall wheatgrass is a long-lived, tall-statured, coarse, vigorous, very late maturing, winter hardy introduced bunchgrass. Once established (seedlings are slow to establish) tall wheatgrass is one of the most tolerant grasses of salt, alkali and high water table conditions. It starts growth early in the spring, reaching maturity in late summer. It matures later than other wheatgrass species. Palatability is fair early in the growing season, but mature plants become very unpalatable and must be managed for forage use at earlier stages of growth. It does not endure continuous close grazing. Old coarse growth often makes current growth unavailable. Late standing material becomes good winter forage for livestock when used with supplemental protein sources. This grass has a very wide range of soil and climate adaptation (recommended for 14 inch or higher annual rainfall zones or sites with high water tables) and is useful for erosion control on critical areas. It provides nesting and food for upland game birds and is also used for wind barriers to control soil erosion and drifting snow. It is adapted to salty areas such as greasewood and saltgrass sites where the water table is from a few inches to several feet below ground surface. It is also adapted to sagebrush, mountain brush, and juniper sites where its drought tolerance is evidenced. Adapted varieties are 'Alkar' (northern areas), and 'Jose' (southern areas). Recommended full stand seeding rate is 10 lb/ac on good soils. Increase seeding rate to 15 lb/ac on saline soils.

Wheatgrass, Thickspike

Thickspike wheatgrass is a long-lived, native sod-forming grass widely distributed in the northern part of the Intermountain Region. Drought tolerance, early spring growth, fair palatability, but low forage production characterizes this species. It is more drought tolerant than western wheatgrass and is well suited for wind erosion control on medium to coarse-textured soils. It is best utilized as forage until early fall. It can tolerate moderate grazing and considerable trampling. It is adapted to disturbed range sites and dry areas subject to erosion, roadsides, and waterways in the 8 to 18 inch annual precipitation zones as a component of a native seed mix. Improved varieties include 'Bannock', and 'Critana'. Bannock is noted for its rapid establishment, moderate sod formation and greater forage production. Critana is more drought tolerant, exhibits good seedling vigor and readily establishes on critical areas. Recommended full stand seeding rate is 6 lb/ac.

Wheatgrass, Western

Western wheatgrass is a long-lived, late maturing, widely distributed, winter hardy, strongly rhizomatous, native grass with coarse blue-green leaves. Western wheatgrass begins spring growth later than most wheatgrasses and is typified by poor germination and low seedling vigor. When used as pasture it is considered to be an excellent source of spring and early summer forage with protein content of 16 to 18 percent. However, forage quality rapidly declines as plants mature. It provides winter grazing if protein supplements are provided. Protein content of western wheatgrass is usually 4 to 5 percent higher than other wheatgrasses once cured. Plantings usually result in scattered stands that spread in 3 to 4 years to site dominance. Western wheatgrass is the most aggressive native sod grass. Once established, it becomes very persistent and provides excellent soil binding erosion control characteristics. It is a productive native hay in above normal precipitation years or with supplemental irrigation. It is particularly productive in clayey swales and silty waterways and

Thinopyrum ponticum

Elymus lanceolatus ssp. *lanceolatus*

Elymus lanceolatus ssp. *lanceolatus*

Pascopyrum smithii

21

has moderate to high salt tolerance. It is adapted to lowlands prone to early season flooding with precipitation at or above 12 inches (14+ inches for areas that receive 50 percent or greater winter precipitation) to 20+ inches of annual rainfall. Adapted varieties include 'Recovery' (northern variety), 'Rosana' (northern variety), 'Rodan' (northern variety), and 'Arriba' (southern variety). Other releases include 'Barton' (southern variety), and 'Flintlock' (southern variety). Recommended full stand seeding rate is 8 lb/ac. Because of its strong spreading characteristic, it should be limited to no more than 50 percent in a seed mixture.

Wildrye, Altai

Leymus angustus A winter hardy, drought resistant, long-lived, cool season introduced bunchgrass, sometimes with short rhizomes. It is known to root and use moisture to depths of 15 feet. Basal leaves are somewhat coarse, but very palatable during the late summer and early fall (protein levels of 8 percent are common in standing winter-feed). It is typically not harvested as hay because of the difficulty in harvesting. It is adapted to moderately deep to deep loams or clay loams with 14 inches or greater annual precipitation. It is almost as productive on saline soils as tall wheatgrass. Seedlings develop slowly, and good seedbed preparation and weed control are essential. 'Eejay', 'Pearl', 'Mustang' and 'Prairieland' are released varieties. Recommended full stand seeding rate is 12 lb/ac.

Wildrye, Basin

Basin wildrye is a slightly spreading, robust, large native bunchgrass that is tall, coarse, long-lived, and highly palatable early in spring, becoming low in palatability as it matures. It is useful as wind protection for calving pasture and wildlife forage and cover. Poor seedling vigor usually results in sparse stands but once established, it is one of the highest forage producing species. Do not graze new seedings until seedheads are evident or at the end of the second growing season. Mature plants are unpalatable and need to be managed for use at earlier periods with grazing management scheduled to maintain a 10 to 12 inch stubble height to avoid removing the growing point of this species. Great care must be taken to avoid close grazing or clipping which may result in plant loss in a single season. The old coarse growth is readily utilized during winter grazing when protein supplements are provided. It is best adapted to moderately saline or sodic lowlands,

flood plains, and in areas with high water holding capacity and is especially suited to deep, fine textured clayey to loamy soils that receive 8 to 18 inches annual precipitation. Plantings have been established in rainfall areas as low as 5 inches; however, basin wildrye plantings are not recommended in areas with less than 8 inches annual precipitation. Basin wildrye is particularly well suited for juniper areas, and it performs well throughout the mountain brush zone and in aspen openings as well as for erosion control and wildlife habitat plantings. Cultivars are 'Magnar' (blue-green upright leaves), 'Trailhead' (green overhanging leaves) selected for excellent drought tolerance and 'Continental' a hybrid cross between Magnar and Trailhead. Washoe Selected Class germplasm was selected for high tolerance to acidic conditions and should be useful in mine reclamation situations. Recommended full stand seeding rate is 8 lb/ac. Basin wildrye is highly recommended for native species mixtures.

Wildrye, Blue

Blue wildrye is a fast developing, early successional, short-lived, cool season bunchgrass native to North America. This species is common to open forests, thickets and other areas that are semi-shaded in the 16 inch and above annual precipitation areas. This species is noted for its high seed production and rapid stand establishment. Two Intermountain West adapted varieties have been released by the Pullman PMC. They include Union Flat Germplasm adapted to the Palouse region of northern Idaho and eastern Washington and White Pass Germplasm adapted to the eastern slopes of the Cascade Mountains. Northwest coastal releases 'Arlington' and 'Elkton' are not recommended for use in the Intermountain West. Recommended full stand seeding rate is 8 lb/ac. It should not make up more than 50 percent of a native seed mixture because of its short life span.

Wildrye, Canada

Canada wildrye is a short-lived cool season bunchgrass native to North America in the 15 inch and greater annual rainfall areas. Its seedheads commonly droop; spikelets are tipped with one inch curling awns giving it a bristly appearance and its auricles are large and clasping. It grows primarily on sites that are moist with sandy soil in western prairies and foothill

22

Basin wildrye. Photo by Derek Tilley

Elymus canadensis

Elymus glaucus

Leymus cinereus



to mountainous areas. It tolerates very cold temperatures and can grow late into fall and early winter. It establishes quickly; peak production occurs in the second and third growing seasons, and then production and stand decline thereafter. It is commonly used for reclamation where quick establishment is desirable for erosion control. It is not strongly competitive, thus allows slower establishing species to establish and dominate over time. It is considered very palatable to cattle and horses in early growth stages. It is a prolific seed producer, 'Mandan' was released from Bismarck, North Dakota PMC. Recommended full stand seeding rate is 10 lb/ac. It should not make up more than 50 percent of a native seed mixture because of its short life span.

Wildrye, Mammoth

Mammoth wildrye is a coarse textured, slightly saline tolerant, drought tolerant, introduced creeping rhizomatous grass. It is palatable to livestock early in the growing season and can provide good cover and may be useful as wind protection for calving pastures and wildlife cover. It is long lived on well-drained inland sand dunes, highway right-of-ways, juniper sites, and dredge spoils where it will stop soil movement and provide permanent cover. It requires at least 7 inches annual precipitation. It is available as seed but can also be established vegetatively with sprigs. It is typically transplanted onto sand dunes for stabilization. Because of its showy inflorescence, it has been used as an ornamental and seed heads have been used in floral arrangements. 'Volga' is the only released cultivar. It was selected for superior performance in stabilizing inland sand dunes and critical areas on coarse textured soils. The recommended full stand seeding rate is 15 lb/ac.

Wildrye, Manystem (Beardless)

Leymus multicaulis formerly Leymus triticoides Manystem wildrye (formerly beardless wildrye) is a long-lived, sod-forming introduced grass. It is adapted to poorly drained, wet or wet saline alkaline soils or dryland areas that receive at least 14 inches annual precipitation. Selected primarily for stabilization and cover on wet to wet-saline soils, this plant is one of the most salt tolerant species available. It is of secondary importance as a forage species due to its coarseness in later growth stages but is considered productive when fertilized and used for hay or winter grazing. On sites that are saturated or under standing water in the spring or early summer, sprigging of vegetative rhizomes during drier conditions in fall may be accomplished. Due to poor seedling vigor and high seed dormancy, establishment is difficult and dormant fall planting is recommended. 'Shoshone' was originally released as a beardless wildrye but has been determined to be manystem wildrye. Recommended full stand seeding rate is 6 lb/ac.

Wildrye, Russian

Russian wildrye is a long-lived, introduced, very drought tolerant bunchgrass. It grows rapidly in the spring and produces abundant basal leaves that remain green and palatable through summer and fall as long as soil moisture is available. It endures close grazing better than most grasses. It cures well on the stump (better than most cool season grasses) and makes excellent late fall and winter feed. It also is used in green strips or vegetative fuel breaks because it stays greener longer into the growing season than most other grasses and tends to exclude competition from other plants in established stands. Russian wildrye is not suited for hay production due to the predominance of drooping basal leaves, which makes it difficult to harvest. Once established, it competes very effectively against undesirable plants, and it withstands drought as effectively and is more palatable than crested wheatgrass. However, most varieties have been erratic in establishment, demonstrate poor seedling vigor, and provide poor soil protection. A firm, clean seedbed and shallow seeding depth is extremely important to establish Russian wildrye. Plant this species in areas receiving at least 8 inches annual precipitation. It is adapted to sagebrush, mountain brush, juniper-pinyon, and moderately saline sites. It is useful on soils too alkaline for crested wheatgrass and too dry for tall wheatgrass. Planting depth is 0 to 1/4inch; it is very sensitive to deeper placement. Wide row spacing of >18 inches is recommended and results in the highest potential forage production. On steep slopes it should be planted on the contour. Canadian releases include 'Swift', which was selected for improved seedling emergence, 'Cabree', selected for reduced seed shattering, 'Mayak' selected for high forage and seed yields and 'Tetracan' for improved seedling vigor and emergence from deeper seeding depth, U.S. releases include 'Bozoisky-Select' and 'Bozoisky II' which were selected for increased seedling vigor and forage production and 'Mankota', selected for improved forage yields. In plantings in the Intermountain West, Bozoisky-Select, Bozoisky II and Mankota should be the varieties of choice and they should be planted in 18 inch or wider rows and in alternate rows when planted with other species. The recommended full stand seeding rate is 6 lb/ac.

Leymus racemosus

Psathyrostachys juncea

WETLAND GRASS-LIKE PLANTS

Descriptions for additional species recommended for wetland and riparian zones can be found in Idaho Plant Materials TN 38: Description, Propagation and Establishment of Wetland-Riparian Grass and Grass-Like Species for the Intermountain West.

Bulrush, Alkali

Alkali bulrush is a short-lived, pioneering, perennial, rhizomatous native wetland plant found at mid to low elevation in marshes, transient wetlands, pond margins and backwater areas. It frequently forms large dense stands on alkaline and saline sites. It is found on most soils from sands to clays with pH as high as 9.0. It survives periods of flooding to depths of 3 feet. Due to poor seedling vigor, direct seeding usually results in marginal stands. It is used primarily for erosion control, constructed wetlands, wildlife cover, and increased plant diversity. It reduces wind and wave erosion on exposed soils. Livestock and wildlife rarely utilize alkali bulrush as a forage species. Wildland seed collection and plug propagation for transplanting is recommended. Nursery-grown container plants may be available.

Bulrush, Hardstem

Schoenoplectus acutus

Schoenoplectus maritimus

Hardstem bulrush is a tall, stout, long-lived, perennial, rhizomatous native wetland plant commonly found in monotype stands at mid to low elevation in marshes and along lake and reservoir shorelines. It inhabits areas of standing water ranging from 3 to 8 feet deep. Stands are reduced when it is exposed to extended periods of deep water. It tolerates alkaline, saline and brackish soils. Plants may spread up to 1 foot per growing season. It also tolerates periods of drought and will resprout after fire. Due to poor seedling vigor, direct seeding usually results in marginal stands. Uses include erosion control, constructed wetlands, and increased biodiversity in wetland communities. Livestock will utilize hardstem bulrush under heavy winter snow conditions as forage. Stands are valued for waterfowl feed and nesting. Wildland seed collection and plug propagation for transplanting is recommended. Nursery-grown container plants may be available.



Cattail. Photo by Derek Tilley

Cattail

Typha spp.

Common cattail is tall, stout, long-lived, perennial, rhizomatous native wetland plant commonly found in large monotype stands in marshes, along shorelines, and drainage areas. It is adapted to silty clay to sand to gravelly soils with season-long saturated soils and standing or slow-moving water 8 to12 inches deep. It will not tolerate heavy clay soils. It will tolerate long periods of flooding (to 3 feet deep), long periods of drought, saline soils, and it resprouts following burning. It can be very invasive. Uses include erosion control, cover and food source for waterfowl and muskrats, and increased biodiversity in wetland communities. Due to poor seedling vigor, direct seeding usually results in marginal stands. Fluctuate water levels for establishment. Wildland seed collection and plug propagation for transplanting is recommended. Nursery-grown container plants may be available.

Rush, Baltic

Juncus arcticus ssp. littoralis or J. balticus

Baltic rush is a short statured, long-lived, perennial, rhizomatous, native wetland plant commonly found at mid to low elevations, but occasionally in higher mountain locations in wet depressions, swales, moist meadows, sloughs, and near spring sources. It prefers sites that experience spring flooding followed by a

dropping water table and extended periods of drought. It is adapted to clay to silt to coarse substrate and peat soils. Uses include food and cover for waterfowl, songbirds and small mammals and increased biodiversity in wetland communities. Livestock do not utilize Baltic rush. Due to poor seedling vigor, direct seeding usually results in marginal stands. Fluctuate water levels for establishment. Wildland seed collection and plug propagation for transplanting is recommended. Nursery-grown container plants may be available.

Sedge, Beaked

Carex rostrata

Beaked sedge is a medium sized, long-lived, perennial, rhizomatous, native wetland plant found at mid to high elevations in saturated to standing water conditions to 2.5 feet deep. It is adapted to moderately acidic to moderately alkaline soils. Uses include food and cover for waterfowl and songbirds and increased biodiversity in wetland communities. Livestock and wildlife utilize beaked sedge as forage in early spring. Due to poor seedling vigor, direct seeding usually results in marginal stands. Fluctuate water levels for establishment Wildland seed collection and plug propagation for transplanting is recommended. Nursery-grown container plants may be available.

Sedge, Nebraska

Nebraska sedge is a medium sized, long-lived, perennial, rhizomatous, native wetland plant found at mid to low elevations in moist meadows, marshes, swamps, ditches, seeps, near low gradient streams and shorelines where it persists under water for up to 3 months. It commonly forms dense stands and is often the dominant species in these communities. It is adapted to moderately acidic to moderate-highly alkaline soils. Uses include erosion control, constructed wetlands, food and cover for waterfowl and songbirds, and increased biodiversity in wetland communities. Livestock and wildlife utilize Nebraska sedge as forage in early spring and late summer through fall. Due to poor seedling vigor, direct seeding usually results in marginal stands. Fluctuate water levels for establishment. Wildland seed collection and plug propagation for transplanting is recommended. Nursery-grown container plants may be available.

Sedge, Water

Carex aquatilis

Carex nebrascensis

Water sedge is a medium sized, long-lived, perennial, moderately rhizomatous, native wetland plant found at mid to high elevations in saturated to shallow standing water conditions. It is adapted to moist loam to silt to sandy gravelly soils. Uses include food and cover for waterfowl and songbirds and increased biodiversity in



Nebraska sedge. Photo by Derek Tilley

Eleocharis palustris

wetland communities. Due to poor seedling vigor, direct seeding usually results in marginal stands. Fluctuate water levels for establishment. Wildland seed collection and plug propagation for transplanting is recommended. Nursery-grown container plants may be available.



Creeping spikerush. Photo by Derek Tilley

Spikerush, Creeping

Creeping spikerush is a medium to tall, long-lived, perennial, strongly rhizomatous wetland plant found at mid to low elevations in wet meadows, irrigation ditches, springs, seepage areas, fresh marshes, rivers and lakeshores. It is a pioneering species that establishes quickly in soils that are flooded to 3 feet deep in spring and saturated in fall. It is best adapted to fine textured soils of neutral pH but will tolerate moderately alkaline conditions. It is used for erosion control, constructed wetlands, wildlife cover and soil stabilization. Livestock and wildlife will graze this species. Due to poor seedling vigor, direct seeding usually results in marginal stands. Wildland seed collection and plug propagation for transplanting is recommended. Nursery-grown container plants may be available.

Threesquare, Common Common threesquare is a medium sized, long-lived, perennial, rhizomatous wetland plant found at mid to low elevations in backwater areas of streams, ponds, reservoirs, and lake fringes. It is adapted to fine silty clay to sandy loam soils that experience 2 to 4 inches of standing water. It will tolerate alkaline and saline soil conditions. Uses include erosion control, constructed wetlands, food and cover for waterfowl and songbirds and increased biodiversity in wetland communities. Due

to poor seedling vigor, direct seeding usually results in marginal stands. Fluctuate water levels for establishment. Wildland seed collection and plug propagation for transplanting is recommended. Nursery-grown container plants may be available.

FORBS AND LEGUMES

Agoseris, bigflower

Bigflower agoseris is a short-lived perennial forb resembling the common dandelion. Leaves are all basal and flowering heads reach a height of 6 to 18 inches. It is easily established from seed in a variety of soil types. This species likes areas with open sun in sagebrush communities receiving 12 to 20 inches precipitation annually. Full stand seeding rate is 4 lb/ac.

Alfalfa and yellow blossom alfalfa

A very productive, palatable perennial introduced legume with numerous varieties that have specific characteristics for given purposes. Suited for use as hay, pasture, or pollinator plantings under irrigation or on dryland where the effective annual precipitation is 12 inches or more. Compatible with most dryland and irrigated forage grasses. It does not persist with moderate to heavy grazing on rangeland unless rest periods occur. Creeping alfalfa types are more tolerant to grazing than crown type alfalfas. Seedings should occur in mid spring to avoid risk to a killing frost. Seed requires inoculation with nitrogen-fixing bacteria before planting. Bloat can be a problem when grazing alfalfa. Planting a 75 percent grass 25 percent alfalfa mixture will greatly reduce the risk of bloat. 'Ladak', 'Trevois,' 'Rambler', 'Ranger', 'Spreador', and 'Nomad' are commonly used for low precipitation sites including juniper, sagebrush and mountain brush areas. Irrigated varieties are less drought tolerant than dryland varieties.

Falcata alfalfa (yellow blossom alfalfa) should also be considered for low precipitation sites. The recommended Falcata releases are 'Don', Yellowhead and SD201. The irrigated varieties differ in that they respond better to supplemental water. A major difference in varieties is the fall dormancy rating. Fall dormancy is correlated with winter hardiness (this information is available from several sources to help you in making a selection). Full stand seeding rate for pasture and range plantings is 5 lb/ac. Full stand seeding rate for hayland production is commonly 10 to 20 lb/ac. Recommended 25% mixed stand rate at 1 lb/ac for grazing situations to help reduce bloat problems.

Aster, Gray (Blue)

Gray aster is a native perennial forb that commonly occurs in all vegetative types from the upper sagebrush-grass to the subalpine with 16 to 30 inches annual precipitation. This forb is generally found on exposed, disturbed sites. It is one of the first forbs to green up in the spring, making it highly sought out by livestock and big game. It is considered a good pollinator plant and blooms from late spring into fall. The strong rhizomatous root system enables this species to be very useful in stabilization of disturbed and erosive areas and in withstanding considerable grazing and trampling. Fall seeding is preferred. Full stand seeding rate is 3 lb/ac.

Aster, Western

Western aster is a rhizomatous perennial forb common to sagebrush, rabbitbrush and pinyon juniper communities with a minimum of 14 inches annual precipitation. It is frequently found in wetter sites at low elevations including riparian areas in cottonwood and willow communities and in ornamental hanging gardens. At higher elevations it is found in mountain brush, aspen and spruce-fir communities. Western aster is a valuable species for attracting native pollinators including native bees and butterflies. Full stand seeding rate is 1 lb/ac.

Balsamroot, Arrowleaf

A long-lived broadleaf native perennial with a deep woody taproot that can be found growing on well-drained silty, loamy to granitic soils in sagebrush-grass, mountain brush, ponderosa pine, and on open sunny slopes in the aspen and coniferous forests. This forb is drought-resistant (14+ inch annual precipitation zones), has good winter-hardiness, is tolerant of semi-shade, and strongly tolerant of grazing and trampling. Livestock and big game make extensive use of this forb, especially during the spring. Arrowleaf balsamroot blooms from May-June with large yellow flowers that attract bees and butterflies. It is very difficult to attain good stands of this species because of its extremely slow establishment characteristics which can take up to 8 years. Fall seeding is recommended. Seed can be drilled or broadcast but should not be covered more than 1/4 inch deep. Full stand seeding rate is 18 lb/ac.

Balsamroot, Carev's

This native forb has a slow growth rate, an upright growth habit and grows to a height of 1 to 2 feet. It has low to moderate water requirements at 8 to 20 inches or greater annual precipitation. It does best in full sun. It has numerous fragrant, yellow flowers that bloom in April-May attracting bees. Full stand seeding rate is 18 lb/ac.

Symphyotrichum ascendens

Balsamorhiza sagittata

Balsamorhiza carevana

Agoseris grandiflora

Medicago sativa and M. sativa ssp. falcata

Eurybia glauca or Aster glaucodes

Balsamorhiza macrophylla

Cutleaf balsamroot is a native perennial forb found in the Rocky Mountain subalpine and upper montane grasslands and on montane sagebrush steppe. It is most abundant on well-drained soils ranging from clay to gravely in texture. It is found from 4,500 to 7,000 feet elevation in areas receiving 14 to 40 inches annual precipitation. Large yellow flowers attract bees and butterflies. Full stand seeding rate is 18 lb/ac.

Balsamroot, Hooker's

Hooker's balsamroot is similar in appearance to cutleaf balsamroot but has shorter leaves. Hooker's balsamroot occurs in sagebrush, pinyon-juniper and mountain brush communities receiving 9 to20 inches annual precipitation. Full stand seeding rate is 18 lb/ac.

> This native annual species inhabits western foothills, plains, roadsides and disturbed areas. It has low to moderate water requirements at 8 to 12 inches annual precipitation. It does best in full sun. It grows from 24 to 36 inches with numerous fragrant, yellow flowers that bloom in May-June, attracting bees and butterflies. Full stand seeding rate is 11 lb/ac.

Beeplant, Rocky Mountain

Cleome serrulata Rocky Mountain beeplant is a native, early successional, annual forb that inhabits western foothills, plains, roadsides and disturbed areas. It has low to moderate water requirements at 13 inches or greater annual precipitation. It does best in full sun. It grows from 12 to 72 inches tall with numerous fragrant, pink to purple flowers that bloom in summer to fall, attracting bees and butterflies. Full stand seeding rate is 17 lb/ac.

Bergamot, Wild (Bee Balm)

Rocky Mountain beeplant. Photo by

Wild bergamot is a native perennial forb in the mint family with fragrant leaves and flowers adapted to areas receiving 20 to 60 inches annual precipitation. Bees, butterflies, and hummingbirds visit the lavender colored flowers for nectar. Full stand seeding rate is 2 lb/ac.

Biscuitroot, Barestem

Mary Wolf

Barestem biscuitroot is a native perennial forb in the carrot family that is adapted to dry open shrublands at middle elevations with 14 to 20 inches annual precipitation. It forms umbels of yellow flowers that attract butterflies and other insects. Full stand seeding rate is 27 lb/ac.

Biscuitroot, **Bigseed**

Bigseed biscuitroot is a native deep taprooted perennial forb in the carrot family adapted to sites receiving 8 to 16 inches annual precipitation. It is known to attract butterflies, moths and other insects. Full stand seeding rate is 11 lb/ac.

Biscuitroot, Fernleaf

Fernleaf biscuitroot is an important pollinator plant attracting bees, flies, beetles and butterflies and is considered an important insect host species for sage-grouse. The species forms deep taproots and displays umbels of yellow flowers. It grows in areas receiving 14 to 30 inches annual precipitation. Full stand seeding rate is 24 lb/ac.

Biscuitroot, Gray's

Gray's biscuitroot is a deep taprooted, native, perennial forb adapted to sites receiving 8 to 16 inches annual precipitation. It is considered an important insect host plant for sage-grouse. Full stand seeding rate is 24 lb/ac.

Biscuitroot. Nineleaf

Nineleaf biscuitroot is a native, relatively long-lived forb. It is considered an important pollinator species that flowers from May-July. The yellow-green colored flowers attract bees, flies, beetles and butterflies. It is adapted to sites receiving 12 to 20 inches annual precipitation. It is an important insect host species important to sage-grouse. Full stand seeding rate is 24 lb/ac.

Balsamroot, Cutleaf

Beeflower, Yellow

Lomatium macrocarpum

Monarda fistulosa

Lomatium nudicaule

Lomatium dissectum

Lomatium gravi

Lomatium triternatum

Balsamorhiza hookeri

Cleome lutea

Blackeved Susan

Black-eyed Susan is a biennial forb about 3 feet tall with yellow ray flowers and dark brown spherical centers. This plant offers protection and food to several song and game birds. It is an excellent pollinator species for bees and butterflies. It requires 16 or more inches annual precipitation. Full stand seeding rate is 1 lb/ac.

Blanketflower Gaillardia aristata Blanketflower is a perennial native forb from 12 to 18 inches tall with solitary, large daisy-like, yellow and sometimes reddish flowers. It is drought tolerant and adapted to areas receiving at least 16 inches annual precipitation. It prefers moderately deep to deep, coarse to medium loamy soils and partial to full sun. It is an excellent pollinator plant and blooms from late June-September. Full stand seeding rate is 5 lb/ac.

Blazingstar, Dotted

Dotted blazingstar is a long-lived native forb that grows from 8 to 48 inches tall bearing spikes of purplish flowers. It requires at least 18 inches annual precipitation. It is considered good pollinator plant and attracts bees and butterflies. Full stand seeding rate is 8 lb/ac.

Blazingstar, Prairie

Prairie blazingstar is a long-lived forb native to the Midwestern U.S. It grows from 8to 48 inches tall and requires 16 to 30 inches annual precipitation. Flowering stems are single or in clusters from a woody base. It is considered a good pollinator plant and attracts bees and butterflies. Full stand seeding rate is 9 lb/ac.

Blazingstar, Smoothstem

Smoothstem blazingstar is a native biennial or short-lived perennial with a deep taproot and a single, branched stem. Smoothstem blazingstar is a source of nectar and pollen for native bees, butterflies, and moths. Adapted to areas with medium to coarse grained soils in areas receiving 7 to 15 inches annual precipitation. Full stand seeding rate is 4 lb/ac.

Small burnet is a perennial semi-evergreen introduced forb, growing to 2 feet tall. It has moderate forage production and is non-leguminous, deep-rooted, and has good palatability. Growth is most vigorous during the spring and fall if rainfall occurs. It is best adapted to well-drained soils in the sagebrush-grass and juniper areas with a minimum of 15 inches annual precipitation. It can be grown on low fertility, droughty soils as well as moderately wet acid soils. It establishes with ease but will not persist in most instances with less than 14 inches annual precipitation or in shaded, poorly drained, high water table areas. Small burnet is very palatable to livestock, wildlife and upland game, and songbirds utilize its seed. It is a good pollinator plant that blooms from mid spring into mid-summer and is considered a good nectar producer. 'Delar' is an improved forage yielding variety. Recommended full stand seeding rate is 26 lb/ac.

Cardinalflower

Burnet, Small

Lobelia cardinalis Cardinalflower is a native perennial forb with bright red, tubular flowers. It is a very attractive nectar source for hummingbirds and is adapted to sites with 28 or more inches annual precipitation. Full stand seeding rate is 0.2 lb/ac.

Cinquefoil

Potentilla spp. Cinquefoil species are rapidly establishing, upright, native forbs growing from 1 to 3.5 feet in height. They do best in high rainfall areas with 18 inches or more annual precipitation or under moist to saturated soil conditions. They are considered a good pollinator plant. The white to yellow flowers attract bees and butterflies from June-July. There are a multitude of species of cinquefoil. Seed is known to be available for tall cinquefoil (P. arguta) and bigflower cinquefoil (P. fissa). Recommended full stand seeding rate is 0.5-2 lb/ac.


Clover, Alsike

Alsike clover is a short-lived (3 to 5 years) perennial legume that produces abundant palatable foliage on fertile soils. It is a good pollinator plant that blooms in spring. It produces best when used in mixtures (limit to 25 percent in forage

Sanguisorba minor

Trifolium hybridum

Small burnet. Photo by Derek Tilley



Liatris punctata

Rudbeckia hirta

Liatris pycnostachya

Mentzelia laevicaulis

mixtures to prevent bloat) with grasses suited for hay or pasture under irrigation or on dryland where the effective annual precipitation is 18 inches or more. It is adapted for use on flooded to poorly drained, acid soils, especially in cool areas. It is not well adapted to sands, droughty conditions and is not shade tolerant. Makes good wet-bottomland hay and is very tolerant of cold temperatures, frost heaving and moderately saline-alkaline conditions with high water tables. Bloat is a potential problem. Adapted varieties are 'Aurora' and 'Dawn'. Full stand seeding rate 3 lb/ac. Recommended 25% mixed stand seeding rate is 0.75 lb/ac for grazing situations.

Clover, Red

Red clover is a short-lived (2 to 3 years) biennial/perennial, introduced legume suited primarily for hay and silage under irrigation or on dryland where the effective annual precipitation is 25 inches or more. It is a good pollinator plant especially for bumblebees and blooms in spring. Red clover requires well-drained soil and is tolerant of shaded conditions, but not tolerant of flooding, saline conditions or waterlogged soils. Produces best with soil pH of 6.0 or higher. It is compatible with cool season grasses in pasture mixtures and will reseed itself and spread under favorable conditions. The bloat hazard with red clover is nearly the same as alfalfa. Because it is short lived, second year production is usually greater than the first or third year. Adapted varieties are 'Pennscott', 'Chesapeake', 'Kenland', and 'Dollard'. Full stand seeding rate is 6 lb/ac. Recommended 25% mixed stand (to prevent bloat) seeding rate is 1.5 lb/ac for grazing situations.

Clover, Strawberry

Strawberry clover is a spreading, pasture-type, perennial legume suited for use under irrigation or semi-wet to wet saline and alkaline soils. It is not adapted to dryland conditions. It is a good pollinator plant and blooms in spring. It is less productive than white clover where the latter can be grown. Strawberry clover is more salt tolerant than any of the clovers normally used in the Intermountain West. Bloat hazard is medium. 'Salina' is tolerant to winter flooding, making it a suitable legume for use adjacent to overflowing waterways. Common strawberry clover is reported to be self-fertile but the variety Salina is reported to be self-sterile and needs cross pollination. Full stand seeding rate is 4 lb/ac. Recommended 25% mixed stand (to prevent bloat) seeding rate is 1 lb/ac for grazing situations.

Clover, White

White clover is a long-lived, stoloniferous low-growing perennial legume suited primarily for pasture but can also be used for hay and silage. Can be grown under irrigation or on dryland where the effective annual precipitation is 18 inches or more. It is best adapted to clay and silt soils in moist areas. It requires medium to high fertility and adequate moisture for optimum production. Dry soils limit establishment and persistence. White clover is not especially winter hardy, particularly where snow cover is lacking. It is a good pollinator plant, especially for honeybees, and blooms in spring. It may present a bloat hazard when it represents a high percentage of the pasture. It is a good erosion control plant on streambanks and roadsides, though it may not persist. White clover thrives best in a cool, moist; winter snow covered mountain and intermountain climate in soils with ample lime, phosphate, and potash. White clover is best adapted to clay and silt soils in humid and irrigated areas. It grows successfully on sandy soils with a high water table or irrigated soils when adequately fertilized. It seldom roots deeper than 2 feet which makes it adapted to shallow soils, when adequate precipitation or irrigation is available. 'Ladino' is a large type; 'New York' is the most drought resistant type. Full stand seeding rate is 4 lb/ac. Recommended 25% mixed stand (to prevent bloat) seeding rate is 1 lb/ac for grazing situations.

Columbine

Columbines are perennial forbs from 10 to 30 inches tall with nodding, blue, red, yellow, purple, pink or white flowers depending on species. They are drought tolerant and adapted to 16+ inches annual precipitation. They prefer moderately deep to deep coarse to medium loamy soils and partial to full sun. Columbines are excellent pollinator plants and bloom from spring through midsummer. Cultivated hybrid varieties are available but should not be used for pollinator plantings. Columbines are difficult to establish by direct seeding under field conditions. Full stand seeding rate is 3 lb/ac.

Coneflower, **Prairie**

Prairie coneflower is a native forb requiring slight shade to full sun and 16 inches or more annual precipitation. The flowers can be yellow-orange to dark orange brown and are very attractive to native bees. Prairie coneflower blooms in June-August. It is well adapted to prairie grasslands habitats. It prefers medium to fine textured soils. Full stand seeding rate is 3 lb/ac.

Trifolium repens

Trifolium fragiferum

Aquilegia spp.

Ratbida columnifera

Trifolium pratense

Coneflower, Purple

Purple coneflower is a drought tolerant (14+ inch annual precipitation) forb native to the Midwest requiring slight shade to full sun. It is well adapted to prairie grasslands to moist forest habitats. It prefers medium textured soils. The large, single-borne, purple flowers are found on long stems from 6 to 24 inches tall and bloom in summer-early fall. Full stand seeding rate is 9 lb/ac.

Crownbeard, Golden

Verbesina encelioides Golden crownbeard is a native annual forb 16 to 30 inches tall with yellow composite flowers. Crownbeard is adapted to sites receiving 10 to 20 inches annual precipitation. Full stand seeding rate is 3 lb/ac.

Crownvetch

Coronilla varia Crownvetch is a long-lived, introduced perennial legume with strong rhizomes and deep taproot system. This legume does well in sites that supported mountain big sagebrush, mountain brush, and aspen communities with over 15 inchesannual precipitation. It prefers soils slightly acidic to basic and does especially well in calcareous derived soils. It does not do well in poorly drained soils. This semi-evergreen forb is preferred by all classes of livestock and wildlife. There is little to no bloat hazard in grazing crownvetch. It is considered a good pollinator plant, attracting bees to its white-pink flowers in May-June. The strong spreading fleshy rhizomes enable this species to be an excellent soil stabilizer. Crownvetch does well seeded as a component of a mixture but often becomes weedy. Seedling vigor is poor. Seed inoculation is required to fix nitrogen. Three improved varieties are available: 'Emerald', 'Penngift', and 'Chemung'. 'Emerald' is the smallest in stature and produces less foliage; however, it is the most aggressive root spreader. Full stand seeding rate is 8 lb/ac. Recommended 25% mixed stand seeding rate is 2 lb/ac for grazing situations.

Dustymaiden, Douglas'

Douglas' dustymaiden is a native biennial-perennial forb with a medium upright growth rate, 6 to 18 inches tall with flowering stems to 25 inches tall. The composite flowers are white to pinkish. This is an excellent pollinator species that attracts bees in June to July. It is adapted to medium to coarse soils with a pH of 4.2-8.0. It is found in a variety of plant communities including shadscale, sagebrush, pinyon-juniper, mountain brush and pine-fir forests receiving 9 to 30 inches or more annual precipitation. Full stand seeding rate is 3 lb/ac.

Evening Primrose, Common

Common evening primrose is a short-lived biennial forb that bears large yellow flowers at dusk attracting moths. Plants are 40 to 80 inches tall. The species is adapted to well-drained soils in full sun in areas receiving 18 to 30 inches annual precipitation. Full stand seeding rate is 2 lb/ac.

Evening Primrose

Evening primrose is a low-growing, native, caespitose (occurring in clumps or tufts), short lived, rhizomatous, perennial forb with large white and pinkflowers. The flowers open and are visited by moths in the evening hours. This species is drought tolerant and adapted to areas receiving 7 to 20 inches annual precipitation. It is commonly found on steep dry slopes and sandy soils. Full stand seeding rate is 2 lb/ac.

Fiddleneck

Amsinckia spp. Fiddlenecks are native annual forbs with small yellow or orange flowers arranged in a coil. The species are often considered weedy but may have application as an early successional species for disturbed site reclamation, and it has value as a food source for native bees. Fiddlenecks are adapted to areas receiving 10 to 20 inches annual precipitation. The plants are toxic to livestock. Species native to our region include A. tessellata and A. menziesii. Full stand seeding rate is 9 lb/ac.

Fireweed

Chamerion angustifolium or Epilobium angustifolium Fireweed is a native perennial, rhizomatous forb with a rapid upright growth rate, 2 to 4 feet tall in areas receiving 18+ inches annual precipitation. It is an excellent pollinator plant with pink to purple flowers that are attractive to bees in June-September. Fireweed is commonly seen after fire or other disturbance and can be used as an early successional colonizer. Full stand seeding rate is 0.5 lb/ac.

Flax, Blue

Blue flax is an introduced, short-lived perennial, semi-evergreen, blue-flowered forb that prefers well-drained soils ranging from moderately basic to weakly acidic. It prefers growing in the open but does have some shade tolerance. It

Chaenactis douglasii

Oenothera biennis

Oenothera caespitosa

Linum perenne

Echinacea purpurea

Conservation Plant Species for the Intermountain West

is intolerant of poor drainage, flooding and high water tables. This species grows well in 10 to 20 inch annual precipitation areas including all three big sagebrush types, juniper and mountain brush communities. It has been successfully seeded in the salt desert shrub community. Blue flax does well seeded in mixtures with other species. This semi-evergreen forb is eaten readily by big game especially during spring and winter and upland game and songbirds relish seeds. It is a fair pollinator species blooming in spring into early summer. Although plants are short-lived, seed production will maintain the species in a plant community. This species does well when seeded on disturbed sites. 'Appar'

> was released for its superior forage and seed production and palatability to livestock and wildlife. Full stand seeding rate is 4 lb/ac.

that prefers well-drained soils. It prefers growing in the open but does have some shade tolerance. It is intolerant of poor drainage, flooding and high water tables. This species grows well in 10 to 20 inch annual precipitation areas including all three big sagebrush types, juniper and mountain brush communities. It has been successfully seeded in the salt desert shrub community. Lewis flax does well in seed mixtures with other species. It can be surface seeded on a disturbed seedbed and should not be seeded deeper than 1/8 inch. This semi-evergreen forb is eaten readily by big game especially during spring and winter and upland game and songbirds relish seeds. It is a good pollinator species and blooms in spring into early summer. This species does well when seeded on disturbed sites but is not as competitive as blue flax. Maple Grove Selected Class germplasm is a native

Flax, Lewis

is 4 lb/ac.

Linum lewisii Lewis flax is a native, short-lived perennial, semi-evergreen, blue flowered forb



Lewis flax. Photo by Derek Tilley

release by the Forest Service and NRCS Aberdeen PMC. Full stand seeding rate

Fleabane, Aspen

Aspen fleabane is an upright native forb with slow growth rate that grows 24 to 36 inches tall. It is adapted to mountain forb communities and requires a minimum of 18 inches annual precipitation. It is considered a good pollinator plant for bees and butterflies. Flowering occurs from June-July. Full stand seeding rate is 1 lb/ac.

Fleabane, Engelmann's

Englemann's fleabane is an upright native forb growing 9 to 12 inches tall. It is considered a good pollinator plant for bees and butterflies in areas with 8 to 20 inches annual precipitation. Flowering occurs from June-July. Full stand seeding rate is 2 lb/ac.

Fleabane, Shaggy

Shaggy fleabane is a low growing native forb growing 4 to 12 inches tall. It is considered a good pollinator plant for bees and butterflies. This species is adapted to sagebrush and other semi-arid sites with 6 to 17 inches annual precipitation. Flowering occurs from June-July. Full stand seeding rate is 1 lb/ac.

Geranium, Sticky

Sticky geranium is a native perennial forb that grows 12 to 36 inches in height. It has sticky glandular hairs that densely cover the stems and leaves. The 5-petaled purple to pinkish-white flowers occur in clusters near the top of the plant. It flowers from May-June. This species is common in shaded mountain shrub communities. It requires 16 inches or more annual precipitation and prefers medium textured soils. Full stand seeding rate is 20 lb/ac.

Gilia. Scarlet

Scarlet gilia is an erect native forb growing 12 to 36 inches tall. It can be found in a variety of plant communities from sagebrush to spruce-aspen sites in areas receiving 13 to 40 inches annual precipitation. The tubular red flowers are visited by hummingbirds and moths. Full stand seeding rate is 3 lb/ac.

Globernallow

Gooseberryleaf, Munro's and Scarlet globemallow are drought tolerant perennial native forbs that occur throughout juniper, sagebrush-rabbitbrush, shadscale, salt desert shrub and blackbrush plant communities. Greatest area of occurrence is between 6 and 14 inches annual precipitation. Livestock and big game make fair to good use of these species. Globemallows green up early in the spring and following summer and fall rainstorms. They are good pollinator

Erigeron speciosus

Erigeron engelmanii

Erigeron pumilus

Geranium viscosissimum

Ipomopsis aggregata

Sphaeralcea spp.

plants and bloom in mid April-June. These species have limited success when seeded on disturbed sites. Dormant fall seeding is recommended. A hard waxy seed coat often prevents germination and various seed scarification treatments have been evaluated with variable results in germination rates. Full stand seeding rate is 2 lb/ac.

Goldenaster, Hairy False

Hairy false goldenaster is a short lived low growing perennial forb with yellow composite flowers. It occurrs in areas receiving 10 to 26 inches annual precipitation. Full stand seeding rate is 3 lb/ac.

Goldenbanner

Goldenbanner is a perennial native legume which can be used in pollinator plantings at middle to high elevations and 20 to 30 inches annual precipitation. The yellow flowers are attractive to bees and bumblebees. This species is toxic to livestock and should be strictly limited to ungrazed pollinator plantings. Full stand seeding rate is 36 lb/ac.

Goldeneye, Showy

Showy goldeneye is a perennial native forb with attractive yellow flowers. It is adapted to medium to coarse soils in areas receiving 16 to 25 inches annual precipitation. This species is easily established in irrigated pollinator plantings. Full stand seeding rate is 2 lb/ac.

Goldenrod

Goldenrod species are rapid developing, upright, rhizomatous, native forbs that grow from 0.5 to 3 feet tall. They are considered fair to good wildlife forage and an excellent pollinator plant. Hay for livestock that has goldenrod mixed in can be toxic to livestock. Goldenrod should be strictly limited to ungrazed pollinator plantings. Goldenrod requires a minimum of 16 inches annual precipitation. The yellow flowers attract bees and butterflies in the fall from August-October. Full stand seeding rate is 1 lb/ac.

Groundsel, Multilobed

Multilobed groundsel is a short-lived perennial or biennial forb that occupies disturbed sites in juniper communities receiving 12 to 16 inches annual precipitation. Yellow flowers attract bees and butterflies in late spring. Full stand seeding rate is 2 lb/ac.

Gumweed, Curlycup

Curlycup gumweed is a native, biennial, early successional forb well-adapted to disturbed conditions in semi-arid rangelands receiving 10 to 20 inches annual precipitation. The late-blooming yellow composite flowers are visited by numerous bees and butterflies. It is an important species for sage-grouse during brood rearing because of the insects the plant attracts. Full stand seeding rate is 4 lb/ac.

Hawksbeard, Largeflower

Largeflower hawksbeard is a long-lived perennial taprooted forb. The leaves provide forage for sage-grouse and the flowers attract a variety of native bees. Largeflower hawksbeard is adapted to areas receiving 12 to 18 inches mean annual precipitation. Full stand seeding rate is 10 lb/ac.

Hawksbeard, Limestone, Slender, Tapertip

Crepis intermedia, C atribara, C. acuminata Hawksbeard species including limestone, tapertip and slender are native forbs with a slow growth rate and upright habit that grow from 10 to 30 inches tall in areas receiving 8 to 20 inches annual precipitation. They are considered excellent wildlife forage and good pollinator plants with yellow flowers. They attract bees and butterflies in May-June. Full stand seeding rate is 3 lb/ac.

Hyssop, Mountain Giant

Mountain giant hyssop is native to southern Colorado in areas receiving 12 to 24 inches annual precipitation. This species offers pale lavender flowers and may be suitable for use in pollinator plantings in the eastern portion of our area. Plants reach 12 to 30 inches in height. Full stand seeding rate is 1 lb/ac.

Hyssop, Nettleleaf Giant

Nettleleaf giant hyssop is a long-lived perennial forb growing 30 to 36 inches in height. It has pale lavender-colored flowers which attract bees and bumblebees. This species is adapted to a wide range of soils in areas receiving 18 to 36 inches annual precipitation. Full stand seeding rate is 1 lb/ac.

Heterotheca villosa

Thermopsis montana

Solidago spp.

Packera multilobata or Senecio multilobatus

Grindelia squarrosa

Crepis occidentalis

Agastache pallidiflora

Agastache urticifolia

Heliomeris multiflora or Viguera multiflora

Iris. Blue-flag Blue-flag iris is a short-lived rhizomatous forb common to moist sites with a minimum of 24 inches annual precipitation

seeding rate is 54 lb/ac.

Astragalus filipes

Astragalus cicer

Iris missouriensis

Lupine Lupinus spp. Lupines are native perennial legumes that commonly have blue to purplish flowers, but yellow flowered species also exist. Lupines require a minimum of 10 inches annual precipitation. The flowers are visited by bees and bumblebees. The plants are grazed by deer but are toxic to cattle and sheep. Plantings should be strictly limited to ungrazed pollinator habitat. full stand seeding rate is approximately 50 to 70 lb/ac.

or in areas with run-in moisture. It is a valuable pollinator plant attracting a variety of bees, butterflies and hummingbirds. Fresh iris roots and rhizomes maybe toxic and should not be planted in pastures used for grazing or hay. Full stand

Milkvetch. Basalt

Basalt milkvetch is an erect native legume with a moderate growth rate, 1 to 3 feet tall. Unlike some milkvetch species, basalt milkvetch is not toxic to livestock. It is considered excellent wildlife forage and a good pollinator plant with white to cream colored flowers. It attracts bees and butterflies in May-July and is adapted to areas receiving 8 to 2 inches annual precipitation. USDA-ARS released NBR-1 in 2008 from multiple accessions throughout the Great Basin. Full stand seeding rate is 9 lb/ac.

Milkvetch, Canada

Astragalus canadensis Canada milkvetch is a prostate to upright native legume with a moderate growth rate that grows from 1 to 2.5 feet tall and requires a minimum of 20 inches annual precipitation. It is an excellent pollinator species with cream colored flowers that are particularly attractive to bees and butterflies in June-July. However, this species is toxic to livestock and should only be used in ungrazed pollinator plantings. It is also known to be a host for some white and sulphur butterfly larvae. Full stand seeding rate is 4 lb/ac.

Milkvetch, Cicer

Cicer milkvetch is a long-lived, slow establishing, late maturing, grazing tolerant, introduced, rhizomatous, low-bloating legume. This species requires inoculation with the proper rhizobium for successful nitrogen fixation. It is a heavy seed and forage producer, and forage quality and hay yields are nearly equal that of alfalfa. It is adapted to cold temperatures, lowland areas, and soils with high water holding capacity that receives at least 14 inches annual precipitation. It is moderately tolerant of flooding. This species is slow to establish due to very hard seed and scarification of seed is recommended. It is very compatible with irrigated pasture grasses and should be considered as a substitute for alfalfa at higher elevations where alfalfa winterkills or where high water tables limit alfalfa production. It is a good pollinator plant attracting bumble bees, honeybees and leafcutter bees and blooms in spring into early summer. It is well adapted to sagebrush-grass, juniper and mountain brush areas, except in the shade of trees or tall shrubs. Recommended varieties include 'Lutana', 'Monarch' and 'Windsor'. Full stand seeding rate is 8 lb/ac. Recommended 50% mixed stand rate is 4 lb/ac for pasture situations.

Milkweed, Butterfly

Asclepias tuberosa

Butterfly milkweed is a perennial forb with a slow upright growth rate to 1-3 feet tall. The species is native southeast of our area but can be successfully grown in pollinator gardens. It is toxic to livestock but is an excellent pollinator plant with orange flowers that are particularly attractive to butterflies in July-August. This species is adapted to wetter sites

receiving 28 to 45 inches annual precipitation. Plantings should be strictly limited to ungrazed pollinator habitat. Full stand seeding rate is 15 lb/ac.

Milkweed, Showy

Asclepias speciosa

Showy milkweed is a perennial native forb with erect to ascending stems common to field margins and disturbed areas receiving 16 to 30 inches annual precipitation. The flower is rose-purple with hoods elevated above the corolla in pink, aging yellow. Showy milkweed is host to a wide variety of butterflies and other insects including monarch butterflies which are specific to milkweeds. Plantings should be strictly limited to ungrazed pollinator habitat. Plants can be established by direct seeding or by transplanting nursery stock or rhizomes. Full stand seeding rate is 15 lb/ac.



Showy milkweed. Photo by Derek Tilley

Mule-ears

Mule-ears is a long lived native perennial forb with large, sunflower-like flowers which bloom in late spring and early summer. Mule deer prefer mule-ears early in the growing season. Sheep forage new leaves in spring and early summer. Mature foliage is coarse and harsh, and plants dry out by mid-summer, so it is little used after early summer. Elk, deer, and all classes of livestock eat the flower heads. It is adapted to areas receiving 12 to 20 inches mean annual precipitation and is highly competitive once established. The seeds provide food for small birds and mammals. Full stand seeding rate is 39 lb/ac.

Paintbrush, Indian

Indian paintbrushes are a large group of native perennial forbs with a range of adaptations. Common species are generally adapted to sites receiving 8 to 15 inches mean annual precipitation, but specific information should be consulted for each species. These species are hemiparasitic and are best established using greenhouse grown materials that have been raised with a host plant.

Pea, Fewflower

Fewflower pea is a creeping native perennial legume with showy purple flowers. It can be used in pollinator seedings in areas receiving 5 to 14 inches annual precipitation. It attracts bees and serves as a larval host for butterflies. Full stand seeding rate is 87 lb/ac.

Pearly Everlasting, Western

Pearly everlasting is a small statured native perennial forb with whitish flowers growing in sites with 10 to 35 inches annual precipitation. It is visited by bees and butterflies and is a larval host plant of the Virginia lady butterfly. Full stand seeding rate is 0.3 lb/ac.

Penstemon, Bluestem

Penstemon cyanocaulis Bluestem penstemon is a low growing, perennial, short lived native penstemon reaching 8 to 18 inches tall with showy, blue flowers. It attracts bumblebees, mason bees and mining bees. This species is adapted to areas receiving 6 to 15 inches annual precipitation in medium to coarse soil conditions. Due to hard seed, plant penstemon species in late fallearly winter. Full stand seeding rate is 3 lb/ac.

Penstemon, Broadleaf

Broadleaf penstemon is a short lived, native forb growing up to 36 inches in height. It is adapted to areas of medium to coarse soils in sites receiving 9 to 35 inches annual precipitation. The lavender colored flowers bloom in the spring. Due to hard seed, plant penstemon species in late fall-early winter. Full stand seeding rate is 3 lb/ac.

Penstemon, Firecracker

Flowers of firecracker pentemon are on upright stems, are bright red, and bloom in midsummer through early fall. Firecracker penstemon is a shortlived, native perennial and is adapted to sagebrush, juniper and ponderosa pine zones at 3,300 to 8,000 feet elevation in 10 to 18 inch annual precipitation zones. It is a good pollinator plant, and its flowers attract bees and hummingbirds from June-July. It does best in full sunlight and can survive cold winter temperatures if snow insulates the plant. It does not do well in poorly drained areas. Potential uses include erosion control, diversity, and beautification. The Richfield Selection is a release of firecracker penstemon from Aberdeen PMC. Due to hard seed, plant penstemon species in late fallearly winter. Full stand seeding rate is 3 lb/ac.

Penstemon, Low

Low penstemon is a low growing (4 to 10 inches tall), usually mat forming, purple flowered, native penstemon adapted to areas receiving 10 to 16 inches mean annual precipitation. Due to hard seed, plant penstemon species in late fall-early winter. Full stand seeding rate is 2 lb/ac.

Penstemon humilis

Penstemon angustifolius

Wvethia amplexicaulis

Castilleja spp.

Lathyrus pauciflorus

Anaphalis margaritaceae

Penstemon eatonii

Firecracker penstemon. Photo by **Derek Tilley**

Penstemon, **Palmer**

Palmer penstemon is a short-lived, semi-evergreen native forb that occurs in blackbrush, sagebrush-grass and juniper plant communities. It is adapted to basic and slightly acidic soils, on disturbed and exposed sites in 10 to 16 inch precipitation zones at 3,500-6,000 feet elevation. The flowers are pink to lavender and bloom in late spring to early summer. It is a pioneering species and is especially suited for seeding exposed, depleted, and disturbed sites. It has considerable potential as an ornamental. Big game and livestock readily seek out this species during winter and spring months. It can be fall broadcast or drilled. The only released variety is 'Cedar,' selected for its wide area of adaptation, winter succulence, and winter forage production. Due to hard seed, plant penstemon species in late fall-early winter. Full stand seeding rate is 2 lb/ac.

Penstemon, Rocky Mountain

Rocky Mountain penstemon is a native, perennial forb, 12 to 36 inches tall. It is semi-evergreen, long-lived, and occurs in the upper juniper, mountain big sagebrush, mountain brush, and open areas in aspen and coniferous forest plant communities. Flowers are bright blue to purple and bloom from mid-May to late June. This species is adapted to areas with 15 to 20 inches annual precipitation and on rocky and sandy loam soils that range from weakly acidic to alkaline. It is eaten by livestock and wildlife. It has good potential as an ornamental. It is widely used to stabilize depleted, disturbed, and eroded sites. This species does very well in moderately irrigated pollinator plantings. Late fall-early winter seeding for hard seed stratification is recommended. The variety 'Bandera' was released for its longevity and seed production characteristics. Full stand seeding rate is 3 lb/ac.

Penstemon, Royal (Sagebrush or Showy)

Royal penstemon is a perennial native forb with an upright habit and moderate growth rate, growing from 12 to 24 inches tall with sky blue flowers. Royal penstemon inhabits dry flats, slopes and draws in sagebrush-grass, mountain shrub and juniper plant communities and is adapted to loam to fine sandy loam soils that receive 12+ inches annual precipitation.

It is a good pollinator plant, and its flowers attract bees and butterflies from June-July. Due to hard seed, plant penstemon species in late fall-early winter. Full stand seeding rate is 3 lb/ac.

Penstemon, Rydberg's

Rydberg's penstemon is a medium lived penstemon growing 24 to 36 inches tall. Flowers are blue to purple with a densely golden-yellow bearded staminode and are visited by small native bees. This species is adapted to areas receiving 20 to 30 inches annual precipitation. Due to hard seed, plant penstemon species in late fallearly winter. Full stand seeding rate is 3 lb/ac.

Penstemon, Scabland (Hotrock)

Scabland penstemon grows 8 to 24 inches tall, is a short-lived native perennial that bears whitish flowers. It is best adapted to 8 inches or greater annual precipitation on soils derived from basalt parent materials. It is a good pollinator plant attracting bees and butterflies from June-July. Due to hard seed, plant penstemon species in late fall-early winter. Full stand seeding rate is 1 lb/ac.

Penstemon, Sharpleaf (Sand)

Penstemon acuminatus Sharpleaf penstemon is a short-lived, native, perennial forb with an upright habit and moderate growth rate, growing 8 to 24 inches tall. It is adapted to well-drained loam to fine sandy loam soils with a with pH 5.0-8.0 and 8 to 10 inches or more

annual precipitation. It is a good pollinator plant, and its blue flowers attract sweat bees, honeybees and leafcutter bees from May-July. Due to hard seed, plant penstemon species in late fall-early winter. Full stand seeding rate is 3 lb/ac.

Penstemon, Sulphur (Taper-leaved)

Sulphur penstemon is a short-lived native perennial forb with an upright habit and moderate growth rate, growing 6 to 36 inches tall. It grows in dry meadows and moist, open to wooded slopes in the mountains and foothills that receive 12 to 25 inches annual precipitation and well drained, medium textured soils. It is a good pollinator plant, and its bluepurple-pink flowers attract bees and butterflies from May-July. Due to hard seed, plant penstemon species in late fallearly winter. Full stand seeding rate is 1.5 lb/ac.

Scabland penstemon. Photo by **Derek Tillev**

Penstemon attenuatus

Penstemon palmeri

Penstemon strictus

Penstemon speciosus

Penstemon deustus

Penstemon rydbergii

Penstemon. Thickleaf

Penstemon pachyphyllus

Thickleaf penstemon is a short-lived, native, perennial forb 12 to 20 inches tall with blue to violet colored flowers. It is distributed throughout the Great Basin and occurs on dry gravelly or sandy soils in sagebrush, pinyon juniper, gambel oak, ponderosa pine and bristlecone plant communities with 12 to 20 inches annual precipitation. Seed this species in late fall-early winter. Full stand seeding rate is 3 lb/ac.

Penstemon, Venus

Penstemon venustus Venus penstemon is a native, long-lived forb or subshrub 12 to 32 inches tall. The flowers of Venus penstemon are bright lavender to purple. Its natural habitat is from 1,000 to 6,000 feet elevation and 20 to 35 inches annual precipitation. It does best in full sunlight on open slopes of mountain valleys and foothills. It does not tolerate poorly drained soils. Uses include erosion control, plant diversity and beautification on droughty sites. The Clearwater Selection is a release of Venus penstemon from Aberdeen PMC. Due to hard seed, plant penstemon species in late fall-early winter. Full stand seeding rate is 1 lb/ac.

Penstemon, Yellow

Yellow penstemon is a short-lived native perennial forb with an upright habit and moderate growth rate, 8 to 24 inches tall. It grows in moist meadows and forest openings at mid elevations. It is a good pollinator plant and its light yellow to cream colored flowers attract bees and butterflies from June-July. It is best adapted to 18+ inch precipitation zones. Due

to hard seed, plant penstemon species in late fall-early winter. Full stand seeding rate is 2 lb/ac.

Phacelia, Silky

Phacelia sericea Silky phacelia is a biennial or short-lived native forb with a woody base adapted to areas receiving 18 to 30 inches annual precipitation. The purple-colored flowers are arranged in elongated spikes with the outermost coiled like a fiddleneck. It is attractive to a variety of insects as well as gardeners. Full stand seeding rate is 2 lb/ac.

Phacelia, Silverleaf

Silverleaf phacelia is an early successional native, short-lived, upright forb 6 to 24 inches tall. It is adapted to stony, sparsely vegetated soil or talus in grasslands, sagebrush steppe, woodlands, meadows and open forest from the valleys to alpine. Leaves are mostly basal, and flowers are in dense, tightly coiled cluster and are white or lavender colored. It is considered a good pollinator and sage grouse brood rearing habitat plant. The flowers attract bees from June-August. Stucky Ridge Germplasm was released by the Bridger MT PMC in 2017. This species is adapted to 10 to 18 inch precipitation zones. Full stand seeding rate is 2 lb/ac.

Dalea ornata Purple prairie clover is a native perennial, upright, taproot legume that grows from 1 to 2.5 feet in height. The light pink to purple, 5-petaled flowers occur in dense cylinder-shaped spikes from 0.75 to 2.5 inches long. The flowers bloom upward along the spike from June-August. They are adapted to low to moderate elevations with 14 inches or greater annual precipitation. They prefer sandy to gravelly soils and soils derived from weathering basalt and volcanic ash. Majestic and Spectrum Germplasm western prairie clover were released in 2011. Spectrum was developed from sources in Idaho, Oregon and Washington, while Majestic is limited to the western Blue Mountains. Full stand seeding rate is 5 lb/ac.

Prairie Clover, Purple

A native perennial, upright, taproot legume that grows from 1 to 2.5 feet in height. The light pink to purple flowers occur in dense cylinder-shaped spikes from 0.75 to 2.5 inches long. The flowers bloom upward along the spike from June-August. Purple prairie clover is adapted to low to moderate elevations with 14 inches or greater annual precipitation. They prefer sandy to gravelly soils and soils derived from weathering basalt and volcanic ash. 'Kaneb', Bismarck Germplasm and Central Iowa Germplasm are releases. Full stand seeding rate is 7 lb/ac.

36

Silky phacelia. Photo by Derek Tilley

Prairie Clover, Blue Mountain or Western

Phacelia hastata

Dalea purpurea

Penstemon confertus

Prairie Clover, Searls'

Searls' prairie clover is a perennial, upright, taproot legume that grows from 1 to 2.5 feet in height. The light pink to purple flowers occur in dense cylinder-shaped spikes from 0.75 to 2.5 inches long. The flowers bloom upward along the spike from June-August. This species is adapted to low to moderate elevations with 7 to 12 inches annual precipitation preferring sandy to gravelly soils and soils derived from weathering basalt and volcanic ash. ARS released three selected germplasms for various ecoregions. Fanny Germplasm was released for use in the Great Basin, and Carmel Germplasm is based on collections made in the Colorado Plateau. Additionally, several collections originating from near the Great Salt Lake in northwestern Utah were genetically distinct from Fanny and Carmel germplasms. Thus, Bonneville Germplasm was identified to represent this distinct genetic group. Full stand seeding rate is 7 lb/ac.

Prairie Clover, White

White prairie clover is a perennial, warm season, herbaceous, native legume with white- flowers common in the Great Plains. This species is found growing primarily on well drained sandy, gravelly, and silt soils, rarely on clay or lowland sites. It occurs on sites that receive 10 to 18 inches annual precipitation. Full stand seeding rate is 2 lb/ac.

Prairie Smoke

Prairie smoke is a moderate to rapidly developing upright native rhizomatous forb that grows from 6 to 12 inches in height. It has reddish pink to purple, nodding globular flowers that bloom in late spring. As the flower fades and seeds begin to form, the styles elongate to form upright feathery gray tails which resemble a plume or feather duster. Prairie smoke is considered a good pollinator plant. It attracts bees from May-July. It is best adapted to 18 inch and higher annual precipitation zones and well-drained soils but does not tolerate wet soil conditions during winter. Full stand seeding rate is 3 lb/ac.

Pussytoes

Pussytoes is a low-growing, native perennial forb with whitish pink flowers that often form mats. It is adapted to a broad range of conditions from 8 to 40 inches annual precipitation. Full stand seeding rate is 0.3 lb/ac.

Sagebrush, White (Louisiana sagewort)

Louisiana sagewort is a perennial, rhizomatous, long-lived, fast-growing, native forb to sub-shrub that occurs in many vegetative types from the sagebrush to the subalpine zone with a minimum of 12 inches annual precipitation. This species does well on shallow, as well as deep, slightly acid to basic soils. It is considered a pioneering species and is commonly seeded on disturbed areas and plays an important role in providing initial soil cover and stabilization. It provides nesting cover for pollinators. Germination is low (30 to 40 percent) and plants often take 3 years to mature and set seed. Seed requires light to germinate and it must be broadcast or drilled with seed placement on the soil surface. The variety 'Summit' was released for its vigorous rhizome activity, forage production and wide area of adaptation. The full stand seeding rate is 1 lb/ac.



Sainfoin. Photo by Derek Tilley

Sainfoin

Sainfoin is a medium-lived, introduced, cool-season, non-bloating legume. It is highly palatable to sheep and cattle and is preferred over alfalfa. It can be grazed or used for hay. First cut hay yields are often greater than those for alfalfa but later cuttings commonly yield less than alfalfa. Long term survival under irrigated or wet conditions is limited due to crown and root rot diseases resulting in stands that seldom live more than 10 years. Stands can be maintained long-term by allowing established plants to reseed every 3 to 4 years. It is adapted to deep well-drained soils of medium texture, dryland and irrigated conditions, and slightly alkaline soils. It is not tolerant of wet soils or high water tables. It is adapted to areas with 14 inches or more annual precipitation. It has good seedling vigor, but seedlings are weakly competitive against weeds or other highly aggressive plants. It is a good pollinator plant and blooms in spring into early summer with showy pink, white, or purple flowers. Adapted varieties include 'Delaney', 'Eski', 'Melrose', 'Nova', 'Remont', 'Renumex', and 'Shoshone'. Seed should be inoculated with rhizobium. The full seeding rate is 34 lb/ac. The recommended 50% mixed stand rate is 17 lb/ac for pasture situations. For pollinator plantings, use 5-15% in seeding mixtures.

Dalea searlsiae

Geum triflorum

Dalea candida

Artemisia ludoviciana

Antennaria spp. (rosea)

Onobrychis viciifolia

Sunflower, Annual

Annual sunflower is a tall, native annual forb reaching heights in excess of 6 ft. The flowers are large and showy, up to 5 inches across at the end of branches. Yellow ray flowers surround brown disk flowers. Sunflower was originally cultivated by North American indigenous populations and had many ethnobotanic uses. It is a major seed oil crop in the Midwest. It is considered a good pollinator plant, flowering in summer and fall, and provides seed to foraging birds and small mammals. It also has alleopathic effect on other plants. It is drought tolerant and can be grown in areas with as little as 8 inches annual precipitation. There are numerous cultivated varieties available, but ornamental and oilseed varieties should be avoided. Full stand seeding rate for rangeland and pollinator plantings is 14 lb/ac based on native-type seed.

Sunflower, Common Woolly (Oregon sunshine)

Common wooly sunflower is a low growing (4 to 18 inches tall) drought tolerant native perennial forb adapted to sites receiving 10 to 25 inches annual precipitation. Plants are grayish, woolly and leafy with several branched stems ending in short leafless stalks. Yellow composite flowers bloom during the summer and fall attracting butterflies, bees, and moths. Full stand seeding rate is 2 lb/ac.

Sunflower, Maximilian

Maximilian sunflower is a native, rhizomatous perennial, 3 to 6 feet tall. Numerous yellow flowers grow on their own stalks, are up to 5 inches across, and bloom in summer and fall attracting pollinators. The plant is palatable to wildlife and livestock and birds consume the seed. It prefers moist clay soil but is tolerant of sandy and sandy loam textures. It is adapted to areas with 18 to 25 inches annual precipitation. Releases include Prairie Gold, Aztec, and Medicine Creek. Full stand seeding rate is 5 lb/ac.

Sunflower, Oneflower

Oneflower sunflower is a native perennial forb 2 to 3 feet tall with stems ending in solitary yellow flowers. The flower heads are erect and up to 2.5 inches wide. The plant occurs on open exposures on hillsides in sagebrush, pinyon juniper, mountain brush, and ponderosa pine, aspen and spruce fir plant communities. It is adapted to non-saline, coarse, shallow, well drained soils in areas receiving 12 to 35 inches annual precipitation. It is a valuable rangeland forb grazed by livestock and wildlife and the showy flowers are a pollen source for a variety of bees. The seed is eaten by birds. Full stand seeding rate is 26 lb/ac.

Sunflower, Prairie

Prairie sunflower is a native, taprooted annual growing 1 to 3 feet in height. Ray flowers are yellow and disk flowers are red-purple; blooms occur during the summer. The seeds attract birds. This species is adapted to sites receiving over 9 inches annual precipitation, sandy soils and disturbed areas. Full stand seeding rate is 9 lb/ac.

Sweetclover, White and Yellow

Sweetclover is an introduced, tall, stemmy, deep rooted, biennial legume. It produces an abundance of forage the first two years and is commonly utilized as a cover crop for perennial seedings. It reseeds and maintains stands where perennials do not crowd it out and during years of above normal precipitation. It is poor quality forage at mid to later growth stages. Sweetclover is the most drought tolerant commercially available legume and has been used successfully in plantings that receive as little as 9 inches effective annual precipitation but is best suited to 12 to 20 inch annual precipitation zones. It is adapted to all soil textures and slight to moderate levels of salinity. It is a good pollinator plant blooming in spring to early summer with either white or yellow flowers as the common names imply. It is a valued plant for honey production. Sweetclover contains coumadin, a derivative of dicoumarol, a blood anti-coagulant. Death may occur in animals foraging on pure stands or from spoiled hay or silage. Sweetclover is sometimes considered to be a weedy or invasive species, particularly in years with very wet late winter and spring precipitation. The majority of marketed seed is common seed which seems to perform just as well as released varieties. Full stand seeding rate is 4 lb/ac. Do not exceed 0.5 lb/ac of seed in conservation, rangeland, and pollinator seed mixtures.

Sweetvetch, Northern (Utah)

Northern or Utah sweetvetch is a native perennial legume 1 to 2 feet tall, sometimes with rhizomes. This species occurs in foothills and upland areas that receive 10 to 18 or more inches of annual precipitation. Sweetvetch prefers well-drained loamy soils but also occurs on rocky, gravelly, and sandy to heavy clay soil textures. Its deep taproot enables it to take advantage of deep soil moisture that results in considerable drought resistance and winter hardiness. Seed should be planted in the fall or early spring (dormant). Inoculate seed to enhance nitrogen fixation. Sweetvetch is very slow to

Helianthus annuus

Helianthus maximiliani

Eriophyllum lanatum

Helianthus petiolaris

Helianthella uniflora

Melilotus alba and M. officinalis

Hedysarum boreale

establish in mixed stands and requires alternate row planting to provide optimum establishment. Livestock and big game graze this species when available. It is considered a good pollinator plant with pink, purple or white flowers that bloom in May-June. Spring green up occurs early, and basal leaves remain green throughout the winter. 'Timp' is a release from Meeker PMC. Full stand seeding rate is 24 lb/ac.

Tansyaster, Bigelow's

Machaeranthera bigelovii Bigelow's tansyaster is a native, short lived, drought tolerant perennial forb 1 to 3 feet tall. It occurs in the southern Rocky Mountain region of Wyoming, Colorado, New Mexico and Utah at elevations of 7,500 to 11,500 feet, 6 to 18 inches annual precipitation and requires full sun. A variety of generalist bees utilize the deep violet to blue-white flowers in late summer and early fall. Tansyaster does not have value as forage for livestock. Full stand seeding rate is 2 lb/ac.

Tansyaster, Hoary

Machaeranthera canescens



Hoary tansyaster. Photo by Derek Tilley

Hoary tansyaster is a short-lived perennial native forb with a moderate growth rate and erect stature 6 to 30 inches tall. It is common in plant communities including shadscale and Wyoming big sagebrush on valley floors to mountain big sagebrush, aspen and limber pine on mountain slopes with 8 to 15 inches annual precipitation. It is common in degraded to disturbed sites and is sometimes considered to be a weedy species on rangelands. It is considered an excellent pollinator plant with blue to purple flowers that bloom from late July into October. It attracts bees, butterflies and moths. It is an important species for sage-grouse during brood rearing because of the insects the plant attracts. It is recommended as component in rangeland, pollinator and sage-grouse seed mixtures. Full stand seeding rate is 2 lb/ac.

Tansyaster, Tansyleaf

Machaeranthera tanacetifolia

Tansyleaf tansyaster is a low statured (6 to 12 inches tall), spreading, annual native forb often forming clumps or mounds with deeply cut leaves which appear fern-like and delicate purple flowers. It occurs from Utah

south to Arizona, New Mexico and Texas and is adapted to well-drained, sandy or rocky soils. It is somewhat less drought tolerant than other tansyasters, requiring 16 or more inches annual precipitation. It blooms from May to October. Full stand seeding rate is 3 lb/ac.

Trefoil, **Birdsfoot**

Lotus corniculatus Birdsfoot trefoil is a short-lived, deep-rooted, non-bloat introduced legume suited for use as pasture or hay and in conservation plantings for erosion control and wildlife food and cover. It can be grown under irrigation or on dryland where annual precipitation is 20 inches or more. It is very winter hardy (where protected by snow cover), resistant to waterlogged soils where alfalfa will not establish or persist, and useful at high elevations. It is better than alfalfa for retaining high quality forage on mature growth. The decumbent types are more tolerant to close grazing than erect types. Tolerant of poor drainage, this legume is quite vigorous and an excellent plant for erosion control, big game forage, pollinator plantings and beautification. The yellow flowers attract bees from June-August. Adapted varieties are 'Empire' (decumbent growth), 'Norcen' (decumbent to erect growth), 'Leo' (decumbent), and 'Maitland' (erect growth). Full stand seeding rate 3 lb/ac. Recommended 50% mixed stand seeding rate is 1.5 lb/ac for grazing situations.

Vetch, American

American vetch is a broad ranging native (found throughout most of U.S. with exception of the southeast and New England) rhizomatous, climbing vine legume with a moderate growth rate and spreading habit, 1 to 2 feet tall. It will only reach its full height if it can attach itself to a supporting structure. It is considered excellent wildlife and livestock forage, and a good pollinator plant. It can also be used as a cover crop in cropland preceding late spring-planted crops. It has purple-colored flowers that are attractive to bees and blooms from May-June. It is adapted to fine and medium textured soils and in areas with a minimum of 10 inches annual precipitation and full sun. Fall seeding is recommended to break dormancy. Full stand seeding rate is 33 lb/ac.


Yarrow, Western

Western yarrow is a perennial, native forb, 12 to 40 inches tall and is one of the most widely distributed forbs in western North America. Native ecotypes are white flowered while Eurasian ecotypes of common yarrow, Achillea millifolium

Vicia americana

Achillea millefolium var. occidentalis

var. millefolium, are pink to yellow flowered. <u>Do not</u> plant common yarrow in range seedings. Western yarrow can be found from the valley bottoms to the subalpine zone. Areas of greatest occurrence are mountain brush, aspen, and open timber. It has some shade, drought, and grazing tolerance and can be found in sandy to loamy soils ranging from weakly basic to weakly acid. It is a good pollinator plant that blooms in spring into late summer. Western yarrow spreads by seed and rhizomes and is well suited for use on disturbed sites. It may spread to adjacent areas that have similar growing conditions and degraded plant communities. Spring seeding is recommended but may also be planted in fall as a dormant seeding. Western yarrow should be seeded in mixtures with other species. It is easily transplanted. It has been successfully used in plantings that receive as little as 8 inches annual precipitation. Bridger PMC released Great Northern Selected Germplasm from a source in northwestern Montana. Yakima Source Identified Germplasm is a multi-origin germplasm released by the ARS. Eagle Source Identified Germplasm originated from a site near Boise, Idaho. Full stand seeding rate is 0.5 lb/ac.



WOODY PLANTS

This list includes only those shrubs that should be used in conservation, rangeland, and forestland plantings. For additional information: Refer to Idaho Plant Materials TN 41: Restoration and Diversification of Plant Communities with Woody Species. Descriptions for shrubs and trees recommended for Intermountain West riparian zones can be found in Idaho Plant Materials TN 32: Native Shrubs and Trees for Riparian Areas in the Intermountain West. Descriptions for shrubs and trees recommended and shelterbelt plantings can be found in North Dakota Tree Handbook, Idaho Plant Materials TN 43: Tree Planting, Care and Management, and TN 50: Conservation Shrubs and Trees for the Intermountain West.

Apache Plume

Fallugia paradoxa

Apache plume is a native shrub 2 to 6 feet tall with grayish-white, pubescent branches, dark green leaves and white flowers. Fruit clusters with feathery, purplish tails said to resemble Apache headdress. In the Intermountain West it can be found growing in southern Utah and Nevada in areas receiving 8 to 20 inches annual precipitation and is adapted to gravelly, sandy soils on slopes, open woods and dry washes. It blooms from May to October. Establishment with nursery grown materials is recommended.



Antelope bitterbrush. Photo by Derek Tilley

Buckwheat, Parsnipflower or Whorled

Bitterbrush, Antelope, Desert and Mexican cliffrose *Purshia tridentata, P. glandulosa, and P. mexicana*

Bitterbrushes are native, multiple branched shrubs varying in stature from low prostrate (2 feet tall) forms to erect arborescent forms as tall as 15 feet. They normally occur in well-drained, medium to sandy, gravelly, or rocky soils. Desert bitterbrush and Mexican cliffrose are more drought tolerant and can be established in areas receiving 6 to 12 inches annual precipitation. Antelope bitterbrush occurs throughout the mid-upper sagebrush, juniper, mountain brush, ponderosa pine, and lodge pole pine zones in sites with 10 to 15+ inch annual precipitation. Seedlings are vigorous. Bitterbrushes are good pollinator plants for bees and butterflies. The yellow flowers bloom in April-June. Bitterbrush is important winter browse for big game, sheep, and cattle. 'Lassen' antelope bitterbrush is a large upright variety suited to neutral, especially granitic soils. Other releases include Fountain Green and Maybell, both pre-variety germplasm releases. Wildland seed collection is a common practice and Source Identified seed is recommended when using wildland collected seed. Most seed is dormant and requires pre-chilling stratification to germinate. Direct seeding under field conditions is risky with limited success and often results in rodents collecting and caching the seeds. The best method for establishment is by transplanting containerized seedlings. Recommended transplant rate is 200 to 300 shrubs per acre. Full stand seeding rate is 70 lb/ac, but applied rate should be <5 lb/ac.

Eriogonum heracleoides

Eriogonum niveum

Parsnipflower or whorled buckwheat is a perennial half-shrub that grows on rocky or gravelly mountain foothills and canyon areas that receive 12 to 25 inches annual precipitation. It is often found growing in association with mountain big sagebrush and antelope bitterbrush plant communities. It usually is less than 2.5 feet tall, typically forming low, broad clumps. The leaves are covered with dense white pubescent hairs making the foliage appear green-blue grayish in color. It is a good pollinator plant and blooms in early summer. The flowers are white to cream colored, showy, and are an excellent source of late season nectar for bees. The seed matures in late summer. Many insects are attracted to this plant, and it is an important food source for small birds, especially sage-grouse chicks. Wildlife use whorled buckwheat for cover and forage. It has great ornamental appeal and is an ideal plant for dryland plantings. Soda Springs Germplasm was released by Aberdeen PMC in 2016. Parsnipflower buckwheat is most commonly established with nursery grown plants. Full stand seeding rate is 6 lb/ac.

Buckwheat, Snow

Snow buckwheat is a perennial half-shrub that grows on rocky or gravelly hillsides on sagebrush desert and dry ponderosa pine forest openings in areas that receive 7 to 18 inches annual precipitation. It usually is less than 2.5 feet tall. The foliage is silvery and very public entry to the showy white flowers are an excellent source of late season nectar for bees. It is an excellent erosion control plant for mine spoils and rocky road cuts. Many insects are attracted to it, and they are

important food sources for small birds. It has great ornamental appeal and is an ideal plant for dry landscape plantings. The Pullman, WA PMC released 'Umatilla' snow buckwheat in 1991. It is most commonly established with nursery grown plants. Full stand seeding rate is 3 lb/ac.

Buckwheat, Sulphur-flower

Sulphur-flower buckwheat is a perennial half-shrub that grows on rocky or gravelly mountain foothills and canyon areas with shallow sandy soils that receive 8 to 18+ inches annual precipitation. It is often found growing in association with mountain big sagebrush, antelope bitterbrush and pinyon-juniper plant communities. It usually is less than 2 feet tall and typically forms low, broad clumps. The leaves are about an inch long, shiny green on top and wooly pubescent below. The flowers are showy clusters of sulphur-yellow to reddish-orange umbel-shaped heads. The seeds are an important food source for many species of birds and small animals. Quail, sage-grouse, deer and mountain sheep eat the leaves, and insects found on the plants are an important food source for sage-grouse chicks. The leaves have low protein content and low to medium palatability for livestock. Sulfur-flower buckwheat is a good pollinator plant attracting a wide variety of bees and other native pollinators and blooms in summer. It is an excellent source of late season nectar for bees. It has great ornamental appeal and is an ideal plant for dryland landscape plantings. The seed matures in late fall. Seeds require 8 to 12+ weeks of cold, moist stratification to germinate. 'Sierra' was released by Lockeford, CA Plant Materials Center in 1987, but local seed sources should be used in our area. This species is most commonly established with nursery grown plants. Full stand seeding rate is 4 lb/ac.

Buffaloberry, Silver

Silver buffaloberry is a deciduous shrub to short tree from 3 to 20 feet tall native to western North America. It often forms thickets, with dense ascending to erect thorny branches that are silvery-white when young. Roots are shallow, extensive, well branched, and capable of fixing nitrogen. Silver buffaloberry readily suckers and is not considered palatable to livestock. It is considered a good pollinator plant for bees and butterflies. The inconspicuous yellow flowers bloom from May-July. Wildlife use the foliage and berries for food and the plant for cover. It prefers well drained to seasonally wet medium to coarse textured soils in the 12 to 20 inch annual precipitation zones. It is drought tolerant, winter hardy, intolerant of shade, and has slight saline tolerance and fair fire tolerance due to its sprouting ability. It is used primarily for wildlife cover and food, recreation and beautification plantings and as outside rows of multiple row windbreaks. It is sometimes confused with Russian olive, an invasive species in the habitats that silver buffaloberry occupies. 'Sakakawea' is the only released cultivar. Hard seed coats require scarification and stratification before planting. It is not recommended for seeding and should be established with bareroot or container stock.

Cactus, **Pricklypear**

Pricklypear cactus is a fleshy native subshrub or shrub with spiny thickened branches, 1 to 2 feet tall. The showy yellow or pink flowers are visited by bees and beetles. The plants also provide cover and protection for small mammals and reptiles. Pricklypear can be used in xeriscape and pollinator plantings but is not recommended for range seedings. It is best adapted to areas with 10 to 20 inches annual precipitation. The most efficient way to establish pricklypear is with vegetative cuttings. Cuttings or stem joints will readily root into well drained soils. Pure stand seeding rate is 8 lb/ac.

Ceanothus, Redstem

Ceanothus sanguineus Redstem ceanothus is a hardy, upright, rapidly growing, native shrub that grows 3 to 6 feet tall and is a nitrogen fixer. It is best adapted to areas with 18 inches or more annual precipitation. It is best suited to relatively moist slopes in open or partial shade on soils that are often low in organic matter. It is commonly associated with Douglas fir and mixed conifer communities of the Northwest and in the ponderosa pine zones of the Rocky Mountains. Redstem ceanothus has good wildlife values including deer, elk and moose browse, thermal cover, berries for birds and good pollinator traits. Its white flowers attract bees and butterflies from May-June. It has been successfully planted on logged sites, roadcuts and acid minespoils. Plant as container or bareroot stock.

Ceanothus, Snowbrush

Snowbrush ceanothus is a native, evergreen, nitrogen-fixing shrub which grows 2 to 9 feet tall and can form dense thickets. It occurs in juniper, ponderosa pine, mountain brush, and aspen communities on well-drained, medium-textured soils, often rocky and shallow, weakly acid to weakly basic and mostly non-saline soils, and 16+inch annual precipitation zones. It commonly establishes in areas where snowbanks or snow drifts occur during the winter. It has moderate shade tolerance, fair drought tolerance, and good browsing tolerance. It is sought out by big game and livestock for cover habitat. It can be planted in conjunction with other species. Seed has both a hard seedcoat and embryo dormancy which makes it difficult to establish by direct seeding. Its spreading habit, fair fire tolerance, and attractive foliage and flowers

Eriogonum umbellatum

Shepherdia argentea

Opuntia spp.

Ceanothus velutinus

makes this species potentially useful in plantings for stabilizing disturbed soils, pollinator plantings, and for roadside beautification. This species is most commonly established with nursery grown plants.

Cherry, Nanking

Nanking cherry is an introduced, winter-hardy, fast growing, attractive, short-lived (approximately 10 years) shrub that grows 6 to 10 feet tall. It readily sprouts to form dense thickets. It grows best on deep, moist soils in the 16+ inchannual precipitation zones. It has good wildlife browse values and good bird cover and nesting values. It is considered an excellent pollinator plant for bees and butterflies and is used in windbreaks and wildlife plantings. Its small pink flowers bloom in April-May. Plant as container or bareroot stock.

Cherry, Western Sand

Western sandcherry is a native, rhizomatous, low growing shrub, 3 to 6 feet tall. This species is adapted to sites with medium to coarse soils receiving 20 to 40 inches annual precipitation. It produces white flowers, and the fruit is dark purple to black when mature. It is a good pollinator plant, attracting bees and occasional butterflies. It is used in windbreaks and wildlife plantings. Use of container or bareroot stock is recommended.

Chokecherry

Chokecherry is a native, thicket-forming shrub or small tree, 12 to 25 feet tall, common in moist sites such as drainages, ditches, and road shoulders and in foothill, mountain, and canyon habitats with 13 to 60 inches annual precipitation. It is adapted to a wide range of soil textures except dense clay and is intolerant of poor drainage and prolonged spring flooding and high water tables. It is more common in silty or moderately acidic, moderately basic, and weakly saline soils. It is an aggressive root and sucker sprouting species after fire. It is considered an excellent pollinator plant for bees and butterflies. The white flowers bloom in April-May and small, dark red to purple cherries form several months following flowering. Wildlife and birds seek out and eat the fruit. The leaves, bark, stem and seeds are all toxic, forming hydrocyanic acid which is potentially poisonous to all classes of livestock. Maintaining adequate amounts of preferred forage in pastures will help prevent livestock poisoning. Chokecherry is used in windbreaks, wildlife plantings, streambank stabilization, ornamental plantings. It is most commonly established with nursery grown plants.

Cinquefoil, Shrubby

Shrubby cinquefoil is a native, very hardy, deciduous shrub, 2 to 4 feet tall, with attractive leaves and bright yellow flowers. It is primarily used for landscaping, erosion control, and native site rehabilitation. It is not recommended for windbreak applications because of its short stature. It is adapted to moderately fertile, moist, well drained soils in full sun and 18+ inch annual precipitation zones. It blooms in May-June and is considered an excellent pollinator plant for moths, bees and butterflies. It is not recommended for seeding. There are a number of cultivated varieties developed for ornamental use. This species is most commonly established with nursery grown plants.

Clematis, Western

Clematis ligusticifolia Western clematis is a native, fast growing, vigorous climbing, dioecious vine. It has abundant clusters of showy white flowers that bloom from June into August and is considered an excellent pollinator plant. See the very showy and resemble tufts of goose down. It is commonly found along streams, is adapted to moist but well-drained soils, can tolerate droughty periods, and prefers full sun to partial shade. It typically occurs in areas that receive between 10-20 inches annual precipitation. However, studies conducted by Pullman PMC show that it will grow in sites that receive as little as 7 inches of annual precipitation if soils are deep and have good water holding capacity. It is a good ground cover for erosion control and its layering ability makes it useful for stabilizing steep roadcuts. It can also be used at the top of streambanks for stabilization, may be useful as a screen, and provides cover habitat for small birds and rodents. It can be a nuissance when it climbs adjacent plants, affecting their health and obscuring their beauty. 'Trailar' is a cultivar released by the Pullman PMC that originates from plants in Walla Walla County, Washington. This species is most commonly established with nursery grown plants.

Cotoneaster

Cotoneaster integerrimus

Cotoneaster is an introduced shrub with a moderate growth rate that grows 8 to 12 feet tall and is adapted to a wide variety of soil textures and sites receiving 18+ inches annual precipitation. It provides good wildlife food (fruit) and cover and is used in windbreaks. It is considered a good pollinator plant for bees and its pinkish-white flowers bloom from May-June with small dark red colored berries ripening in August-September. It is susceptible to fire blight and should not be planted near apple trees. Bismarck, ND PMC released 'Centennial' for conservation use in the Great Plains. It is established with nursery grown plants.

Prunus tomentosa

Prunus pumila

Prunus virginiana

Dasiphora fruticosa or Potentilla fruiticosa

Currant. Golden and Wax Currant

Ribes aureum and *R. cereum* Currants are fast growing, rhizomatous native shrubs, 3 to 10 feet tall. They grow in several forms and produce considerable foliage. These species can be found in 12 inch annual precipitation areas, but perform best where annual precipitation exceeds 15 inches, especially in the juniper and mountain brush zones. Currants are considered an excellent early pollinator plant for bees and bumblebees. Golden currant's bright yellow flowers bloom in April-May and the berries ripen to a black or purplish-brown color in late summer. It is also an excellent erosion control plant because it spreads both vegetatively and by seed. Golden currant is used in conservation plantings and has fairly good salinity tolerance. Currants provide food (berries) and cover for upland game and year-round browse for big game and livestock. The seed of most *Ribes* species are highly dormant and require prolonged pre-chilling and a wide range of diurnal temperatures to germinate. Currants are best established with nursery grown plants.

Dogwood, Redosier

Redosier dogwood is a deciduous native shrub, with bright red twigs and stoloniferous root system, 4 to 10 feet tall. Dogwoods prefer moist sites and are commonly found along perennial streams but are not as tolerant of long-term root saturation as some other shrubs. Creamy-white flowers appear in clusters in late May to mid-June followed by white berries in the fall. Birds utilize the berries. Redosier dogwood is used as an ornamental, in riparian/ streambank plantings, wildlife habitat plantings and in windbreaks. There are numerous releases of redosier dogwood. Three Selected Class Germplasm have been released by Pullman PMC: Harrington (MLRA B7 and B8); Cheney (MLRA B9 and B10); and Wallowa (MLRA E43 and E44). Dogwood is not recommended for direct seeding. Plant container, bareroot stock, or unrooted cuttings. Cuttings will only root at "cut" locations, so scarring bark on portion of cutting to be under the soil will promote rooting at multiple locations along the cutting. Rooting of dogwood cuttings can be improved by applying rooting hormone.

Elderberry, Blue and Red

Elderberry is a native, medium shrub with broad crowns, straight trunks, 3 to 13 feet tall, with showy clusters of small yellowish white flowers and pale blue or red fruit. It is considered an excellent pollinator plant for bees and butterflies. The flowers bloom in June-July. Elderberry is common along streambanks, fencerows, rocky pastures, on well-drained moist soils at mid elevations. It is most common in 18+ inch precipitation zones but is found in lower precipitation areas where sub-surface soil moisture is available. Birds readily utilize the fruit and livestock and wildlife commonly browse the stems. Leaves, stems and unripe fruit can be mildly toxic to humans if ingested. Young seedlings can be transplanted at 1 to 2 years of age. 'Blanchard' blue elderberry is the only release. Elderberry is not recommended for direct seeding and should be established with container stock.

Fern Bush

Chamaebatiaria millefolium Fern bush is native to the Great Basin and is an upright, generally multi-stemmed aromatic shrub 1 to 6 feet tall. It has white flowers that bloom from June-September. It is an early successional species on cinder cones and lava flows but is also found on soils derived from limestone and granite. It naturally occurs in cracks and fissures or rock outcrops and on well-drained, dry, rocky, and gravelly canyons and mountain slopes. Fernbush is occasionally browsed by mule deer, sheep, and goats, but only rarely by cattle. It is an excellent pollinator plant and is adapted to medium to coarse soils in areas receiving 15 to 40 inches annual precipitation. It is used mostly in dryland ornamental and screen plantings that have full sun. Dormant, direct seeding can be successful, but the species is most often established using nursery grown materials.

Hawthorn, Black or Douglas

Crataegus douglasii Hawthorn is an erect native shrub to small tree to 30 feet tall. Branches are zigzagging stems, reddish brown in color aging to dirty gray, armed with stout, ¹/₂ to 1 inch thorns. Its preferred habitat is generally drier riparian zones on clay loam to sandy loam soils at mid elevations where the water table is commonly within 40 inches of surface during spring or runoff events but drops later in the growing season. This species is tolerant of flooding and saturated, poorly drained soils. It is considered an excellent pollinator plant for moths, bees, and butterflies. The white flowers bloom in May-June and the fruits are dark reddish-purple to black. Hawthorn is in the Rose family and is an alternate host to apple cedar rust. This disease can cause damage to the plant and mask its aesthetics in years favoring fungal diseases. Young seedlings can be transplanted at 1 to 2 years of age. There are no releases. Hawthorn is generally not recommended for seedings and should be established or planted with container stock.

Cornus sericea

Sambucus nigra and S. racemosa

Honeysuckle, Twinberry

Twinberry honeysuckle is a native shrub up to 12 feet tall. It is used for streambank erosion control and restoration of riparian areas. It is adapted to fine to medium textured soils in areas receiving 14 to 32 inches annual precipitation. It produces small yellow flowers in late spring and early summer and the "twin" shiny black berries ripen in late summer. The berries are eaten by bears, small mammals, game birds and songbirds. Flowers provide nectar for hummingbirds and butterflies. Browse is generally rated poor or low value for both big game and livestock. Nursery grown plants are recommended.

Kinnikinnick (Bearberry)

Kinnikinnick is a native, evergreen, creeping shrub, rarely taller than 6 inches. It has small, shiny, leathery, dark green leaves, red stems, and small pinkish flowers and red berries in the fall. It is adapted to a variety of soils and is most common in sunny open to semi-shaded forested areas in the north and intermountain west with a minimum of 14 inches annual precipitation. It is most commonly used as groundcover on sandy soils around home sites, sand dunes and on sandy banks. The fruit is eaten by a few species of songbirds and game animals and deer will sometimes browse the foliage lightly. Young seedlings can be transplanted at 1 to 2 years of age. Plants can also be established from vegetative clones from mother plants. It is not recommended for seedings and should be established with container stock.

Kochia, Forage

Bassia prostrata or Kochia prostrata

Forage kochia is a semi-evergreen, perennial, sub-shrub introduced from southern Eurasia. In Russia, it is considered a valuable forage shrub often associated with crested wheatgrass. It has been seeded in the western U.S. for many years as a forage and reclamation plant on semiarid locations. Forage kochia is adapted to basic soils but not suitable for acid soils. Successful plantings have occurred on soils ranging from sandy loam to clay, with the most successful plantings on heavier soils. It develops a fibrous root system with a large deep taproot and has been established in areas that receive as little as 5 inches of annual precipitation.

It is compatible in mixtures with drought tolerant grasses. Direct seeding on rangeland is best accomplished in the fall or winter by broadcasting seed on the soil surface with no or minimal soil cover and gently pressing it to the soil with a packer or roller. Seed viability is generally limited to one year and use of fresh seed with a current germination analysis is highly recommended. 'Immigrant' forage kochia was released in 1984. In 2012, the ARS released 'Snowstorm' for its taller stature that allows it to extend above winter snow to provide livestock and wildlife better access to forage for winter grazing. Recommended full seeding rate is 2 lb/ac or 4 lb/ac for greenstrips.

Lilac

Lilac is an introduced shrub that grows 6 to 12 feet tall. It has a slow growth rate with stout ascending branches and a suckering growth habit. It grows on most soil types but does not tolerate poorly drained soils. It is used extensively in ornamental plantings and windbreaks. It is considered a good early pollinator plant for bees. Its fragrant white to purple flowers bloom from April-May. Plant as container or bareroot stock.

Mahogany, Mountain

Cercocarpus spp. Two species of mountain mahogany are excellent native wildland shrubs for several purposes. Curl-leaf mountain mahogany (C. ledifolius) is an evergreen shrub or small tree up to 23 feet tall. True mountain mahogany (C. montanus) is a deciduous shrub generally less than 10 feet tall. Both species commonly grow in rocky, mountainous habitats in shallow soils, although true mountain mahogany will also grow in moist fertile soils of canyon bottoms. Mountain mahogany prefers 14 to 24 inches annual precipitation. These species are not tolerant of fire. Both are valuable browse plants for game animals and livestock. Curl-leaf mountain mahogany is mainly browsed in the winter, whereas true mountain mahogany is utilized year-round. Both are among the most palatable of shrubs to all classes of browsing animals. While they are compatible in native species mixtures, both species are difficult to establish because their seedlings are vulnerable to herbaceous competition and browsing animal damage. Seed is also extremely dormant and requires prolonged pre-chilling. 'Montane' is a widely adapted variety of true mountain mahogany. There is no released variety of curl-leaf mountain mahogany. This species is most commonly established with nursery grown plants.

Forage kochia. Photo by Derek Tilley

Syringa vulgaris

Arctostaphylos uva-ursi

Lonicera involucrata



Manzanita, Greenleaf

Greenleaf manzanita is closely related to kinnikinnick and also hybridizes with it. It occurs in California and Oregon, but in the Intermountain region, its range is limited to Utah and portions of Nevada. It is a large spreading shrub reaching 6 feet tall with smooth reddish bark and has white flowers that bloom from April to June. Bees pollinate the flowers by grasping the flower and shaking it by actively beating their wings. The chestnut-brown berries are utilized by bear, deer, other small mammals, and a wide variety of birds. Greenleaf manzanita inhabits well-drained, rocky slopes in association with coniferous forests and high elevation chaparral. It is adapted to medium to coarse, well-drained, acidic soils in open sunny sites receiving 13 to 60 inches annual precipitation. The Lockford, CA Plant Materials Center released 'Altura' in 1989 from populations at higher elevations in the Sierra Mountain Range and may not be suitable for use in the Intermountain West. This species should be established with nursery grown materials.

Mint, Frosted

Poliomintha incana

Philadelphus lewisii

Arctostaphylos patula

Frosted mint is a low growing (up to 20 inches tall) native shrub, very branched with lavender colored flowers that have purple dots on the lower lip. It is commonly found growing on eroded slopes and in sandy soils in Utah, Arizona, New Mexico, and southwestern Colorado. It is adapted to sites receiving 8 or more inches annual precipitation. Nursery produced plants are available commercially.

Mockorange, Lewis' (Syringa)

Lewis' mockorange is a native, loosely branched shrub 3 to 10 feet tall, with showy sweet-scented white flowers. It is the Idaho State flower. Its habitat is mostly in foothills and montane zones in ponderosa pine and Douglas fir forests and in dry, rocky, well drained, moderately shaded, moist canyon bottoms and streamsides. It prefers northern and eastern exposures. Deer and elk utilize it primarily during winter and is not grazed extensively by livestock. This plant requires at least 18 inches annual precipitation. It can be used on upper banks of riparian zones and for landscaping. Two Selected Class Germplasms have been released by Pullman PMC: Colfax (MLRA B9) and St. Maries (MLRA E43). Plant container or bareroot stock. It is not recommended for seeding.

Mockorange, Littleleaf

Philadelphus microphyllus Littleleaf mockorange is native to Utah and western Colorado and noted for its small leaves, fragrant white summer flowers, exfoliating bark and drought tolerance. Mature shrubs are up to 15 feet tall. Littleleaf mockorange is adapted to sites receiving 12 to 20 inches annual precipitation in medium to coarse textured soils. Nursery grown materials are recommended.

Lewis' mockorange. Photo by Derek Tilley

Mule-fat (Seep Willow)

Mule-fat is native to the southwestern states including southern Utah and Colorado. It is a large shrub reaching 10 feet in height, has semi-deciduous willow-like leaves and whitish-yellow flowers blooming from April to October. Deer and elk browse mule-fat and it is considered an important butterfly plant. It occurs in hot, arid climates in dry stream beds and ditch banks in areas receiving 10 to 15 inches annual precipitation. This species can be established using hardwood cuttings or rooted nursery grown plants.

Ninebark

Ninebark is an upright, slow establishing, spreading native shrub that grows to 2 to 7 feet tall. It is most commonly found on dry hillsides, canyons and grasslands on ponderosa pine and Douglas-fir sites and less common on moist slopes and streamsides in mountain brush, aspen, and mixed conifer forests with 18+ inch annual precipitation. It is predominantly found on soils with no exposed rock and sandy loam to silty loam soil textures. It has low to moderate browsing value for livestock and wildlife because more palatable shrubs are commonly associated with it. Dense thickets provide shelter and cover for wildlife, and it is a good pollinator plant. The white to cream colored flowers attract bees, butterflies and flies in May-June. Plant as container or bareroot stock.

Oceanspray

Oceanspray is an upright, arching, moderate establishing, native shrub that grows 3 to 12 feet tall and is common west of the Cascades. Remnant stands occur on higher peaks of Great Basin Mountain ranges. Oceanspray requires least 18

Physocarpus malvaceus

Baccharis salicifolia

Holodiscus discolor

inches annual precipitation and is adapted to coarse, medium and fine textured soils with pH 5.0-7.5 along streambanks, moist forests, cutover timberland, and talus slopes. Palatability for livestock and wildlife is generally considered to be poor but varies with climate and incidence of fire. Oceanspray is considered good wildlife cover and is a good pollinator plant. The cream colored flowers attract bees and butterflies in May-July. Plant as container or bareroot stock.

Oregon-grape (Creeping Barberry)

Oregon-grape is a native, deciduous, evergreen, creeping, shrub with spreading roots and grows 1-2 feet tall. Oregongrape commonly has yellow flowers and blue-black fruit. It is winter-hardy and grows in full sun to semi-shade commonly in forested areas but is not highly competitive. Deer and sometimes elk browse it during the fall and winter. It is adapted to a wide range of soils, but prefers moist, well-drained sites receiving 15 inches or more annual precipitation. It is used in conservation, erosion control, landscaping, and wildlife plantings. Plant seed in the fall to overcome stratification requirements. This species is most commonly established with nursery grown plants. Young seedlings can be transplanted at 1 to 2 years of age.

Peashrub, Siberian

Siberian peashrub is an introduced, very hardy, deciduous, leguminous shrub that grows 6 to 14 feet tall. It has pinnate leaves with up to 18 small leaflets. It is widely adapted and drought and cold tolerant but does not grow well on very wet or very dry sandy soils. It is used extensively in windbreak plantings. It is tolerant of snow loads and performs very well in living snow fence applications. It has good wildlife food and cover values and good pollinator plant values. The showy yellow flowers bloom in early spring and attract bees and bumblebees. Siberian peashrub is a food source for hummingbirds and songbirds use it for nesting. Once established, it can survive in areas with a minimum of 12 inches annual precipitation and will even survive in drier areas with supplemental irrigation. Plant as container or bareroot stock.

Plum, American

American plum is a native, moderately dense, deciduous, somewhat spiny shrub with a round-headed crown that grows 8 to 10 feet tall. It is long-lived, winter hardy, intolerant of shade and drought. It readily sprouts to form dense thickets. It is used in windbreak and riparian plantings. It grows best on deep, moist soils in 20+ inch annual precipitation zones. It has good wildlife browse value and good cover and nesting value for birds. It is considered an excellent pollinator plant for bees and butterflies. The whiteflowers bloom in April-May. Fruits are red to yellow when mature and are used to make preserves and jellies. Plant as container or bareroot stock.

Rabbitbrush, Rubber

Ericameria nauseosa or Chrysothamnus nauseosus Rubber rabbitbrush is a native shrub 1 to 8 feet tall. There is considerable morphological variation in size, stem, leaf, and flower characteristics, and the species has been divided into two subspecies and 22 varieties (ecotypes). Rubber rabbitbrush is a common plant on plains, valleys, and foothills, and grows best in openings within the sagebrush, juniper and ponderosa pine zones in loamy, sandy, gravelly, to clay-alkaline soils. Its yellow flowers bloom in August-October. It is considered an excellent pollinator plant for small bees and butterflies. It vigorously invades disturbed sites such as burned areas, roadcuts, and overgrazed rangelands but gives way to other plants as the plant community matures. It is an excellent plant for controlling erosion because of its deep roots, heavy litter, and ability to establish on severe sites. It is used to seed mining disturbances, roadways and big game ranges. The value of rubber rabbitbrush as browse varies greatly between subspecies and populations. Rubber rabbitbrush has marginal value as forage for all classes of livestock but can be an important browse on depleted rangeland and can be heavily used by wildlife during the winter. It can be difficult to establish by seeding. Full stand seeding rate is 3 lb/ac. This species is most commonly established with nursery grown plants.

Rabbitbrush. Yellow

Yellow rabbitbrush is a native shrub that usually grows from 8 to 39 inches tall. There are several recognized botanical varieties of yellow rabbitbrush which can be distinguished by morphological variation in leaves and stem pubescence, and geographic distribution. It is a common plant on plains, valleys, and foothills in openings within the sagebrush, juniper and ponderosa pine zones in loamy, sandy, gravelly, to clay-alkaline soils and 7 to 24 inches annual precipitation. It is considered an excellent pollinator plant for butterflies. Its yellow flowers bloom in August-October. It vigorously invades disturbed sites such as burned areas and overgrazed rangelands but gives way to other plants as the plant community matures. Green rabbitbrush has deep roots, heavy litter, and ability to establish on severe sites. It is browsed in the fall and winter by livestock and big game. The plants provide cover and nesting habitat for sage-grouse, small birds

Prunus americana

Caragana arborescens

Mahonia repens

Chrvsothamnus viscidiflorus

and rodents. Full stand seeding rate is 3 lb/ac. It can be difficult to establish by seeding. This species is most commonly established with nursery grown plants.

Rose, Woods'

Woods' rose is a long-lived, spreading to erect native shrub that grows 2 to 10 feet tall. Roots are shallow and much branched with plants spreading from rhizomes. Woods' rose is common in well drained loamy to sandy soils on plains, foothills, mountain sites, riparian areas, and along marshes and lake shores. It is tolerant of moderately acid to weakly basic, non-saline soils in 12to 40 inch annual precipitation zones. It can be abundant and aggressive on disturbed soils and abandoned fields with reduced competition. Foliage is moderately palatable to livestock and big game. Woods' rose provides good cover and winter food for birds and small mammals, for erosion control plantings, and as an ornamental. It is considered an excellent pollinator species for bees. Its pink flowers bloom in June-July. Fall seeding with freshly cleaned seed is recommended. Seed requires a cold-moist stratification period to germinate. Full stand seeding rate is 1 lb/ac. Young seedlings can also be transplanted at 1 to 2 years of age.

Sage, Fringed (Prairie Sagewort)

Fringed sage is a native, small shrub (4 to 16 inches tall) with silvery leaves, a pleasant sage odor, small greenish flowers and blooms from July to August. It can be found from Alaska to Texas in all soil types in areas receiving 10+ inches annual precipitation. It provides cover for small animals and provides food for sage grouse, antelope, elk, mountain sheep, mule deer, rabbits, and rodents. It can be established using nursery materials or by seeding. Full stand seeding rate is 0.5 lb/ac.

Sage, Purple (Dorr)

Purple sage is a rounded, compact, native shrub with a moderate growth rate that grows 1 to 3 feet tall. It is considered good wildlife cover, attracts pollinators, and is also used in ornamental plantings. It grows on sandy, rocky soils on dry open slopes, flats and foothills receiving 7 to 15 inches annual precipitation and is found in pinyon-juniper, sagebrush, chaparral, and cool desert shrub habitat. Its purple flowers attract bees, butterflies and moths in May-July. It is undesirable forage to both livestock and wildlife. Full stand seeding rate is 5 lb/ac. Seed can be broadcast planted in a late fall dormant planting. This species is most commonly established with nursery grown plants.

Sage, Russian

Russian sage is an introduced, fragrant (Mint family), upright, half-shrub with a rapid growth rate to 2 to 4 feet tall. It is considered good wildlife cover and its small, purple flowers attract pollinators from July to October. It can be considered for pollinator gardens and hedgerow plantings in our region. It is easy to grow from transplants on well drained soils in full sun in areas receiving 15 to 18 inches annual precipitation. Plants tends to sprawl or flop over in partial shade and as the growing season progresses. This species is most commonly established with nursery grown plants.

Sagebrush, Big

Artemisia tridentata (A. t. tridentata, A. t. vaseyana and A. t. wyomingensis)

Big sagebrush with its 3 major subspecies (Basin, Wyoming and mountain) is a widely occurring, landscape dominating native shrub ranging from 1 to 15 feet tall. The shorter forms generally have several main stems arising from the base; the tall forms often have a single trunk. Big sagebrush grows in a variety of soils on arid plains, valleys, and foothills to mountain slopes in 8 to 18 inch annual precipitation zones. It is frequently associated with shrubs such as shadscale, rubber rabbitbrush, green rabbitbrush, fourwing saltbush, spiny hopsage, gray horsebrush, winterfat, broom snakeweed, antelope bitterbrush, snowberry, and serviceberry. Big sagebrush is one of the more nutritious shrubs on western winter game ranges. Palatability of different populations of this shrub to mule deer, sheep, and other animals varies widely. It is one of the best shrubs available for use in revegetation of depleted winter game ranges in the Intermountain West and is commonly seeded in big game habitat improvement projects. Big sagebrush establishes rapidly from direct broadcast seeding on disturbed surfaces. It is useful for stabilizing washes, gullies, roadcuts, and other raw, exposed sites. Plants can spread by natural seeding and furnish considerable browse soon after seeding. Big sagebrush is aggressive and persistent and sometimes forms closed stands which require control measures to improve vegetative diversity. 'Hobble Creek' is a robust, palatable form of mountain big sagebrush adapted to areas with 14 inches or more annual precipitation. 'Gordon Creek' is a release of Wyoming big sagebrush adapted to 10+ inch annual precipitation zones. Wildland seed harvest is a common practice and Certified Source Identified seed is recommended when using wildland collected seed. Use of freshly harvested seed is also recommended. Recommended full stand seeding rate is 1 lb/ac. Applied rates are typically around 0.025 to 0.1 lb/ac.

Rosa woodsii

Artemisia frigida

Salvia dorrii

Perovskia atriplicifolia

Sagebrush, Black

Black sagebrush is a small spreading, aromatic native shrub commonly 4 to 12 inches tall with a flat-topped crown. It has a dull grayish-tomentose vestiture that causes most populations to appear darker than big sagebrush. It grows in dry, stony, shallow soils often over a caliche layer that receives 6 to 18 inches of annual precipitation. Usually, these soils are calcareous or are derived from limestone parent materials. Individual populations of black sagebrush are differentially palatable to wildlife and livestock. In general, black sagebrush is considered excellent winter forage for sheep, antelope, and deer. It is an aggressive natural spreader from seed and can be easily established by broadcast seeding. Pine Valley Ridge Selected class pre-variety germplasm is the only release. Wildland seed harvest is a common practice and Certified Source Identified seed is recommended when using wildland collected seed. Use of freshly harvested seed is also recommended. Recommended full stand seeding rate is 1 lb/ac. Applied rates are typically around 0.025 to 0.1 lb/ac.

Saltbush, Fourwing

Fourwing saltbush is an upright native shrub from 1 to 8 feet tall depending on site conditions and genotype. It is mostly dioecious (plants that are either pistillate (female) or staminate (male), or very rarely monoecious (female and male flowers on the same plant). The species grows in a variety of soil types from valley bottoms and plains to mountainous areas. It is well suited to deep, well-drained sandy soil, sand dunes, gravelly washes, mesas, ridges, and slopes, but vigorous plants have been found in heavy clays as well and is very tolerant of saline soils. It is frequently found intermixed with numerous shrub and grass species. It is primarily found in 8 to 14 inch annual precipitation zones. Fourwing saltbush is one of the most valuable browse shrubs in arid rangelands because of its abundance, accessibility, palatability, size, evergreen habitat, nutritive value, rate of growth, and large volume of foliage. Its leaves, stems, and utricles provide browse in all seasons. It withstands extremely heavy browsing and often appears to be stimulated by use. This species is also one of the most important shrubs for use in rehabilitation of depleted rangelands and in soil stabilization projects. It can be established by direct seeding and by bare root and container transplanting. Fall seeding results in the best stands. The cultivar 'Rincon' is a variety best adapted to the warmer-southern big sagebrush and juniper zones but also does well in the more mesic portions of salt desert shrub areas. Another cultivar is 'Wytana', a natural hybrid of fourwing saltbush and Gardner saltbush. It is a short and herbaceous type better adapted to the Great Plains and mountain foothills of Idaho, Montana and Wyoming. Wildland seed harvest is a common practice and Certified Source Identified seed is recommended when using wildland collected seed. De-winged seed is recommended if drilling seed to ensure good seed flow through the drill. Full stand seeding rate is 2 lb/ac of de-winged seed.

Saltbush, Gardner

Atriplex gardneri Gardner saltbush is a low growing perennial shrub that is widespread throughout the Intermountain West including salt desert shrublands. It is usually found on saline, fine textured soils in drier sites than sagebrush or fourwing saltbush but may be in association with them and is most common in areas receiving 6 to 12 inches annual precipitation. On adapted sites, this species establishes and grows rapidly where few other species exist. It is sensitive to overgrazing and has disappeared from many sites that historically supported this species. It produces excellent browse in all seasons for wildlife and livestock. Wildland seed harvest is a common practice and Certified Source Identified seed is recommended when using wildland collected seed. Full stand seeding rate is 2 lb/ac. It is best to plant Gardner saltbush in separate rows from other species.

Serviceberry and Utah Serviceberry

Serviceberry is an erect deciduous native shrub 3 to 15 feet tall. It is an important shrub in the juniper zone, less so in the big sagebrush zone, and most productive and common in sloping moist habitats within the ponderosa pine and just below the mixed conifer zone. It prefers areas that receive 14 to 30 inches of annual precipitation. Serviceberry is a valuable browse plant due to its fair to high palatability. Once established, serviceberry withstands very heavy browsing. It is browsed by cattle after mid-summer when the more palatable grasses and forbs have been grazed or have dried up. Big game use it chiefly in the fall and winter. It is considered an excellent pollinator plant with white flowers blooming in May-June. The fleshy fruits are sought by a wide variety of birds and mammals. Serviceberry is also used in windbreaks, streambank/riparian plantings, and as an ornamental. It resprouts following fire. Utah serviceberry (A. utahensis) is a similar species differing in its drier habitat, more pubescence and smaller leaves, and less succulent fruits. Seedlings and young plants grow slowly and can be suppressed by grasses and forbs. Three Selected Class Germplasm of A. alnifolia have been released by Pullman PMC: Okanogan (MLRA B7 and B8); Kendrick (MLRA B9 and B10); and Newport (MLRA E43 and E44). The Upper Colorado Environmental Plant Center released Long Ridge Germplasm (A. utahensis). Should be seeded in the fall to break dormancy and allow seedcoat to soften. Full stand seeding rate is 1 lb/ac. This species is most commonly established with nursery grown plants.

Atriplex canesens

Artemisia nova

Amelanchier alnifolia, A. utahensis

Shadscale

Atriplex confertifolia Shadscale is a small to medium evergreen to partly deciduous shrub, 1 to 3 feet tall. It is adapted to soils with moderate to good drainage and is very tolerant of saline to sodic conditions. It often occurs in the Great Basin and Intermountain West salt desert shrub communities and with sagebrush mixed in bottoms, flats and foothills from 1,500 to 7,500 feet elevation and less than 10 inches annual precipitation. It is highly palatable to livestock and wildlife, particularly during winter grazing periods. Wildland seed harvest is a common practice and Certified Source Identified seed is recommended when using wildland collected seed. Due to the complex mechanisms behind shadscale seed dormancy, revegetation through seeding is usually unsuccessful. Full stand seeding rate is 2 lb/ac. It is best to plant shadscale in separate rows from other species.

Silverberry

Silverberry is a long lived, multi-stemmed, suckering, deciduous, nitrogen-fixing, native shrub 4 to 8 feet tall with an erect habit. New stems are initially light to medium brown in color and become dark gray and remain smooth with age. Leaves are alternate, oval to ovate, entire, and covered on both sides with silvery-white scales, the bottom sometimes with brown spots. The flowers are yellow, trumpet shaped, highly fragrant and bloom in May-June. Fruit is silvery colored and often persists until late December. It is most common in the mountain foothills and well-drained riparian zones of the northern Rocky Mountains receiving 14 inches or more annual precipitation. It tolerates drought, high pH and saline soils. It is sometimes confused with silver buffaloberry and the invasive introduced species Russian olive. Two sourceidentified germplasm, Pondera and Dupuyer Source Identified Germplasm, have been released for use east of the continental divide in Montana. These may also be adapted to mountainous riparian areas west of the continental divide in Idaho. Dupuyer source is recommended for lower, riparian, bottomland sites characterized by high levels of soil moisture and periods of temporary inundation. Pondera source is recommended for upper streambank and flooplain terraces that are well drained, yet with adequate available soil moisture. Both releases have potential applications in streambank stabilization, wildlife habitat and wind windbreak applications. Silverberry can become a serious weed in pastures. Fresh seed germinates readily, but nursery stock planted in the spring is preferred. Young seedlings can be transplanted at 1 to 2 years of age. Recommended full seeding rate is approximately 2 pounds PLS per acre. Not recommended for pure stands.

Snowberry, Common and Mountain

Snowberry is a native, deciduous, 1-5 feet tall, spreading shrub found throughout the western United States. Common snowberry is mostly found in the northern bunchgrass regions and mountain snowberry is most common in the upper sagebrush regions. Snowberry has small pink to white flowers that bloom June-August and showy white berries. The berries contain low concentrations of saponin which are mildly toxic to children. Snowberry is considered an excellent pollinator plant for bees, butterflies and hummingbirds and is also used in wildlife habitat plantings and erosion control plantings along roadways and hillsides. Snowberry resprouts following fire, but mountain snowberry is less fire tolerant and a weaker re-sprouter than common snowberry. Plants are browsed readily by wildlife and sheep but are less desirable to cattle. Snowberry is adapted to a wide range of soils except loose sandy soils and grows well in sun or shade. It is generally found in 14+ inch annual precipitation zones. It commonly forms a monoculture in the moist-dry zone of riparian areas. Pullman PMC released Okanogan Selected Class Germplasm common snowberry. Snowberry can be transplanted, drilled, or broadcast seeded from 0 to 1/2 inch deep, although it is very difficult to germinate because of hard seed coat and embryo dormancy that requires warm stratification. Full stand seeding rate 2 lb/ac. Transplanting 1 to 2 year old seedlings is recommended.

Spiraea, Douglas (Rose)

Douglas spiraea is a native, deciduous shrub 4 to 6 feet tall with upright slender limbs and spreads by suckers to form dense thickets with a rapid growth rate. Tiny, fragrant reddish-pink flowers bloom May-June and form dense elongate clusters at the end of shoots. Douglas spiraea prefers deep gravelly sand to clay loam soils in moist full sun locations. It tolerates flooding and boggy, poorly drained locations in 16+ inch annual precipitation zones. It is considered a good pollinator plant for bees, hummingbirds, and butterflies. It provides good cover for birds and small animals. It is useful for streambank and shoreline stabilization as well as restoration of wetlands. It can spread into adjoining areas, especially on flat moist sites with full sun. Full stand seeding rate is 1 lb/ac. This species is most commonly established with nursery grown plants.

Spiraea, Rock

Rock spiraea is closely related to oceanspray (H. discolor) but is shorter (3 to 9 feet tall). Flowers are numerous, small, creamy-white in color and are insect pollinated. Rock spiraea is adapted to areas receiving 16 to 35 inches annual

Symphoricarpos albus and *S. oreophilus*

Spiraea douglasii

Holodiscus dumosus

Elaeagnus commutata

precipitation and commonly occurs on well-drained, dry to moderately dry sandy or gravelly soils. It is found in a wide array of plant communities including sagebrush, pinyon-juniper, chaparral, and coniferous forest. Palatability and forage value of rock spiraea are low, but it does provide food and cover for small animals and has ornamental value. Nursery grown seedlings are recommended.

Stretchberry

Forestiera pubescens var. pubscens

Stretchberry is a medium to tall, deciduous shrub native to the southwestern United States including Arizona, California, Nevada, New Mexico, Oklahoma, Texas and Utah. It has light green to grayish green leaves, grows 6 to 8 feet tall and is adapted to areas receiving 9 to 24 inches annual precipitation with a minimum 135 day growing season. The plants are dioecious and bloom in early spring. Females produce dark bluish-black berries in the fall. Stretchberry tends to form dense, almost impenetrable hedges. It can be used in windbreaks and wildlife plantings for cover and food. 'Jemez' is a released variety from New Mexico PMC. This species is most commonly established with nursery grown plants.

Sumac. Skunkbush

Rhus trilobata Skunkbush sumac is a native, spreading, deciduous shrub that grows 2 to 7 feet tall with scented leaves and light-yellow flowers that bloom in May-June. It is common on hot, dry, shallow rocky sites, foothills and in well-drained soils with 8 to 18 inches annual precipitation. It grows best on coarse-textured or disturbed soils and somewhat open communities. It is very drought tolerant and has good tolerance to fire and grazing. It is used in windbreaks and riparian plantings, and for wildlife food and cover plantings. Livestock and big game make some use of this shrub as forage. Skunkbush sumac is considered an excellent early pollinator plant for bees. It is an excellent cover species for big game and upland game birds. It is most commonly established with 1 to 2 year old nursery grown seedlings. Establishment is very slow by seed. 'Bighorn' is the only released variety. Seed may require scarification and pre-chilling to improve germination. Full stand seeding rate is 2 lb/ac.

Willow

There are numerous native willows that are suitable for riparian areas, windbreak plantings and pollinator habitat. They come in a variety of growth types from clonal shrubs to large trees. Practically all willow species can be established using hardwood or softwood cuttings with some degree of success. See Technical Notes 32 and 43 for more information.

Winterfat. Photo by Derek Tilley

periods of time (6 months to 2 years) when stored in cool, dry conditions. Seeds require an after-ripening period for maximum germination. Winterfat may be established by direct seeding or by transplanting in 9 inch or greater rainfall areas. Attempts to establish winterfat in lower rainfall zones commonly fail. The upright variety, 'Hatch', is best adapted to southern ranges and produces rapid growth. Bridger, MT PMC released Open Range Selected Class Germplasm for use in the Northern Rocky Mountains and Northern Great Plains. Wildland seed harvest is a common practice and Certified Source Identified seed is recommended when using wildland harvested seed. Full stand seeding rate is 5 lb/ac.





Krascheninnikovia lanata Winterfat Winterfat is an erect or spreading, long-lived, native sub-shrub that shows wide variation in stature from dwarf forms less than 8 inches tall to larger forms up to 4 feet tall. The dwarf forms are herbaceous above with a woody base; and taller forms tend to be woody throughout. Winterfat is widely distributed in arid plant communities of western North America and is most abundant on lower foothills, plains, and valleys with dry saline to alkaline soils that receive 7 to16 inches annual precipitation. Winterfat is a superior nutritious winter browse for livestock and big game. Sheep, cattle, antelope, elk, deer, and rabbits utilize winterfat. Even though it is relatively tolerant to browsing, overgrazing has greatly reduced and even eliminated winterfat in some areas. Winterfat seed maintains viability for relatively short

Salix spp.

Yucca (soapweed)

Yucca spp.

Yucca is native to the Great Plains and southwest and grows 1 to 4 feet tall. Yucca plants are evergreen with long swordshaped leaves and sharp needle ends that radiate from the central base of the plant. It is best adapted to sandy soils and is very drought tolerant (7+ inches annual precipitation). It has an upright growth habit and a slow growth rate. It is considered a fair pollinator species primarily for moths. Its lily-like showy, creamy white flowers bloom in June-July on a flower stalk that grows above the leaves from the center of the plant. The fruit pods are 2 to 3 inches long and 1 to 2 inches wide. Inside the fruit are seeds which are thin, black and coarse. The roots have a woody thick bark covering the outer layer and the core of the root is spongy. This species is most commonly established with nursery grown plants and is used in dry ornamental plantings.

Table 5. Grass characteristics ran	ked by precipitation requirements (lo	w-high).										
									Soi			
Common Name	Scientific name	Origin	Character	Height (in)	Seedling vigor	Longevity	Precip (in)	Fine	Med	Coarse	Wet	pН
Ricegrass, Indian	Achnatherum hymenoides	Ν	Bunch	30	Med.	Long	6-14		Х	Х		6.6-8.6
Three-awn, purple*	Aristida purpurea	Ν	Bunch	30	Med.	Long	6-14		Х	Х		6.5-7.5
Galletta, James'	Pleuraphis jamesii	Ν	Sod	19	Med.	Long	6-18	Х	Х	Х		6.6-8.4
Wildrye, mammoth	Leymus racemosus	Ι	Sod	39	Very low	Long	7-12		Х	Х		6.0-9.0
Dropseed, sand*	Sporobolus cryptandrus	Ν	Bunch	36	Low	Long	7-12		Х	Х		6.6-8.0
Needle and thread	Hesperostipa comata	Ν	Bunch	48	Low	Long	7-16		Х	Х		6.6-8.4
Wildrye, Russian	Psathrostachys juncea	Ι	Bunch	40	Low	Long	8-12	Х	Х			6.5-9.0
Wheatgrass, Snake River	Elymus wawawaiensis	Ν	Bunch	48	Med.	Long	8-13		Х	Х		6.6-8.4
Wheatgrass, Siberian	Agropyron fragile	Ι	Bunch	36	Med.	Long	8-16	Х	Х	Х		5.6-9.0
Needlegrass, Thurber's	Achnatherum thurberianum	Ν	Bunch	24	Low	Long	8-16		Х	Х		6.0-7.5
Wheatgrass, streambank	Elymus lanceolatus	Ν	Sod	32	Med.	Long	8-16	Х	Х			6.6-8.4
Bluegrass, Sandberg	Poa secunda	Ν	Bunch	12	Low - Med.	Long	8-18	Х	Х	Х		6.0-8.0
Squirreltail, bottlebrush*	Elymus elymoides	Ν	Bunch	24	Med.	Long	8-18		Х	Х		6.0-8.4
Wheatgrass, thickspike	Elymus lanceolatus	Ν	Sod	32	Med.	Long	8-18	Х	Х			6.6-8.4
Wildrye, basin	Leymus cinereus	Ν	Bunch	72	Low	Long	8-18		Х	Х		5.6-9.0
Bluegrass, Canby	Poa canbyi	Ν	Bunch	31	Low - Med.	Long	9-15	Х	Х	Х		6.0-8.0
Wheatgrass, crested X	Agropyron cristatum X	I	Bunch	36	Rapid	Long	9-16	Х	Х	Х		6.0-8.0
Wheatgrass, crested	Agropyron desertorum	I	Bunch	36	Rapid	Long	9-16	Х	Х	Х		6.0-8.5
Bluegrass, big	Poa ampla	N	Bunch	48	low- Med.	Medium	9-20	Х	Х			6.0-8.0
Wheatgrass, crested	Agropyron cristatum	I	Bunch	36	Rapid	Long	10-18	Х	Х	Х		6.0-8.5
Wheatgrass, slender*	Elymus trachycaulus	N	Bunch	40	Rapid	Short	10-18	Х	Х			5.6-9.0
Saccaton, alkali	Sporobolus airoides	Ν	Bunch	39	Low - Med.	Long	10-18	Х	Х	Х	Х	6.6-9.0
Bluegrass, Nevada	Poa nevadensis	N	Bunch	39	Low - Med.	Long	10-20		Х	Х		6.0-8.0
Barley, Meadow*	Hordeum brachyantherum	Ν	Bunch	30	MedHigh	Medium	10-20	Х	Х	Х	Х	6.6-8.7

Table 5. Grass characteristics ranked b	oy precipitation requirements (low-	high) (con	t.)									
									Soi	ls		
Common Name	Scientific name	Origin	Character	Height (in)	Seedling vigor	Longevity	Precip (in)	Fine	Med	Coarse	Wet	pН
Wheatgrass, bluebunch	Pseudoroegneria spicata	Ν	Bunch	48	Med.	Long	10-20	Х	Х			6.6-8.4
Bluegrass, mutton*	Poa fendleriana	Ν	Bunch	30	Low - Med.	Long	10-22		Х	Х		6.0-8.0
Wheatgrass, pubescent	Thinopyrum intermedium	Ι	Sod	48	Rapid	Long	11-18	Х	Х	Х		5.6-8.4
Alkaligrass, Nuttall's	Puccinellia nuttalliana	Ν	Bunch	30	Low	Medium	12-16	Х	Х		Х	6.6-9.0
Wheatgrass, intermediate	Thinopyrum intermedium	Ι	Sod	48	Rapid	Long	12-18	Х	Х	Х		5.6-8.4
Wheatgrass, beardless	Pseudoroegneria spicata inerme	Ν	Bunch	48	Med.	Long	12-18	Х	Х	Х		6.4-8.4
Squirreltail, big*	Elymus multisetus	Ν	Bunch	25	Med.	Long	12-20	Х	Х			6.0-8.4
Wheatgrass, western	Pascopyrum smithii	Ν	Sod	36	Med.	Long	12-20	Х	Х			4.5-9.0
Grama, blue	Bouteloua gracilis	Ν	Bunch	12	Med	Long	12-22	Х	Х	Х		6.6-8.4
Fescue, sheep	Festuca ovina	Ι	Bunch	12	Low	Long	12-22	Х	Х			5.5-7.5
Wheatgrass, RS hybrid	Elymus hoffmanii	Ι	Sod	53	Med.	Long	13-30	Х	Х	Х	Х	6.6-8.4
Fescue, Idaho	Festuca idahoensis	Ν	Bunch	12	Very low	Long	14-20	Х	Х			5.6-8.4
Junegrass, prairie	Koeleria macrantha	Ν	Bunch	24	Low - Med.	Medium	14-20		Х	Х		6.0-8.0
Wildrye, altai	Leymus angustus	Ι	Bunch	40	low	Long	14-24	Х	Х			5.9-9.0
Wildrye, manystem	Leymus multicaulis	Ι	Sod	32	Very low	Long	14-24		Х	Х	Х	6.6-9.0
Needlegrass, green	Nassella viridula	Ν	Bunch	36	Low	Long	14-24	Х	Х			6.6-8.4
Brome, meadow	Bromus biebersteinii	Ι	Bunch	48	Medrapid	Long	14-25	Х	Х	Х		6.6-9.0
Fescue, hard	Festuca brevipila	Ι	Bunch	12	Low	Long	14-25		Х	Х		4.5-8.0
Brome, smooth	Bromus inermis	Ι	Sod	48	Very rapid	Long	14-30	Х	Х	Х		5.5-8.0
Wheatgrass, tall	Thinopyrum ponticum	Ι	Bunch	60	Very rapid	Long	14-30	Х	Х	Х	Х	6.6-10.0
Wildrye, Canada	Elymus canadensis	Ν	Bunch	60	Rapid	Short	15-45	Х	Х	Х		5.0-7.9
Needlegrass, Letterman	Achnatherum lettermanii	Ν	Bunch	18	Low	Long	16-24		Х	Х		6.0-7.6
Brome, mountain*	Bromus marginatus	Ν	Bunch	40	Med Rapid	Short	16-25	Х	Х	Х		5.5-8.0
Wildrye, blue*	Elymus glaucus	N	Bunch	60	Med.	Medium	16-60	Х	Х			5.8-8.5

Table 5. Grass characteristics r	anked by precipitation requirements (lo	ow-high) (cor	ıt.)									
									Soi	ls		
Common Name	Scientific name	Origin	Character	Height (in)	Seedling vigor	Longevity	Precip (in)	Fine	Med	Coarse	Wet	рН
Switchgrass	Panicum virgatum	I	Sod	60	Very low	Long	16-60	X	Х	X		4.5-8.0
Orchardgrass	Dactylis glomerata	Ι	Bunch	36	Med.	Long	18-30		Х			5.0-7.5
Bluegrass, Canada	Poa compressa	Ι	Sod	27	Low - Med.	Long	18-45		Х	Х		5.0-7.0
Foxtail, creeping	Alopecurus arundinaceus	Ι	Sod	48	Low	Long	18-55	Х	Х		Х	5.5-8.4
Fescue, tall	Schedonorus arundinaceus	Ι	Bunch	48	Med.	Long	18-55	Х	Х			5.0-9.0
Bentgrass, redtop	Agrostis gigantea	Ι	Sod	48	Low - Med.	Long	18-60	Х	Х		Х	4.5-8.0
Bluejoint	Calamagrostis canadensis	N	Sod	48	Low	Long	18-60	Х	Х		Х	4.5-7.2
Hairgrass, tufted	Deschampsia cespitosa	Ν	Bunch	60	Low	Long	18-60	Х	Х		Х	4.8-7.2
Fescue, red	Festuca rubra	Ι	Sod	39	Low	Long	18-60	Х	Х			5.0-7.5
Timothy	Phleum pratense	Ι	Bunch	40	Med.	Long	18-65	Х	Х			5.0-7.8
Bluegrass, Kentucky	Poa prantensis	Ι	Sod	36	Low - Med.	Long	18-65	Х	Х			5.0-8.4
Ryegrass, perennial	Lolium perenne	Ι	Bunch	24	Very rapid	Short	30-50	Х	Х			5.0-8.0

Table 6. Grass seeding informa	tion							
			Seeds/ft @		Seeding depth	Releases-recommended for the	Avg purity	Avg germ
Common Name	Scientific name	Seeds/lb	1 lb/ac	Drill lb/ac*	(in)	Intermountain West are underlined	(%)**	(%)**
Alkaligrass, Nuttall's	Puccinellia nuttalliana	2,100,000	48	1	0-1/4	common		
Barley, meadow	Hordeum brachyantherum	150,000	3	8	1/4-3/4	common		
Bentgrass, redtop	Agrostis gigantea	4,990,000	115	0.5	0-1/4	'Streaker'	90	85
Bluegrass, big	Poa ampla	925,000	21	2	0-1/4	<u>'Sherman'</u> , Service	90	75
Bluegrass, Canada	Poa compressa	1,600,000	37	2	1/4-1/2	Foothills, 'Rubens', 'Talon	90	75
Bluegrass, Canby	Poa canbyi	925,000	21	2	0-1/4	'Canbar'	90	75
Bluegrass, Kentucky	Poa prantensis	2,200,000	50	2	0-1/4	multiple-turfgrass	90	75
Bluegrass, mutton	Poa fendleriana	890,000	20	2	1/8-1/4	common	90	75
Bluegrass, Nevada	Poa nevadensis	925,000	21	2	0-1/4	<u>Opportunity</u>	90	75
Bluegrass, Sandberg	Poa secunda	1,000,000	23	2	0-1/4	High Plains, Reliable, Mountain Home	90	75
Bluejoint	Calamagrostis canadensis	3,800,000	87	0.5	0-1/4	common		
Brome, meadow	Bromus biebersteinii	93,000	2	10	1/4-1/2	<u>'Cache', 'Regar', 'Paddock', 'Fleet'</u>	95	85
Brome, mountain	Bromus marginatus	80,000	2	10	1/4-1/2	<u>'Bromar', Garnet</u>	90	85
Brome, smooth	Bromus inermis	145,000	3	6	1/4-1/2	'Manchar', 'Lincoln'	90	85
Dropseed, sand	Sporobolus cryptandrus	3,800,000	122	1	0-1/8	common	90	85
Fescue, hard	Festuca brevipila	560000	13	4	0-1/4	<u>'Durar'</u>	95	85
Fescue, Idaho	Festuca idahoensis	450,000	10	4	1/4-1/2	<u>'Nezpurs', 'Winchester',</u> 'Joseph'	90	80
Fescue, red	Festuca rubra	614,000	14	4	0-1/4	multiple-turfgrass	98	80
Fescue, sheep	Festuca ovina	680,000	16	4	0-1/4	<u>'Covar',</u> 'Bighorn'	95	85
Fescue, tall	Schedonorus phoenix	205,000	5	5	1/4-1/2	<u>'Forager', 'Johnstone',</u> ' <u>Tuscanny II</u> ', 'Alta', 'Fawn'	98	85
Foxtail, creeping	Alopecurus arundinaceus	750,000	17	3	1/8-1/4	<u>'Garrison'</u>	80	80
Galletta, James'	Pleuraphis jamesii	270,000	6	4	1/4-1/2	common, 'Viva'		
Grama, blue	Boutelou gracilis	711,000	16	3	1/4-1/2	'Hachita', 'Alma', 'Lovington', Bad River		
Hairgrass, tufted	Deschampsia cespitosa	2,500,000	57	1.5	0-1/4	'Norcoast', 'Nortran', 'Peru Creek' Tillamook, Willamette	80	75

* Listed rates are for drill seeding. For broadcast seeding, critical area planting and irrigated pasture and hay seeding, use 1.5 to 2X the listed rate. ** Average purity and germ are provided as a reference for planners when this information is not listed on the seed tag.

Table 6. Grass seeding informat	ion (cont.)							
Common Name	Scientific name	Seeds/lb	Seeds/ft @ 1 lb/ac	Drill lb/ac*	Seeding depth (in)	Releases-recommended for the Intermountain West are underlined	Avg purity (%)	Avg germ (%)
Junegrass, prairie	Koeleria macrantha	2,135,000	49	1	0-1/8	common	80	75
Needlegrass, green	Nassella viridula	180,000	4	6	1/4-1/2	'Fowler', AC Millard, 'Lodorm', 'Green Stipagrass', 'Cucharas'	80	75
Needlegrass, Letterman	Achnatherum lettermanii	150,000	3	6	1/4-1/2	common	80	75
Needlegrass, Thurber's	Achnatherum thurberianum	180,000	4	6	1/4-1/2	common	80	60
Needle and thread	Hesperostipa comata	115,000	3	6	1/4-1.0	common	80	75
Orchardgrass	Dactylis glomerata	540,000	12	4	1/4-1/2	<u>'Latar', 'Paiute', 'Potomac',</u> 'Hallmark'	90	80
Ricegrass, Indian	Achnatherum hymenoides	162,000	4	8	1/2-3.0	<u>'Nezpar', 'Rimrock', 'Paloma'</u> Ribstone, Star, White River	95	80
Ryegrass, perennial	Lolium perenne	247,000	6	4 (15 forage)	1/2-3/4	multiple-shortlived and high producing	98	90
Sacaton, alkali	Sporobolus airoides	1,700,000	39	1	1/8-1/2	Saltalk, Salado, Vegas	98	80
Squirreltail, big	Elymus multisetus	192,000	4	7	1/4-1/2	Sand Hollow	80	75
Squirreltail, bottlebrush	Elymus elymoides	220,000	5	7	1/4-1/2	Fish Creek, Toe Jam Creek, Rattlesnake, Pueblo, Wapiti, Pleasant Valley, Antelope Creek	80	75
Switchgrass	Panicum virgatum	426,000	10	4	1/4-1/2	'Blackwell', 'Dakotah', 'Forestburg', 'Sunburst'	80	80
Three-awn, purple	Aristida purpurea	250,000	6	4	1/2-1.0	common		
Timothy	Phleum pratense	1,230,000	28	3	1/8-1/4	'Aurora', 'Climax, 'Mohawk' and many others	97	80
Wheatgrass, beardless	Pseudoroegneria spicata inerme	145,000	3	8	1/4-1/2	'Whitmar'	90	85
Wheatgrass, bluebunch	Pseudoroegneria spicata	139,000	3	8	1/4-1/2	Anatone, 'Goldar', 'P-7'	90	85
Wheatgrass, crested	Agropyron cristatum	175,000	4	5	1/4-1/2	'Ephraim', 'Roadcrest', 'Douglas', 'Parkway', 'Ruff'	95	85
Wheatgrass, crested X	Agropyron cristatum X	165,000	4	5	1/4-1/2	<u>'CD-II', 'Hycrest II', 'Hycrest'</u>	95	85
Wheatgrass, crested	Agropyron desertorum	165,000	4	5	1/4-1/2	<u>'Nordan',</u> 'Summit'	95	85
Wheatgrass, intermediate/pubescent	Thinopyrum intermedium	80,000	2	10	1/4-1/2	<u>'Rush', 'Manifest', 'Reliant',</u> , 'Oahe', 'Tegmar', 'Luna', 'Manska', Greenleaf	95	90
Wheatgrass, RS hybrid	Elymus hoffmanii	139,000	3	8	1/4-1/2	'Newhy', 'AC Saltlander'	95	90
Wheatgrass, Siberian	Agropyron fragile	160,000	4	6	1/4-1/2	<u>'Vavilov II'</u> , <u>'Vavilov'</u> , 'Stabilizer'	95	85
Wheatgrass, slender	Elymus trachycaulus	135,000	3	8	1/2-3/4	'First Strike', 'Copperhead', 'Pryor', 'San Luis'	90	85

* Listed rates are for drill seeding. For broadcast seeding, critical area planting and irrigated pasture and hay seeding, use 1.5 to 2X the listed rate. ** Average purity and germ are provided as a reference for planners when this information is not listed on the seed tag.

Table 6. Grass seeding informat	ion (cont.)							
Common Name	Scientific name	Seeds/lb	Seeds/ft @ 1 lb/ac	Drill lb/ac*	Seeding depth (in)	Releases-recommended for the Intermountain West are underlined	Avg purity (%)	Avg germ (%)
Wheatgrass, Snake River	Elymus wawawaiensis	139000	3	8	1/4-1/2	<u>'Discovery', 'Secar'</u>	90	80
Wheatgrass, streambank	Elymus lanceolatus	135,000	3	6	1/4-1/2	<u>'Sodar'</u>	90	85
Wheatgrass, tall	Thinopyrum ponticum	78,000	2	10 (15 saline)	1/2-3/4	<u>'Alkar', ''Jose',</u> 'Platte'	95	90
Wheatgrass, thickspike	Elymus lanceolatus	135,000	3	6	1/4-1/2	'Bannock', 'Critana'	85	90
Wheatgrass, western	Pascopyrum smithii	115,000	3	8	1/4-1/2	'Recovery', 'Rosana', 'Ariba', 'Flintlock', 'Rodan'	85	75
Wildrye, altai	Leymus angustus	73,000	2	12	1/4-1/2	'Mustang', 'Eejay', 'Pearl', 'Prairieland'	80	85
Wildrye, basin	Leymus cinereus	130,000	3	8	1/4-3/4	<u>'Magnar', 'Trailhead', Continental,</u> Washoe	80	85
Wildrye, blue	Elymus glaucus	145,000	3	8	1/4-1/2	Union Flat, White Pass, 'Arlington', 'Elkton'	80	80
Wildrye, Canada	Elymus canadensis	115,000	3	10	1/4-1/2	'Mandan'	80	80
Wildrye, mammoth	Leymus racemosus	55,000	1	15	1/2-3/4	'Volga'	80	65
Wildrye, manystem	Leymus multicaulis	150,000	3	6	0-1/4	<u>'Shoshone'</u>	80	80
Wildrye, Russian	Psathrostachys juncea	170,000	4	6	0-1/4	<u>'Bozoisky II', 'Bozoisky',</u> 'Mankota',	90	80

* Listed rates are for drill seeding. For broadcast seeding, critical area planting and irrigated pasture and hay seeding, use 1.5 to 2X the listed rate.

** Average purity and germ are provided as a reference for planners when this information is not listed on the seed tag

Table 7. Grass-like wetland sj						Rate of	Flood	Recommended
Common Name	Scientific name	Longevity	Vigor	Character	Hydrologic Regime	Spread	Tolerance	planting method
Sedge, water	Carex aquatilis	Long	Rapid	Sod	To 3" depth	Medium	High	Transplants
Sedge, Nebraska	Carex nebrascensis	Long	Rapid	Sod	Seasonally saturated	Medium	High	Transplants
Sedge, beaked	Carex rostrata	Long	Rapid	Sod	Seasonally saturated	Rapid	High	Transplants
Spikerush, creeping	Eleocharis palustris	Long	Rapid	Sod	To 6" depth	Rapid	High	Transplants
Rush, baltic	Juncus balticus	Long	Rapid	Sod	Seasonally saturated	Medium	High	Transplants
Bulrush, hardstem	Schoenoplectus acutus	Long	Rapid	Sod	To 36" depth	Rapid	High	Transplants
Bulrush, alkali	Schoenoplectus maritimus	Long	Rapid	Sod	To 6" depth	Medium	High	Transplants
Threesquare, common	Schoenoplectus pungens	Long	Rapid	Sod	To 6" depth	Rapid	High	Transplants
Cattail	<i>Typha</i> spp.	Long	Rapid	Sod	To 12" depth	Rapid	High	Transplants

		Blo	oom peri	iod								Soils		
Common Name	Scientific name	Early	Mid	Late	Origin	Longevity	Seedling vigor	Character	Height (in)	Precip. (in)	Fine	Med	Coarse	Pollinators
Pea, few flower	Lathyrus pauciflorus	•			N			Vine	8-30	5-14	Х	Х	Х	Bees, butterfly larval host
Globemallow, gooseberry leaf	Sphaeralcea grossulariifolia	•	•		N	Long	Low	Erect	18-36	6-14		Х	Х	Bees
Globemallow, scarlet	Sphaeralcea coccinea				N	Short	Low	Erect	12-18	6-14		Х	Х	Bees
Penstemon, bluestem	Penstemon cyanocaulis	•	•		Ν	Med.	V. Low	Erect	8-18	6-15		Х	Х	Bees
Fleabane, shaggy	Erigeron pumilus		٠		Ν				4-12	6-17		Х	Х	Bees
Tansyaster, Bigelow's	Machaeranthera bigelovii			•	Ν	Short		Erect	12-36	6-18	Х	Х	Х	Bees, butterflies
Prairie clover, Searls'	Dalea searlsiae		•		Ν	Med.	Low	Erect	10-24	7-14		Х	Х	Bees
Blazingstar, smoothstem*	Mentzelia laevicaulis		•	•	Ν	Short	Low	Erect	12-36	7-15		Х	Х	Bees, butterflies, mo
Evening primrose	Oenothera caespitosa				N	Short	High	Prostrate	1-2	7-20		Х	Х	Moths
Penstemon, sharpleaf	Penstemon acuminatus	0	0		Ν	Med.	V. Low	Erect	8-24	8-10+		Х	Х	Bees
Milkvetch, basalt	Astragalus filipes				N	Med.	Low	Erect	12-36	8-12		Х	Х	Bees
Beeflower, yellow*	Cleome lutea	•			Ν	Annual	MedRapid	Erect	24-36	8-12	Х	Х		Bees, wasps, butterf
Paintbrush	Castilleja spp.				N	Short	Low	Erect	6-18	8-15				Bees, hummingbirds
Sunflower, annual*	Helianthus annuus		•	•	Ν	Annual	Medium	Erect	36-120	8-15	Х	Х	Х	Bees, ants
Tansyaster, hoary*	Machaeranthera canescens		•	•	N	Short	Low	Erect	24-36	8-15		Х	Х	Bees, butterflies
Biscuitroot, bigseed	Lomatium macrocarpum	٠	٠		N	Short	Medium	Prostrate	6	8-16			Х	Bees
Biscuitroot, Gray's	Lomatium grayi				Ν	Long	Medium	Erect	6-12	8-16		Х		Bees
Hawksbeard, tapertip, limestone and slender	Crepis acuminata, C. atribarba and C. intermedia		•		N	Long	Low	Erect	10-30	8-20		Х	Х	Bees
Penstemon, scabland	Penstemon deustus				N	Long	Medium	Erect	8-24	8-14		Х		Bees
Pussytoes	Antennaria sp. (rosea)	•			N			Mat	6-12	8-40	Х	Х	Х	Painted lady butterf
Yarrow, western	Achillea millefolium				N	Med.	Low	Erect	6-24	8-60		Х	Х	Butterflies, some be
Balsamroot, Carey's	Balsamorhiza careyana	•			N	Med.	Medium	Erect	24-30	8-20	Х	Х		Bees
Fleabane, Engelmann's	Erigeron engelmannii		•		N			Erect	9-12	8-20	Х	Х	Х	Bees

		Blø	loom perio	lod								Soils		
Common Name	Scientific name	Early	Mid	Late	Origin	Longevity	Seedling vigor	Character	Height (in)	Precip. (in)	Fine	Med	Coarse	Pollinators
Sunflower, prairie	Helianthus petiolaris		•	•	N	Annual	Medium	Erect	10-36	9-18			Х	Bees
Groundsel, multilobed	Packera multilobata	•			Ν	Short	Low	Erect	4-24	9-20		Х	Х	Bees
Sweetclover, white	Melilotus alba				Ι	Short	MedRapid	Erect	12-36	9-20	Х	Х	Х	Bees
Sweetclover, yellow	Melilotus officinalis		•		Ι	Short	MedRapid	Erect	12-36	9-20	Х	Х	Х	Bees
Balsamroot, Hooker's	Balsamorhiza hookeri	•			Ν	Med.	Medium	Erect	12-24	9-20	Х	Х	Х	Bees
Dustymaiden, douglas'	Chaenactis douglasii		٠		N	Short	Medium	Erect	6-25	9-30		Х	Х	Bees
Penstemon, broadleaf	Penstemon angustifolius				Ν	Short	V. Low	Erect	24-36	9-35		Х	Х	Bees, hummingbirds
Penstemon, low	Penstemon humilis	•			N			Erect	4-10	10-16		Х	Х	Bees
Penstemon, Palmer's	Penstemon palmeri	0	•		N	Med.	V. Low	Erect	24-36	10-16		Х	Х	Large bees
Aster, gray	Aster glaucodes		•	•	N	Short	Low	Erect	20-30	10-18		Х	Х	Bees, butterflies
Prairie clover, white	Dalea candida		٢	۲	N	Med.	Medium	Erect	24-36	10-18		Х	Х	Bees
Penstemon, firecracker	Penstemon eatonii				N	Short	V. Low	Erect	12-30	10-18		Х	Х	Bees, wasps, hummingbirds
Phacelia, silverleaf*	Phacelia hastata	•	•		N	Med.	Medium	Decumbent	18-24	10-18		Х	Х	Bees
Sweetvetch	Hedysarum boreale	0			N	Med.	Low	Erect	12-24	10-18	Х	Х	Х	Bees, butterflies
Gumweed, curlycup*	Grindelia squarrosa		•	•	N	Short	Medium	Erect	12-36	10-20	Х	Х	Х	Bees, butterflies
Flax, Lewis	Linum lewisii	•	٢		N	Short	Low-Med.	Erect	12-24	10-20		Х	Х	Bees
Fiddleneck*	Amsinckia spp.	•	•		N	Annual	Medium	Erect	4-24	10-20		Х	Х	Bees
Flax, blue	Linum perenne				Ι	Short	Low-Med.	Erect	12-24	10-20		Х	Х	Bees
Crownbeard, golden	Verbesina encelioides				N		Medium	Erect	16-30	10-20	Х	Х		Butterflies
Sunflower, Common woolly	Eriophyllum lanatum	•	•		N	Med.	Medium	Erect	4-18	10-25		Х	Х	Butterflies, bees, m
Goldenaster, hairy false	Heterotheca villosa		•		N	Short	Medium	Rounded	12-18	10-26		Х	Х	Bees
Pearly everlasting, western	Anaphilis margaritacea				N	Short	Medium	Erect	24-36	10-35		Х		Larval butterfly hosplant
Lupine, silver	Lupinus argenteus				N	Short	High	Erect	18-24	10-45	Х	Х	Х	Bees, bumblebees

Table 8. Forbs listed in ord	er of their precipitation require	ments (lo	w-high)	with pla	ant growth	characterist	ics and pollinat	or informatio	n if known	(cont.)				
		Blo	om peri	od								Soils		
Common Name	Scientific name	Early	Mid	Late	Origin	Longevity	Seedling vigor	Character	Height (in)	Precip. (in)	Fine	Med	Coarse	Pollinators
Vetch, American	Vicia americana	0	•		N	Med.	Low	Spreading	6-12	10-50		Х	Х	Bees
Hawksbeard, largeflower	Crepis occidentalis				Ν	Long	Low	Erect	10-30	12-18	Х	Х	Х	Bees
Agoseris, bigflower	Agoseris grandiflora				Ν	Short	Medium	Erect	4-18	12-20	Х	Х	Х	Bees, butterflies
Biscuitroot, nineleaf	Lomatium triternatum				Ν	Long	Medium	Erect	24-36	12-20			Х	Bees
Penstemon, thickleaf	Penstemon pachyphyllus	•	•		Ν		V. Low	Erect	12-20	12-20		Х		Bees
Mule's ears	Wyethia amplexicaulis				N	Long	Low	Erect	24-30	12-20	Х	Х		Bees, bumblebees, butterflies
Hyssop, mountain giant	Agastache pallidiflora			٠	N				12-30	12-24	Х	Х	Х	Bees
Penstemon, Royal	Penstemon speciosus	٠			N	Med.	V. Low	Erect	12-24	12-24		Х	Х	Bees, moths
Penstemon, sulphur	Penstemon attenuatus				N	Med.	V. Low	Erect	6-36	12-25		Х		Bees
Alfalfa, and yellow blossom alfalfa	Medicago sativa & M. falcata				I	Med.	Medium	Erect	24-36	12-25	Х	Х		Bees
Sagebrush, white	Artemisia ludoviciana				Ν	Short	High	Erect	24-36	12-30		Х	Х	Larval host for butterflies
Sunflower, oneflower	Helianthella uniflora				N	Med.	Medium	Erect	24-36	12-35		Х	Х	Bees, ants
Penstemon, showy	Penstemon spectabilis	٠	٠		Ν			Erect	24-30	12-40		Х	Х	Bees, wasps, hummingbirds
Gilia, scarlet	Ipomopsis aggregata				Ν	Biennial	Low	Erect	12-36	13-40		Х	Х	Hummingbirds, moths
Beeflower, Rocky Mountain*	Cleome serrulata	0	•		N	Annual	MedRapid	Erect	12-72	13-55		Х	Х	Bees, wasps, butterflies
Balsamroot, arrowleaf	Balsamorhiza sagittata				N	Long	V. Low	Erect	12-24	14-18		Х	Х	Bees, butterflies
Prairie clover, Blue Mountain	Dalea ornata				N	Short	Low-Med.	Erect	12-24	14-18	Х	Х		Bees
Prairie clover, purple	Dalea purpurea		•		Ν	Med.	Low	Erect	12-36	14-20	Х	Х		Bees
Biscuitroot, fernleaf	Lomatium dissectum				Ν	Long	Medium	Erect	6-24	14-30		Х		Bees
Biscuitroot, barestem	Lomatium nudicaule				Ν	Long	Low	Erect	8-18	14-30		Х		Bees, butterflies
Balsamroot, cutleaf	Balsamorhiza macrophylla				Ν	Long	V. Low	Erect	12-24	14-40	Х	Х	Х	Bees
Coneflower, purple	Echinacea purpurea		٠		Ν	Med.	Medium	Erect	6-24	14-40	Х	Х	Х	Butterflies, bees
Sainfoin	Onobrychis viciifolia	•	٠		Ι	Med.	Low-Med.	Erect	24-60	14-45		Х	Х	Bees

		Blo	oom peri	od								Soils		
Common Name	Scientific name	Early	Mid	Late	Origin	Longevity	Seedling vigor	Character	Height (in)	Precip. (in)	Fine	Med	Coarse	Pollinators
Aster, western	Symphyotrichum ascendens		0	•	Ν	Med.	Low	Erect	12-40	14-60		Х	Х	Bees
Milkvetch, cicer	Astragalus cicer				I	Long	Low	Erect	12-36	14-60	Х	Х		Bees
Penstemon, Rocky Mountain	Penstemon strictus	٠			Ν	Med.	V. Low	Erect	12-36	15-20	Х	Х		Bees
Burnet, small	Sanguisorba minor				Ι	Med.	Medium	Erect	12-24	15-25	Х	Х		Bees
Crownvetch	Coronilla varia	•			I	Long	Medium	Prostrate	12-24	15-40		Х	Х	Bees
Tansyaster, tansyleaf*	Machaeranthera tanacetifolia				N	Annual	Medium	Erect	6-12	16-24		Х		Bees, butterflies
Goldeneye, showy	Heliomeris multiflora				Ν	Long	Medium	Erect	8-39	16-25		Х	Х	Bees
Penstemon, Venus	Penstemon venustus				Ν	Med.	V. Low	Erect	12-32	16-25	Х	Х		Bees
Milkweed, showy	Asclepias speciosa				N	Long	Medium	Erect	36-48	16-30		Х	Х	Butterflies, beetles, bee
Blanketflower	Gailardia aristata				N	Short	Medium	Erect	12-18	16-30		Х	Х	Bees
Blackeyed Susan	Rudbeckia hirta				Ν	Short	Rapid	Erect	9-36	16-30	Х	Х		Bees, butterflies
Blazingstar, prairie	Liatris pycnostachya		•		Ν	Short	Low	Erect	8-48	16-30	Х	Х	Х	Bees
Aster, grey	Eurybia glauca				Ν	Long	Low	Erect	12-30	16-30	Х	Х	Х	Bees, butterflies
Coneflower, prairie	Ratibida columnifera				Ν	Med.	Medium	Erect	12-18	16-40	Х	Х	Х	Bees
Columbine, Colorado	Aquilegia caerulea				Ν	Short	Medium	Erect	10-30	16-40		Х		Hummingbirds
Goldenrod	Solidago simplex/canadensis				Ν	Long	Medium	Erect	6-36	16-60	Х	Х	Х	Bees, beetles
Fleabane, aspen	Erigeron speciosus				Ν	Med.	Low	Erect	24-36	18-25		Х	Х	Bees, butterflies
Sunflower, maximilian	Helianthus maximiliani				N	Long	High	Erect	36-72	18-25	Х	Х	Х	Bees, butterflies
Penstemon, yellow	Penstemon confertus				Ν	Med.	High	Erect	8-24	18-25		Х		Bees
Blazingstar, dotted	Liatris punctata		0	•	N	Short	Low	Erect	8-48	18-26	Х	Х	Х	Bees, butterflies
Phacelia, silky*	Phacelia sericea		۲		N	Short	Medium	Erect	12-18	18-30				Bees
Evening primrose, common	Oenothera biennis				N	Biennial	Low	Erect	36-72	18-30	Х	Х	Х	Moths
Hyssop, nettleleaf giant	Agastache urticifolia				Ν	Long	Low	Erect	30-36	18-36	Х	Х	Х	Bees
Prairie smoke	Geum triflorum				N	Short	Medium	Erect	6-12	18-40		х		Bumblebees

		Blo	om peri	od								Soils		
Common Name	Scientific name	Early	Mid	Late	Origin	Longevity	Seedling vigor	Character	Height (in)	Precip. (in)	Fine	Med	Coarse	Pollinators
Cinquefoil	Potentilla spp.		•		N	Short	V. Low	Erect	24-36	18-50		Х		Bees
Fireweed*	Chamerion angustifolium		•		Ν	Short	Low	Erect	24-48	18-60	Х	Х		Bees
Clover, alsike	Trifolium hybridum				Ι	Short	Medium	Erect	24-48	18-60	Х	Х		Bees
Clover, white	Trifolium repens				Ι	Short	Medium	Prostrate	3-14	18-70	Х	Х		Bees
Penstemon, Rydberg's	Penstemon rydbergii		•		Ν	Med.	Low	Erect	24-36	20-30	Х	Х		Small bees
Goldenbanner	Thermopsis montana	0			Ν	Med.	Medium	Erect	24-30	20-30		Х	Х	Bees, bumblebees
Trefoil, birdfoot	Lotus corniculatus			-	Ι	Long	Low	Erect	18-36	20-45	Х	Х	Х	Bees
Bee balm (wild bergamot)	Monarda fistulosa				Ν	Med.	Medium	Erect	36-48	20-60	Х	Х		Bees, bumblebees
Iris, blueflag	Iris missouriensis	•			Ν	Short	High	Erect	12-24	24-35	Х	Х	Х	Bees, bumblebees, butterflies
Clover, strawberry	Trifolium fragiferum				Ι	Short	Medium	Erect	8-14	25-59		Х		Bees
Clover, red	Trifolium pratense				Ι	Short	Medium	Erect	7-24	25-65	Х	Х	Х	Bees, butterflies
Milkweed, butterfly	Asclepias tuberosa				Ν	Med.	Low	Erect	12-36	28-45		Х	Х	Butterflies
Cardinalflower	lobelia cardinalis				N	Med.	High	Erect	48-60	28-60		Х		Hummingbirds

Table 9. Forb seeding informat	tion						
Common Name	Scientific name	Seeding depth (in)	Seeds/lb	Drill lb/ac*	Avg. purity (%)**	Avg. germ (%)**	Releases-recommended for the Intermountain West are underlined
Agoseris, bigflower	Agoseris grandiflora	1/8-1/4	274,000	4			common
Alfalfa	Medicago sativa	1/16-1/2	200,000	5	99	85	Multiple varieties, 'Trevois',' Rambler', 'Ranger', 'Spreador, 'Ladak','Nomad'
Alfalfa, yellow blossom	Medicago sativa falcata	1/16-1/2	211,000	5	99	85	Don', Yellowhead, SD201
Aster, gray	Eurybia glauca	0-1/2	800,000	3			common
Aster, western	Symphyotrichum ascendens	0-1/4	2,000,000	1	90	85	common
Balsamroot, arrowleaf	Balsamorhiza sagittata	0-1/4	55,000	18	95	80	common
Balsamroot, Carey's	Balsamorhiza careyana	0-1/4	55,000	18			common
Balsamroot, cutleaf	Balsamorhiza macrophylla	0-1/4	55,000	18			common
Balsamroot, Hooker's	Balsamorhiza hookeri	0-1/4	55,000	18			common
Beeflower, Rocky Mountain	Cleome serrulata	0-1/8	64,000	17			common
Beeflower, yellow	Cleome lutea	0-1/4	101,000	11			common
Bergamot, Wild	Monarda fistulosa	0-1/8	1,300,000	2			common
Biscuitroot, bigseed	Lomatium macrocarpum	1/8-1/2	100,000	11			common
Biscuitroot, fernleaf	Lomatium dissectum	1/8-1/2	45,000	24			common
Biscuitroot, Gray's	Lomatium grayi	1/8-1/2	45,000	24			common
Biscuitroot, nakedstem	Lomatium nudicaule	1/4-1/2	90,000	12			common
Biscuitroot, nineleaf	Lomatium triternatum	1/8-1/2	45,000	24			common
Blackeyed Susan	Rudbeckia hirta	1/8-1/4	1,600,000	1			common
Blanketflower	Gailardia aristata	1/4-1/2	200,000	5			common
Blazingstar, dotted	Liatris punctata	1/8-1/4	139,000	8			common
Blazingstar, prairie	Liatris pycnostachya	1/8-1/4	120,000	9			common
Blazingstar, smoothstem	Mentzelia laevicaulis	1/4-1/2	300,000	4			common
Burnet, small	Sanguisorba minor	1/4-1/2	42,000	26	95	90	<u>'Delar'</u>
Cardinalflower	lobelia cardinalis	0-1/8	11,000,000	0.2			common

* Listed rates are for drill seeding. For broadcast seeding, critical area planting and irrigated pasture and hay seeding, use 1.5 to 2X the listed rate.

** Average purity and germ are provided as a reference for planners when this information is not listed on the seed tag.

Security Common NameSecurity (n)Security (n)Ary: purity (%)Ary: purity (%)Relaxes-ecommanel of the Intermountain West are underlinedCinquefoil, bigflowerPotentilla fissa0.1/81.400,0002commonCinquefoil, bigflowerPotentilla fissa0.1/84.400,0000.5commonCinquefoil, tallPotentilla fissa0.1/84.400,00039.09.000Clover, alskeTrifolium pratense1.8-1/4275,00069.59.00Yenscott', Chesspeak', 'Kenland', commonClover, redTrifolium fragferum1.8-1/4300,00049.59.00Salina', commonClover, whiteTrifolium fragferum1.8-1/4300,0003commoncommonCommine, ColoradoAquilegia carendo0.1/8400,0003commoncommonConditover, puriteRaibida columnigra1.4-1/2740,0003commoncommonConditover, puriteConsiliu varia1.4-1/2140,0003commoncommonConditover, puriteConsoliu varia1.4-1/2140,0003commoncommonConsoliu varia1.4-1/2140,0003commoncommoncommonConsoliu varia1.4-1/2140,0002commoncommonPotendie Goudon0.4/8130,0002commoncommonConsoliu varia0.4/8130,0002commoncommonEvening primoseConsoli	Table 9. Forb seeding informa	ntion (cont.)						
Channeloi Potentilia arguta 0-1/8 4400.000 0.5 common Clover, alsike Trifolium hybridum 1/8-1/4 680.000 3 95 90 'Aurora', 'Dawn', common Clover, red Trifolium pratense 1/8-1/4 275.000 6 95 90 'Pennscott', Chesspeake', 'Kenland', common Clover, red Trifolium repens 1/8-1/4 300.000 4 95 90 'Salina', common Clover, white Trifolium repens 1/8-1/4 800.000 4 99 85 'Ladino', 'New York', common Contendower, paritrie Ratibida columnifera 1/4-1/2 740.000 3 common common Crownbard, golden Verbesina encelioides 366.000 3 common common Crownbard, golden Verbesina encelioides 366.000 3 common common Crownbard, golden Verbesina encelioides 360.000 3 common common Crownbard, golden Verbesina encelioides 360.000 3 common	Common Name	Scientific name	depth	Seeds/lb	Drill lb/ac*		Avg. germ (%)**	
Clover, alske Trifolium hybridum 1/8-1/4 680.000 3 95 90 'Aurora', 'Dawa', common Clover, red Trifolium pratense 1/8-1/4 275.000 6 95 90 'Aurora', 'Dawa', common Clover, strawberry Trifolium fragiferum 1/8-1/4 300.000 4 95 90 'Salina', common Clover, white Trifolium fragiferum 1/8-1/4 800.000 4 99 85 'Ladino', 'New York', common Clower, white Trifolium repens 1/8-1/4 800.000 3 common Coneflower, paritie Ratibida columitiera 1/4-1/2 740,000 3 common Coneflower, paritie Ratibida columitiera 1/4-1/2 740,000 3 common Crownbeard, golden Verbesina encelioides 366,000 3 common common Crownberg Verbesina encelioides 360,000 3 common common Crownberd Cononila varia 1/4-1/2 140,000 2 common	Cinquefoil, bigflower	Potentilla fissa	0-1/8	1,400,000	2			common
Clover, redTrifolium pratense1/8-1/4275,00069590'Pennscot', Chesapeake', 'Kenland', commonClover, strawberryTrifolium praems1/8-1/4300,00049590'Salina', commonClover, whiteTrifolium repens1/8-1/4800,00049985'Ladino', 'New York', commonCoundine, ColoradoAquilegia caerulea0-1/8400,0003commonConeflower, prairieRatibida columnifera1/4-1/2740,0003commonConeflower, purpleEchinacea purpurea1/8-1/4128,0009090'Chemung', Emerald', Penngiff'Crownbeard, goldenVerbesina encelioides366,0003commoncommonCrownberdCoronilla varia1/4-1/2140,00089090'Chemung', Emerald', Penngiff'Dustymalden, douglas'Cheenactis douglasii0-1/8350,0003commoncommonEvening primose, commoOenothera caespitosa0-1/81/300,0002commoncommonFlexedetChamerin angustifolium0-1/8278,00049590'Agpar'FlexedaeDianu levisii0-1/8278,00049590'Appar'FlexedaeDianu levisii0-1/8278,00049590'Appar'Flexedae, asponErigeron speciosus1/8-1/41/90,0001commonFlexbane, shagyErigeron punilus1/8-1/41/80,0001com	Cinquefoil, tall	Potentilla arguta	0-1/8	4,400,000	0.5			common
Clover, strawberry Tifolium fragiferum 1/8-1/4 300,000 4 95 90 'Salina', common Clover, white Tifolium repens 1/8-1/4 800,000 4 99 85 'Ladino', 'New York', common Columbine, Colorado Aquilegia caerulea 0-1/8 400,000 3 common Coneflower, prairie Ratibida columnifera 1/4-1/2 740,000 3 common Coneflower, parpie Echinacea purpurea 1/8-1/4 128,000 9 common Crowbeard, golden Verbesina encelioides 366,000 3 common common Crownbeard, golden Verbesina encelioides 366,000 3 common common Straumiden, donglas' Chaenactis douglasii 0-1/8 350,000 3 common common Evening primrose, common Genothera caespitosa 0-1/8 1,300,000 2 common common Fideleneck Amsinckia spp. 0-1/4 116,000 9 common common Fiax,	Clover, alsike	Trifolium hybridum	1/8-1/4	680,000	3	95	90	'Aurora', 'Dawn', common
Clover, whiteTrifolium repens1/8-1/4800,00049985'Ladino', 'New York', commonColumbine, ColoradoAquilegia caerulea0-1/8400,0003commonConeflower, prairieRatibida columnifera1/4-1/2740,0003commonConeflower, purpleEchinacea purpurea1/8-1/4128,0009commonCrownbeard, goldenVerbesina encelioides366,0003commonCrownectchCoronilla varia1/4-1/2140,00089090'Chemung', Emerald', Penngift'Dustymaiden, donglas'Chaenactis douglasii0-1/8350,0003commoncommonEvening primroseOenothera caespitosa0-1/81,300,0002commoncommonEvening primrose, commonOenothera biennis0-1/81,00,0002commoncommonFideleneckAmsinckia spp.0-1/4116,0009commoncommonFireweedChaencis dougstifolium0-1/86,500,0000.5commoncommonFiax, LewisLimum perenne0-1/8278,00049590Appar'Flashane, aspenErigeron specioaus1/8-1/41,900,0001commonFleabane, ShaggyErigeron multids1/8-1/41,900,0001commonFleabane, ShaggyErigeron multids1/8-1/41,900,0001commonFleabane, ShaggyErigeron punnilus1/8-1/41,800,0001common<	Clover, red	Trifolium pratense	1/8-1/4	275,000	6	95	90	'Pennscott', Chesapeake', 'Kenland', common
Columbine, ColoradoAquilegia caendea0-1/8400,0003commonConeflower, prairieRatibida columnifera1/4-1/2740,0003commonConeflower, purpleEchinacea purpurea1/8-1/4128,0009commonCrownbeard, goldenVerbesina encelioides366,0003commonCrownvetchCoronilla varia1/4-1/2140,00089090'Chemung', 'Emerald', 'Penngift'Dustymaiden, douglas'Chaenactis douglasti0-1/8350,0003commoncommonEvening primroseOenothera caespitosa0-1/81,300,0002commoncommonFiddleneckAmsinckia spp.0-1/81,100,0002commoncommonFireweedChaenerin angustifolium0-1/86,500,0000.5commoncommonFlas, hlueLinum perenne0-1/8278,00049590'Appar'Flas, perenneFrigeron speciosus1/8-1/41,000,0002commoncommonFlashane, aspenErigeron speciosus1/8-1/41,000,0001commoncommonFleabane, ShaggyErigeron multus1/8-1/41,000,0002commoncommonFleabane, ShaggyErigeron punilus1/8-1/41,000,0001commoncommonGenanium, sticky purpleGeranium viscosissimum1/8-1/41,000,0001commoncommonGenanium, sticky purpleGeranium viscosissimum1/8-1/4 </td <td>Clover, strawberry</td> <td>Trifolium fragiferum</td> <td>1/8-1/4</td> <td>300,000</td> <td>4</td> <td>95</td> <td>90</td> <td>'Salina', common</td>	Clover, strawberry	Trifolium fragiferum	1/8-1/4	300,000	4	95	90	'Salina', common
Coneflower, prairieRaibida columnijera1/4-1/2740,0003commonConeflower, purpleEchinacea purpurea1/8-1/4128,0009commonCrownbeard, goldenVerbesina encelioides366,0003commonCrowntechCoronilla varia1/4-1/2140,00089090'Chemung', Emerald', 'Penngift'Dustymaiden, douglas'Chenactis douglasii0-1/8350,0003commonEvening primroseOenothera caespitosa0-1/81,300,0002commonFiedleneckAmsinckia spp.0-1/4116,0009commonFieweedChamerion angustifolium0-1/8278,00049590Appar'Flas, blueLinum perenne0-1/8260,00049590Maple Grove GermplasmFleabane, spenErigeron negelmannii1/8-1/41,900,0001commonFleabane, shagyErigeron negelmannii1/8-1/41,800,0001commonGeranium, sticky purpleGeranium viscosismum1/4-1/255,00020commonGeranium, sticky purpleGeranium viscosismum1/4-1/255,00020commonGeranium, sticky purpleGeranium viscosismum1/4-1/255,00020commonGeranium, sticky purpleGeranium viscosismum1/4-1/255,00020commonGeranium, sticky purpleGeranium viscosismum1/4-1/255,00020commonGundonGundon	Clover, white	Trifolium repens	1/8-1/4	800,000	4	99	85	'Ladino', 'New York', common
Conclower, purpleEchinacea purpurea1/8-1/4128,0009commonCrownbeard, goldenVerbesina encelioides366,0003commonCrownvetchCoronilla varia1/4-1/2140,00089090'Chemug', 'Emerald', 'Penngift'Dustymaiden, douglas'Chaenactis douglasii0-1/8350,0003commonEvening primroseOenothera caespitosa0-1/81,300,0002commonEvening primrose, commonOenothera biennis0-1/81,100,0002commonFiddeneckAmsinckia spp.0-1/4116,0009commonFireweedChamerion angustifolium0-1/86,500,0000.5commonFlax, blueLinum perenne0-1/8278,00049590Maple Grove GermplasmFleabane, aspenErigeron speciosus1/8-1/41,900,0001commonFleabane, SnaggyErigeron numlus1/8-1/41,900,0002commonGeranium, sticky purpleGeranium viscosissimum1/4-1/255,00020commonGeranium, sticky purpleIgenon pursliss0/1/8360,0003common	Columbine, Colorado	Aquilegia caerulea	0-1/8	400,000	3			common
Crownbeard, goldenVerbesina encelicides366,0003commonCrownvetchCoronilla varia1/4-1/2140,00089090'Chemung', Emerald', 'Penngift'Dustymaiden, douglas'Chaenactis douglasii0-1/8350,0003commonEvening primroseOenothera caespitosa0-1/81,300,0002commonEvening primrose, commonOenothera biennis0-1/81,00,0002commonFiddeneckAmsinckia spp.0-1/4116,0009commonFireweedChamerion angustifolium0-1/86,500,0000.5commonFlax, blueLinum perenne0-1/8278,00049590Appac'Flaak, ewisErigeron speciosus1/8-1/41,900,0001commonFleabane, aspenErigeron negelmannii1/8-1/41,800,0001commonGeranium, sticky purpleGeranium viscosisinum1/4-1/25,0003commonGeranium, sticky purpleInponpsis aggregata0-1/8360,0003common	Coneflower, prairie	Ratibida columnifera	1/4-1/2	740,000	3			common
CrownvetchCoronilla varia1/4-1/2140,00089090'Chemung', 'Emerald', 'Penngift'Dustymaiden, douglas'Chaenactis douglasii0-1/8350,0003commonEvening primroseOenothera caespitosa0-1/81,300,0002commonEvening primrose, commonOenothera biennis0-1/81,100,0002commonFiddleneckAmsinckia spp.0-1/4116,0009commonFireweedChamerion angustifolium0-1/86,500,0000.5commonFlax, blueLinum perenne0-1/8278,00049590Maple Grove GermplasmFleabane, aspenErigeron speciosus1/8-1/41,900,0001commonFleabane, shaggyErigeron numlus1/8-1/41,900,0002commonGeranium, sticky purpleGeranium viscosissimum1/4-1/255,0003commonGui, scarletIpomopsis aggregata0-1/8360,0003common	Coneflower, purple	Echinacea purpurea	1/8-1/4	128,000	9			common
Dustymaiden, douglas'Chaenactis douglasii0-1/8350,0003commonEvening primroseOenothera caespitosa0-1/81,300,0002commonEvening primrose, commonOenothera biennis0-1/81,100,0002commonFiddleneckAmsinckia spp.0-1/4116,0009commonFireweedChamerion angustifolium0-1/86,500,0000.5commonFlax, blueLinum perenne0-1/8278,00049590'Appar'Flaabane, aspenErigeron speciosus1/8-1/41,900,0001commonFleabane, shaggyErigeron punilus1/8-1/41,800,0002commonFleabane, shaggyGeranium viscosissimum1/4-1/255,00030commonGeranium, sticky purpleIponopsis aggregata0-1/8360,0003common	Crownbeard, golden	Verbesina encelioides		366,000	3			common
Evening primroseOenothera caespitosa0-1/81,300,0002commonEvening primrose, commonOenothera biennis0-1/81,100,0002commonFiddleneckAmsinckia spp.0-1/4116,0009commonFireweedChanerion angustifolium0-1/86,500,0000.5commonFlax, blueLinum perenne0-1/8278,00049590'Appat'Flax, LewisLinum lewisii0-1/8260,00049590Maple Grove GermplasmFleabane, aspenErigeron speciosus1/8-1/41,900,0001commonFleabane, faggyErigeron punilus1/8-1/41,800,0001commonGeranium, sticky purpleGeranium viscosissimum1/4-1/255,00020commonOutput0-1/8360,0003commoncommon	Crownvetch	Coronilla varia	1/4-1/2	140,000	8	90	90	'Chemung', 'Emerald', 'Penngift'
Evening primrose, common Oenothera biennis 0-/18 1,100,000 2 common Fiddleneck Amsinckia spp. 0-1/4 116,000 9 common Fireweed Chamerion angustifolium 0-1/8 6,500,000 0.5 common Flax, blue Linum perenne 0-1/8 278,000 4 95 90 'Appar' Flax, blue Linum lewisii 0-1/8 260,000 4 95 90 Maple Grove Germplasm Fleabane, aspen Erigeron speciosus 1/8-1/4 1,900,000 1 common Fleabane, Snaggy Erigeron numilus 1/8-1/4 1,000,000 2 common Geranium, sticky purple Geranium viscosissimum 1/8-1/4 1,000,000 1 common Glia, scarlet Ipomopsis aggregata 0-1/8 360,000 3 common	Dustymaiden, douglas'	Chaenactis douglasii	0-1/8	350,000	3			common
FiddleneckAmsinckia spp.0-1/4116,0009commonFireweedChamerion angustifolium0-1/86,500,0000.5commonFlax, blueLinum perenne0-1/8278,00049590'Appar'Flax, LewisLinum lewisii0-1/8260,00049590Maple Grove GermplasmFleabane, aspenErigeron speciosus1/8-1/41,900,0001commonFleabane, Engelmann'sErigeron engelmannii1/8-1/41,000,0002commonFleabane, shaggyGeranium viscosissimum1/4-1/255,00020commonGilia, scarletIpompsis aggregata0-1/8360,00032common	Evening primrose	Oenothera caespitosa	0-1/8	1,300,000	2			common
FireweedChamerion angustifolium0-1/86,500,0000.5commonFlax, blueLinum perenne0-1/8278,00049590'Appar'Flax, LewisLinum lewisii0-1/8260,00049590Maple Grove GermplasmFleabane, aspenErigeron speciosus1/8-1/41,900,0001commonFleabane, ShaggyErigeron negelmannii1/8-1/41,000,0002commonGeranium, sticky purpleGeranium viscosissimum1/4-1/255,00030commonGilia, scarletIpomopsis aggregata0-1/8360,0003common	Evening primrose, common	Oenothera biennis	0-/18	1,100,000	2			common
Flax, blueLinum perenne0-1/8278,00049590'Appar'Flax, LewisLinum lewisii0-1/8260,00049590Maple Grove GermplasmFleabane, aspenErigeron speciosus1/8-1/41,900,0001commonFleabane, Engelmann'sErigeron engelmannii1/8-1/41,000,0002commonFleabane, shaggyErigeron punilus1/8-1/41,800,0001commonGeranium, sticky purpleGeranium viscosissimum1/4-1/255,00020commonGilia, scarletIpompsis aggregata0-1/8360,0003common	Fiddleneck	Amsinckia spp.	0-1/4	116,000	9			common
Flax, LewisLinum lewisii0-1/8260,00049590Maple Grove GermplasmFleabane, aspenErigeron speciosus1/8-1/41,900,0001commonFleabane, Engelmann'sErigeron engelmannii1/8-1/41,000,0002commonFleabane, shaggyErigeron pumilus1/8-1/41,800,0001commonGeranium, sticky purpleGeranium viscosissimum1/4-1/255,00020commonGilia, scarletIpomopsis aggregata0-1/8360,0003common	Fireweed	Chamerion angustifolium	0-1/8	6,500,000	0.5			common
Fleabane, aspenErigeron speciosus1/8-1/41,900,0001commonFleabane, Engelmann'sErigeron engelmannii1/8-1/41,000,0002commonFleabane, shaggyErigeron pumilus1/8-1/41,800,0001commonGeranium, sticky purpleGeranium viscosissinum1/4-1/255,00020commonGilia, scarletIpomopsis aggregata0-1/8360,0003common	Flax, blue	Linum perenne	0-1/8	278,000	4	95	90	<u>'Appar'</u>
Fleabane, Engelmann'sErigeron engelmannii1/8-1/41,000,0002commonFleabane, shaggyErigeron pumilus1/8-1/41,800,0001commonGeranium, sticky purpleGeranium viscosissimum1/4-1/255,00020commonGilia, scarletIpomopsis aggregata0-1/8360,0003common	Flax, Lewis	Linum lewisii	0-1/8	260,000	4	95	90	Maple Grove Germplasm
Fleabane, shaggyErigeron pumilus1/8-1/41,800,0001commonGeranium, sticky purpleGeranium viscosissimum1/4-1/255,00020commonGilia, scarletIpomopsis aggregata0-1/8360,0003common	Fleabane, aspen	Erigeron speciosus	1/8-1/4	1,900,000	1			common
Geranium, sticky purpleGeranium viscosissimum1/4-1/255,00020commonGilia, scarletIpomopsis aggregata0-1/8360,0003common	Fleabane, Engelmann's	Erigeron engelmannii	1/8-1/4	1,000,000	2			common
Gilia, scarletIpomopsis aggregata0-1/8360,0003common	Fleabane, shaggy	Erigeron pumilus	1/8-1/4	1,800,000	1			common
	Geranium, sticky purple	Geranium viscosissimum	1/4-1/2	55,000	20			common
Globemallow Sphaeralcea spp. 1/4-1/2 500,000 2 80 90 common	Gilia, scarlet	Ipomopsis aggregata	0-1/8	360,000	3			common
	Globernallow	Sphaeralcea spp.	1/4-1/2	500,000	2	80	90	common

* Listed rates are for drill seeding. For broadcast seeding, critical area planting and irrigated pasture and hay seeding, use 1.5 to 2X the listed rate. ** Average purity and germ are provided as a reference for planners when this information is not listed on the seed tag.

Table 9. Forb seeding informa	ation (cont.)						
Common Name	Scientific name	Seeding depth (in)	Seeds/lb	Drill lb/ac*	Avg. purity (%)**	Avg. germ (%)**	Releases-recommended for the Intermountain West are underlined
Goldenaster, hairy false	Heterotheca villosa	1/8-1/4	726,000	3			common
Goldenbanner	Thermopsis montana	1/4-1/2	30,600	36			common
Goldeneye, showy	Heliomeris multiflora	1/4-1/2	1,000,000	2			common
Goldenrod	Solidago simplex/canadensis	1/8-1/4	2,000,000	1			common
Groundsel, multilobed	Packera multilobata	0-1/4	900,000	2			common
Gumweed, curlycup	Grindelia squarrosa	0-1/4	400,000	5			common
Hawksbeard, largeflower	Crepis occidentalis	1/4-1/2	105,000	10			common
Hawksbeard, tapertip, slender and limestone	<i>Crepis acuminata, C. atribarba</i> and <i>C. intermedia</i>	1/4-1/2	800,000	3			common
Hyssop, mountain giant	Agastache pallidiflora	0-1/8	1,500,000	1			common
Hyssop, nettleleaf giant	Agastache urticifolia	0-1/8	1,400,000	1			common
Iris, blueflag	Iris missouriensis	1/4-1/2	20,000	54			common
Lupine, silver	Lupinus argenteus	1/4-1/2	15,500	70			common
Milkvetch, basalt	Astragalus filipes	1/4-1/2	120,000	9			<u>NBR-1</u> '
Milkvetch, Canada	Astragalus canadensis	1/4-1/2	270,000	4			common
Milkvetch, cicer	Astragalus cicer	1/4-1/2	130,000	8	95	75	'Lutana', 'Monarch', 'Windsor'
Milkweed, butterfly	Asclepias tuberosa	1/8-1/2	70,000	15			common
Milkweed, showy	Asclepias speciosa	1/8-1/2	72,000	15			common
Mule's ears	Wyethia amplexicaulis	0-1/8	28,000	39			common
Paintbrush	Castilleja spp.	seedlings	N/A	N/A			common
Pea, fewflower	Lathyrus pauciflorus	1/8-1/2	12,500	87			common
Pearly everlasting, western	Anaphilis margaritacea	0-1/8	8,200,000	0.3			common
Penstemon, bluestem	Penstemon cyanocaulis	0-1/8	656,000	3			common
Penstemon, broadleaf	Penstemon angustifolius	0-1/8	313,000	3			common

* Listed rates are for drill seeding. For broadcast seeding, critical area planting and irrigated pasture and hay seeding, use 1.5 to 2X the listed rate.

** Average purity and germ are provided as a reference for planners when this information is not listed on the seed tag.

Table 9. Forb seeding informati	ion (cont.)						
Common Name	Scientific name	Seeding depth (in)	Seeds/lb	Drill lb/ac*	Avg. purity (%)**	Avg. germ (%)**	Releases-recommended for the Intermountain West are underlined
Penstemon, Palmer's	Penstemon palmeri	0-1/8	600,000	2	90	90 tz	'Cedar'
Penstemon, firecracker	Penstemon eatonii	0-1/8	315,000	3	90	90 tz	Richfield
Penstemon, low	Penstemon humilis	0-1/8	952,000	2			common
Penstemon, Rocky Mountain	Penstemon strictus	0-1/8	490,000	3	90	90 tz	<u>'Bandera'</u>
Penstemon, Royal	Penstemon speciosus	0-1/8	400,000	3			common
Penstemon, Rydberg's	Penstemon rydbergii	0-1/8	850,000	3			common
Penstemon, scabland	Penstemon deustus	0-1/8	2,900,000	1			common
Penstemon, sharpleaf	Penstemon acuminatus	0-1/8	400,000	3			common
Penstemon, showy	Penstemon spectabilis	0-1/8	750,000	3			common
Penstemon, sulphur	Penstemon attenuatus	1/8-1/4	850,000	1.5			common
Penstemon, thickleaf	Penstemon pachyphyllus	0-1/8	817,000	3			common
Penstemon, Venus	Penstemon venustus	0-1/8	1,090,000	1	90	90 tz	Clearwater
Penstemon, yellow	Penstemon confertus	1/8-1/4	463,000	2			common
Phacelia, silky	Phacelia sericea	0-1/8	450,000	2			common
Phacelia, silverleaf	Phacelia hastata	1/8-1/4	450,000	2			Stucky Ridge Germplasm
Prairie clover, white	Dalea candida	1/4-1/2	448,000	2			common
Prairie clover, Blue Mountain	Dalea ornata	1/4-1/2	150,000	5			Spectrum Germplasm
Prairie clover, purple	Dalea purpurea	1/4-1/2	317,000	7			'Kaneb', Bismark, Central Iowa
Prairie clover, Searls'	Dalea searlsiae	1/4-1/2	148,000	7			Fanny, Carmel, Bonneville
Prairie smoke	Geum triflorum	1/4-1/2	700,000	3			common
Pussytoes	Antennaria sp. (rosea)	0-1/8	6,600,000	0.3			common
Sagebrush, white	Artemisia ludoviciana	0-1/4	3,000,000	1	75	50-80 TZ	'Summit'
Sainfoin	Onobrychis viciifolia	1/4-3/4	32,400	34			'Delaney', Shoshone, 'Eski', 'Melrose', 'Remo

* Listed rates are for drill seeding. For broadcast seeding, critical area planting and irrigated pasture and hay seeding, use 1.5 to 2X the listed rate.

** Average purity and germ are provided as a reference for planners when this information is not listed on the seed tag.

Table 9. Forb seeding information	tion (cont.)						
Common Name	Scientific name	Seeding depth (in)	Seeds/lb	Drill lb/ac*	Avg. purity (%)**	Avg. germ (%)**	Releases-recommended for the Intermountain West are underlined
Sweetclover, white	Melilotus alba	1/8-1/2	260,000	4	99	85	multiple
Sweetclover, yellow	Melilotus officinalis	1/8-1/2	260,000	4	99	85	multiple
Sweetvetch	Hedysarum boreale	1/4-1/2	46,000	24	95	80	'Timp'
Sunflower, annual	Helianthus annuus	1/4-1/2	80,000	14	90	90	avoid ornamental varieties
Sunflower, Common woolly	Eriophyllum lanatum	1/4-1/2	900,000	2			common
Sunflower, maximilian	Helianthus maximiliani	1/4-1/2	200,000	5			'Prairie Gold', 'Aztec', Medicine Creek
Sunflower, oneflower	Helianthella uniflora	1/8-1/4	41,000	26			common
Sunflower, prairie	Helianthus petiolaris	1/8-1/4	120000	9			common
Tansyaster, Bigelow's	Machaeranthera bigelovii	0-1/8	1,283,000	2			common
Tansyaster, hoary	Machaeranthera canescens	0-1/8	1,300,000	2			common
Tansyaster, tansyleaf	Machaeranthera tanacetifolia	0-1/8	400,000	3			common
Trefoil, birdfoot	Lotus corniculatus	1/8-1/4	370,000	3	98	85	'Norcen', 'Empire', 'Leo', 'Maitland'
Vetch, American	Vicia americana	1.0-2.0	33,000	33			common
Yarrow, western	Achillea millefolium	0-1/8	4,400,000	0.5	90+	85	Eagle, Yakima, Great Northern

* Listed rates are for drill seeding. For broadcast seeding, critical area planting and irrigated pasture and hay seeding, use 1.5 to 2X the listed rate. ** Average purity and germ are provided as a reference for planners when this information is not listed on the seed tag.

			Height		Blo	om peri	od	D		S	oils			
Common Name	Scientific name	Origin	(ft)	Longevity	Early	Mid	Late	Precip. (in)	Fine	Med.	Coarse	Wet	pН	Pollinators
Bitterbrush, Desert	Purshia glandulosa	Ν	5	Med.	•			6-12		Х	х		6.8-8.0	
Shadscale	Atriplex confertifolia	Ν	1-3	Long				6-12	Х	Х	х		7.5-9.0	
Cliffrose, Mexican	Purshia mexicana	Ν	4-10	Long	•			6-12			Х			
Saltbush, Gardner's	Atriplex gardneri	Ν	1.5	Long				6-12	Х	Х	Х		6.6-9.0	
Sagebrush, Black	Artemisia nova	Ν	1	Long				6-18	Х	Х	Х		7.0-8.5	
Sage, Purple (Dorr's)	Salvia dorrii	Ν	1-3	Short	٠	٠		7-15		Х	Х		6.5-8.0	
Winterfat	Krascheninikovia lanata	Ν	1-4	Long				7-16		Х	Х		6.6-8.5	
Rabbitbrush, Yellow*	Chrysothamnus viscidiflorus	Ν	1-3	Long				7-24		Х	Х		7.0-8.5	Butterflies
Rabbitbrush, Rubber*	Ericameria nauseosa	Ν	1-6	Long				7-24	Х	Х	х		6.0-8.0	Butterflies, small bee
Buckwheat, Snow	Eriogonum niveum	Ν	2.5	Med.				7-18		Х	х		6.5-8.0	
Yucca (Soapweed)	Yucca glauca	Ν	1-4	Long				7-12		Х	Х		7.0-8.5	Moths
Mint, Frosted	Poliomintha incana	Ν	2		•	•	•	8-12			Х		6.0-7.5	
Saltbush, Fourwing	Atriplex canescens	Ν	1-8	Long				8-16		Х	Х		6.5-9.5	
Kochia, Forage	Kochia prostrata	Ι	2-3	Long				8-16	Х	Х	Х		7.5-9.0	
Sagebrush, Wyoming big	Artemisia tridentata ssp. wyomingensis	Ν	1-4	Long				8-18	Х	Х	Х		6.0-8.5	
Buckwheat, Sulphurflower	Eriogonum umbellatum	Ν	1-2	Long				8-18		Х	Х		6.5-9.0	Bees, butterflies
Sumac, Skunkbush	Rhus trilobata	Ν	2-7	Long	0			8-18		Х	Х	Х	6.5-8.2	Bees
Apache plume	Fallugia paradoxa	Ν	2-6	Med.				8-20		Х	Х		7.0-8.0	
Sagebrush, Basin big	Artemisia tridentata ssp. tridentata	Ν	5-10	Long				9-15		Х	Х		6.5-8.5	
Stretchberry	Forestiera pubescens var. pubescens	Ν	6-8	Med.				9-24	Х	Х	Х		7.0-8.5	
Mule-fat	Baccharis salicifolia	Ν	10	Short				10-15	Х	Х	Х		7.0-8.5	Butterflies
Bitterbrush, Antelope	Purshia tridentata	N	2-6	Long				10-15		Х	Х		5.6-8.4	Bees, butterflies
Clematis, Western white	Clematis ligusticifolia	N	vine	Long				10-20	Х	Х	Х		5.6-8.4	

Table 10. Shrubs listed in order of their precipitation requirements (low-high) with plant growth characteristics and pollinator information if known (cont.)														
					Blo	om peri	iod			S	oils			
Common Name	Scientific name	Origin	Height (ft)	Longevity	Early	Mid	Late	Precip. (in)	Fine	Med.	Coarse	Wet	рН	Pollinators
Cactus, prickly pear	Opuntia spp.	Ν	2	Med.				10-20	Х	Х	Х		7.0-8.8	Bees, beetles
Sage, Fringed	Artemisia frigida	Ν	0.3-1.3	Short				10-40	Х	Х	Х		7.0-9.0	
Currant, Golden	Ribes aureum	Ν	3-10	Long				12-18		Х		Х	6.0-8.0	Bees, bumblebees
Serviceberry, Utah	Amelanchier utahensis	Ν	3-15	Long	÷	٢		14-30		Х	Х		5.6-8.4	Larval butterfly host plant of butterflies
Mockorange, Littleleaf	Philadelphus microphyllus	Ν	15	Med.				12-20		Х	Х		7.0-8.5	Bees
Buffaloberry, Silver	Shepherdia argentea	Ν	3-20	Long				12-20		Х		Х	5.3-8.0	Bees, butterflies
Buckwheat, Whorled	Eriogonum heracleoides	Ν	2.5	Long				12-25		Х	Х		6.5-9.0	Bees, butterflies
Rose, Wood's	Rosa woodsii	Ν	2-10	Long		٠		12-40		Х	х	Х	5.0-8.0	Bees
Peashrub, Siberian	Caragana arborescens	Ι	6-14	Long				12-50	Х	Х	Х		5.0-8.5	Bees
Dogwood, Redosier	Cornus sericea	Ν	4-10	Long				12-60		Х	х	Х	7.0-8.0	Butterflies
Willow	Salix spp.	Ν	8-60	Long				12-60	Х	Х	х	Х	5.5-7.5	Bees, butterflies
Currant, Wax	Ribes cereum	Ν	3-10	Long				15-35		Х	х	Х	6.5-7.5	
Manzanita, Greenleaf	Arctostaphylos patula	Ν	6	Long				13-60		Х	х		5.5-7.6	Bees
Chokecherry	Prunus virginiana	Ν	12-25	Long				13-60		Х		Х	5.2-8.4	Bees, butterflies
Mahogany, Mountain	Cercocarpus spp.	Ν	10-23	Long				14-24		Х	х		5.5-8.7	Bees
Serviceberry	Amelanchier alnifolia	Ν	3-15	Long	٠	٠		14-30		Х			4.8-8.4	Butterflies, bees
Honeysuckle, Twinberry	Lonicera involucrata	Ν	10-12	Long				14-32	Х	Х			5.5-8.0	Butterflies, bees, hummingbirds
Kinnikinnick	Arctostaphylos uva-ursi	Ν	0.5-1	Long	٠	٠		14-45		Х	Х		5.5-8.0	Butterflies, hummingbirds
Silverberry	Elaeagnus commutata	Ν	4-8	Long				14-45		Х	х	Х	5.0-7.9	Bees
Snowberry	Symphoricarpos spp.	Ν	1-5	Long	۲	٠		14-45	Х	Х	Х	Х	6.0-7.8	Bees, butterflies, hummingbirds
Sage, Russian	Perovskia atriplicifolia	Ι	2-4	Short		•		15-18		Х	Х		6.5-8.5	Bees
Oregon grape	Mahonia repens	Ν	1-2	Long				15-45		Х			5.5-7.5	Bees
Fern bush, Desert sweet	Chamaebatiaria millefolium	Ν	1-6	Med.				15-60		Х	Х		7.0-8.0	Bees

					Blo	om peri	iod			S	oils			
Common Name	Scientific name	Origin	Height (ft)	Longevity	Early	Mid	Late	Precip. (in)	Fine	Med.	Coarse	Wet	рН	Pollinators
Sagebrush, Mountain big	Artemisia tridentata ssp. vaseyana	N	2-4	Long			•	16-25		X	Х		6.0-8.5	
Spiraea, Rock	Holodiscus dumosus	Ν	3-9	Med.				16-35		Х	х		7.0-8.0	
Ceanothus, Snowbrush	Ceanothus velutinus	Ν	2-9	Long				16-40		Х	Х		6.5-8.3	Butterflies
Cherry, Nanking	Prunus tomentosa	Ι	6-10	Med.				16-40		Х	Х		5.7-7.2	
Spiraea, Douglas (Rose)	Spiraea douglasii	Ν	4-6	Long		•		16-50		Х	Х		5.5-7.5	
Hawthorn, Black	Crataegus douglasii	Ν	30	Long				16-60	Х	Х		Х	4.8-7.5	Moths, bees, butterflie
Oceanspray	Holodiscus discolor	Ν	3-12	Long		٠		18-24	Х	Х	Х		6.5-7.5	Bees
Cinquefoil, Shrubby	Dasiphora fruticosa	Ν	1-3	Long				18-25		Х		Х	6.0-8.0	Moths, bees, butterflie
Cotoneaster	Cotoneaster integerrimus	Ι	8-12	Long		٠		18-30		Х			6.8-8.7	
Elderberry, Blue	Sambucus nigra cerulea	Ν	3-13	Med.		٠		18-30		Х	Х	Х	4.9-7.5	
Ceanothus, Redstem	Ceanothus sanguineus	Ν	3-6	Long				18-35		Х	Х		6.5-8.0	
Ninebark	Physocarpus malvaceus	Ν	2-7	Long				18-40	Х	Х	Х		6.0-7.5	
Lilac, Common	Syringa vulgaris	I	6-12	Long		•		18-40	Х	Х	Х		5.8-7.8	Honeybees
Syringa (Lewis Mockorange)	Philadelphus lewisii	Ν	3-10	Long		٠		18-50	Х	Х	Х		7.0-8.0	Bees, butterflies
Plum, American	Prunus americana	N	8-10	Long				20-40		Х	Х		5.0-7.0	Bees, butterflies
Cherry, Western Sand	Prunus pumila	Ν	3-6	Long				20-40		Х	Х		5.3-7.5	Bees, butterflies

Table 11. Shrub planting informati	on				
Common Name	Scientific name	Seeding depth (in)	Seeds/lb	Drill lb/ac	Releases-recommended for the Intermountain West are underlined
Apache plume	Fallugia paradoxa	Seedlings	NA	N/A	common
Bitterbrush, Desert	Purshia glandulosa	Seedlings	NA	N/A	common
Bitterbrush, Antelope	Purshia tridentata	Seedlings	15400	70 or plants	common, Fountain Green, 'Lassen', Maybell
Buckwheat, Snow	Eriogonum niveum	0-1/4	427,000	3 or plants	common, Umatilla
Buckwheat, Sulphurflower	Eriogonum umbellatum	0-1/4	209,000	4 or plants	common
Buckwheat, Whorled	Eriogonum heracleoides	0-1/8	170,000	6	common
Buffaloberry, Silver	Shepherdia argentea	Seedlings	40,000	N/A	common, 'Sakakawea'
Cactus, prickly pear	Opuntia spp.	0-1/8	145,000	8	common
Ceanothus, Redstem	Ceanothus sanguineus	Seedlings	150,000	N/A	common
Ceanothus, Snowbrush	Ceanothus velutinus	Seedlings	94,000	N/A	common
Cinquefoil, Shrubby	Dasiphora fruticosa	Seedlings	1,000,000	N/A	common
Cherry, Nanking	Prunus tomentosa	Seedlings	4,740	N/A	common
Cherry, Western Sand	Prunus pumila	Seedlings	2,920	N/A	common
Chokecherry	Prunus virginiana	Seedlings	4,790	N/A	Schubert'
Clematis, Western white	Clematis ligusticifolia	Seedlings	315,000	N/A	common, 'Trailar'
Cliffrose, Mexican	Purshia mexicana	Seedlings	NA	N/A	common
Cotoneaster	Cotoneaster integerrimus	Seedlings	18,160	N/A	common
Currant, Golden	Ribes aureum	Seedlings	233,000	N/A	common
Currant, Wax	Ribes cereum	Seedlings	251,000	N/A	common
Dogwood, Redosier	Cornus sericea	Seedlings or cuttings	NA	N/A	common, 'Ruby', Harrington, Cheney, Wallowa
Elderberry, Blue	Sambucus nigra cerulea	Seedlings	205,000	N/A	common, 'Blanchard'
Fern bush, Desert sweet	Chamaebatiaria millefolium	0-1/8 or seedlings	144,000	8	common
Hawthorn, Black	Crataegus douglasii	Seedlings	22,600	N/A	common
Honeysuckle, Twinberry	Lonicera involucrata	Seedlings	NA	N/A	common
Kinnikinnick	Arctostaphylos uva-ursi	Seedlings	40,000	N/A	common

Table 11. Shrub planting information	n (cont.)				
Common Name	Scientific name	Seeding depth (in)	Seeds/lb	Drill lb/ac	Releases-recommended for the Intermountain West are underlined
Kochia, Forage	Kochia prostrata	0-1/16	395,000	2 (4 greenstrip)	Immigrant', 'Snowstorm'
Lilac, Common	Syringa vulgaris	Seedlings	90,720	N/A	common
Mahogany, Mountain	Cercocarpus spp.	Seedlings	48,000	N/A	common, 'Montane'
Manzanita, Greenleaf	Arctostaphylos patula	Seedlings	N/A	N/A	common
Mint, Frosted	Poliomintha incana	Seedlings	NA	N/A	common
Mockorange, Littleleaf	Philadelphus microphyllus	Seedlings	NA	N/A	common
Mule-fat	Baccharis salicifolia	cuttings	NA	N/A	common
Ninebark	Physocarpus malvaceus	Seedlings	753,000	N/A	common
Oceanspray	Holodiscus discolor	Seedlings	5,300,000	N/A	common
Oregon grape	Mahonia repens	1/4-1/2 or seedlings	45,000	N/A	common
Peashrub, Siberian	Caragana arborescens	Seedlings	19,000	N/A	common
Plum, American	Prunus americana	Seedlings	870	N/A	common
Rabbitbrush, Rubber	Ericameria nauseosa	0-1/8 or seedlings	693,000	3	common
Rabbitbrush, Yellow	Chrysothamnus viscidiflorus	0-1/8 or seedlings	782,000	3	common
Rose, Woods'	Rosa woodsii	1/2 or seedlings	50,000	1 or plants	common
Sagebrush, Basin big	Artemisia tridentata ssp. tridentata	0-1/8	1,700,000	1	common
Sagebrush, Black	Artemisia nova	0-1/4	950,000	1	common, Pine Valley Ridge selected class
Sagebrush, Mountain big	Artemisia tridentata ssp. vaseyana	0-1/8	1,700,000	1	common,'Hobble Creek'
Sagebrush, Wyoming big	Artemisia tridentata ssp. wyomingensis	0-1/8	1,700,000	1	common, 'Gordon Creek'
Sage, Fringed	Artemisia frigida	0-1/8	4,500,000	0.5	common
Sage, Purple (Dorr's)	Salvia dorrii	1/4-1/2 or seedlings	310,000	5	common
Sage, Russian	Perovskia atriplicifolia	Seedlings	500,000	N/A	common
Saltbush, Fourwing	Atriplex canescens	1/4-3/4	52,000	2	'Wytana', 'Rincon'
Saltbush, Gardner's	Atriplex gardneri	1/4-3/4	114,000	2	common
Shadscale	Atriplex confertifolia	1/4-3/4	64,900	2	common

Table 11. Shrub planting informatio	on (cont.)				
Common Name	Scientific name	Seeding depth (in)	Seeds/lb	Drill lb/ac	Releases-recommended for the Intermountain West are underlined
Serviceberry	Amelanchier alnifolia	Seedlings	82,000	N/A	common, Kendrick, Okanogan, Newport
Serviceberry, Utah	Amelanchier utahensis	Seedlings	25,800	N/A	common, Long Ridge Germplasm
Silverberry	Elaeagnus commutata	Seedlings	3,800	N/A	common, Dupuyer, Pondera sources
Snowberry	Symphoricarpos spp.	Seedlings	76,000	N/A	common, Okanogan
Spiraea, Douglas (Rose)	Spiraea douglasii	Seedlings	1,000,000	N/A	common
Spiraea, Rock	Holodiscus dumosus	Seedlings	5,000,000	N/A	common
Stretchberry	Forestiera pubescens var. pubescens	Seedlings	NA	N/A	common.'Jemez'
Sumac, Skunkbush	Rhus trilobata	Seedlings	20,300	N/A	common, 'Bighorn'
Syringa (Lewis Mockorange)	Philadelphus lewisii	Seedlings	8,000,000	N/A	Colfax, St. Maries
Willow	Salix spp.	Cuttings	NA	N/A	common
Winterfat	Krascheninikovia lanata	0-1/8	123,000	5	Open Range, 'Hatch'
Yucca (Soapweed)	Yucca glauca	Seedlings	24,850	N/A	common