Bulletin of the American Rock Garden Society



Volume 52 Number 4

Fall 1994

Cover: Aster (Macheranthera) coloradoensis with Stachys chrysantha and Damselfly (Enallagma sp.) by Cindy Nelson-Nold of Lakewood, Colorado All Material Copyright © 1994 North American Rock Garden Society

Bulletin of the American Rock Garden Society

Volume 52 Number 4

Fall 1994

Features____

Woody Plants for the Alpine Rock Garden, by Jim Cross	243
Dwarf Shrubs from the Southwest, by Jeff Wagner	253
Hebes, by David Palmer	261
Shrubs for the Southeastern Rock Garden, by Paul Jones	265
Container Alpines: Growing Small Plants in Small Places, by Lawrence B. Thomas	271
Stellar Asters: New Worthies from the West, by Panayoti Kelaidis	287
An Introduction to Japanese Violets, by Kim Blaxland	298
Departments	

Garden Etiquette	293
Plant Portraits	294
Books	305



242 Bulletin of the American Rock Garden Society Vol. 52:4

Woody Plants For the Alpine Rock Garden

by James Cross

Almost any garden, no less the alpine rock garden, needs woody plants to be aesthetically complete. These woody plants provide structure the year around. They add a significant part of the overall texture of the garden. Those that are evergreen add color and interest especially when perennials are out of sight in the winter months. Woody plants are indispensable to the overall impact of the garden on the viewer.

Probably the most common flaw seen in alpine rock gardens is that far too few woody plants are used. Also important is that many of the woody plants that we do use prove to be unsuitable, even though known as dwarfs, because they grow too rapidly, using up more than their intended share of space and becoming out of scale. I consider that plants should provide a minimum of ten years in one location to be considered suitable.

It is not easy for the gardener to locate a good assortment of very slow growing dwarfs. The slower the growth, the less wood can be taken safely for cuttings for production, making it difficult to meet increased demand. Moreover, the slower growth inherent to these plants results in a higher production cost. It is not always possible to obtain the higher selling price needed for a profit, especially from persons who are used to buying perennials, a much quicker, less expensive crop.

The ideal woody plant for the alpine rock garden is, therefore, always going to be scarce and to require more effort on the gardener's part to search for them in odd corners. Supply, in general, will continue to depend on the hobbyist, or rock garden enthusiast who enjoys the challenge of propagation of these wee, woody buns.

Perhaps the NARGS bulletin could help with a section on sources of appropriate woody plants and candidates for planting in the rock garden, some of which have only recently become known. Every little bit of information and demand will help the supply side with its built-in obstacles.

The American Conifer Society has proposed a four part classification of the term "dwarf" based upon average annual rates of growth. It is hoped that, in time, this will be broadly accepted as a universal horticultural standard, which

would greatly lessen confusion and misunderstanding in referring to any specific plant as dwarf.

In this article we are interested only in the two slowest growth categories. First is <u>Miniature</u> (M) with a <u>maximum</u> annual rate of growth of 3". Next in growth is <u>Dwarf</u> (D) with annual growth in the range of 3" to 6". The remaining two classifications of 6" to 12" and over 12" provide no candidates for alpine rock gardens.

There are a couple of procedures to keep in mind in maintaining miniature and dwarf plants in good condition.

Should very strong growth (vigorous and outsized) appear, cut it off at the point of the eruption or origin. Most of these plants originate from witch's brooms and a branch or two will occasionally revert to the form of the original mother plant.

Most plants of normal-sized species grow in a manner that provides ample space among the branches for discarded foliage to fall through the branches and be disposed of in the surrounding soil. Miniatures, especially conifers, have such close spacing between the branches that the discarded foliage tends to accumulate on the branches and, over time, can cause serious damage to large sections of a plant. It is controversial how this comes about, but, whether the result of disease among the damp, rotting debris or from winter damage to wood that is too well protected in the autumn when the wood "hardens" by exposure, damage usually happens just when the tiny plant reaches the size and the shape you had been waiting to see. Spend a little time every year or two in carefully cleaning out this debris—it is good insurance.

Note: Without the willing help of many, especially Ed Rezek of Long Island and Don Howse of Sandy, Oregon, this article would contain a great deal less information.

Drawing by Betty Ann Albert

Jim Cross is proprietor of Environmentals, a wholesale nursery on Long Island. His wife Conni has a separate business designing and installing gardens and is Jim's best customer.

Key to Plant Size:	M=Miniature;	C-DWall	S Kow to Dlant Form.	T more than to the	a hood meight:	2 broad upright;	a irreaust mound.	E crossing:	s creepuig, ε tour correction:	7 invight globe.	 upitgui giobe, nuramid cone. 	o pyraminu come, 0 flat olohe:	10 moning.	of 11 tree form	ir low		ing 15_18"	und in line	ade	npacta'	1			t lime	olor		orowing Very small white
COMMENTS	more adaptable than most	compact	silver underside of needle shows	n n n n n			very slow and dense	tight little bun	compact	tight bun, bright blue foliage	tiny dense bun	deciduous, holds red best of any	Dissectum	deciduous, from witch's broom of 'Bloodgood'	deciditoris, can be graffed high or low	remitres acid soil and moisture	decidinois open irregular reaching 15-18"	"snike heath" nale nink hottle hrush in Iune	tight, better looking in winter shade	slightly faster growing than 'Compacta'	tight silver gray, mauve flower	same as above, prostrate	same as above, irregular shape	requires acid soil, use gypsum not lime	open branching more green in color	silver grav	not 'Nana' which is much faster growing Very small white
SIZE FORM	2	2	7	7	2	7	6	2	6	6	6	10		11	11	9	0 0) (n	ŝ	5	S	4	~	7	7	11
SIZE	M	М	М	M	M	Σ	Μ	М	D	Μ	М	D		D	Q				Σ	Σ	М	D	М	М	M-D	M	Σ
NAME	Abies concolor 'Igel'	" koreana 'Brevifolia'	" " 'Silberperl' ('Silberparl'?	" " 'Silberkugel'	" " 'Silber Mavers'	" " 'Silberzwerg'	" lasiocarpa 'Duflon'	" " 'Lopalpun'	" pinsapo 'Horstmann's Nana'	" procera 'Blaue Hexe'	" ' " 'La Graciosa'	Acer palmatum v. dissectum 'Red Filigree Lace'	1	" " 'Pixie'	" " 'Blood@ood Witch's Broom'	Andromeda nolifolia 'Nana'	Retula alha 'Niene'	Bruckenthalia cniculifolia	Buxus microphulla 'Compacta'	" " "Morris Midget"	Calluna vulgaris 'Dainty Bess Minor'	" " 'Kuphaldti'	" " 'Lyndon Proudly'	" ", "Molecule"	Cedrus deodora 'Hollandia'	" " 'Pvmaea'	Chamaedanhne caluculata (no name)

Woody Plants for the Alpine Rock Garden 245

flower; dead-heading old flowers is important	size of a volleyball in 15 years	very slow tight bun	unusual growth habit	not as hardy as most <i>obtusa</i> selections	gold foliage	quite a number, some named, most good subjects	unusually blue	golden, (='Plumosa Aurea')	silver-blue foliage, (='Squarrosa Pygmaea')	golden foliage	white flecks on small compact plant	starts with juvenile foliage turning to plumose as adult varie-	gated, very slow	Keep in bounds by pruning	same as above	not hardy below 0°F			compact, small upright, proabably same as 'Compressa'	shiny dark foliage, some rose-pink fls. all summer, prostrate	to 1.5'-2', dense spreading, fragrant rosy-purple flower	white flower, very fragrant, prostrate	very compact, neat foliage and form, fragrant purplish-rose fls.	o.k if not below 0°F, 6-8" tall		box huckleberry, requires very acid soil, does not prosper in tufa debris	dense, looks like a conifer, marginal beginning at 5-0°F	very curly leaves, slow, prostrate
1	~	~	S	ю	6	vary	5	~	7	4	7	4		3	С	с	7	6	7	S	Э	S	6	6	ı	n	7	IJ
	M	Μ	M	Μ	D	M	D	М	Σ	D	Μ	Μ		D	D	D	Μ	D	D	Μ	D	М	Μ	D	;	Μ	Μ	M-D
	Chamaecyparis obtusa 'Nana'	" 'Caespitosa'	" 'Green Plate'	" 'Golden Sprite'	" 'Little Markey'	" 'Nana'-types (p. 281)	Chamaecyparis pisifera 'Curly Top'	" " 'Gold Dust'	" ", ", ", ", ", ", ", ", ", ", ", ", ",	" " 'Pincushion'	" "' 'Silver Lode'	" "White Pygmy"		Cotoneaster apiculata 'Tom Thumb'	" adpressa 'Little Gem'	Cotoneaster adpressa 'Cooperi'	Cryptomeria japonica 'Osakatamai'	" 'Tenzan-Sugi'	" " 'Virodo Sugi'	Daphne arbuscula	" 'Napolitana'	" cneorum 'Pygmaea Alba'	" retusa	Euonymus japonica 'Rokujo'		Gayuussacaa pracnycera	Hebe cupressoides 'Nana'	<i>Hedera helix</i> 'Conglomerata'

246 Bulletin of the American Rock Garden Society Vol. 52:4

*All of these hollies were accidentally derived from Dr. Elwin Orton's breeding. All are very small and attractive. They each	s uncertain.	9 chance miniature evergreen of Dr. Orton, fruit o.k.	6 'San Jose' x rugosa		9 Ilex opaca x aquifolium	11 Female, black fruit, small round leaves	9 small leaves and twigs, neat and dainty	11 Male, stronger grower	11 Female, smaller leaves and stature than 'Dwarf Pagoda'	9 smaller than 'Elfin' in ultimate stature	11 unbelieveably small, red fruit in fall and winter, deciduous, a fantastic bonsail		f the from winter damage where Feb. sun hits at sunrise when	frozen in and snow to reflect, but no alternative plants of this	shape are better	1 like 'Compressa' but a bit slower in growth and hardier. Needs lower trial noticed	tonger triat period		4 strong one sided leader (prostrate), can be trained easily to con-	trol	7 very slow and tight. Difficult to propagate. Ideal for rock garden.	5 the slowest of the prostrate junipers. Only looks vigoruous	9 small shiny leaved inhabitor of the N.J. Pine Barrens. Acid soil,	can be sheared with ease and good result	3 from Grandfather Mt. A gem in and out of flower.	7 loose	7 loose	2 spectacular color in winter with or without snow. Seems to be
n Dr. I	emain															212												
ed froi	iness I	Μ	Μ	Μ	Σ	Μ	М	M-D	Μ	M	Μ	Ļ	5			D+		Σ	D		Σ	D	M-D		Μ	D	D	D
All of these hollies were accidentally derive	will fruit under the right conditions. Hardiness remains uncertain.	llex x 'Rock Garden'	" x 1112	" x 627	" × 152	llex crenata 'Dwarf Pagoda'	" " 'Elfin' Č	" " 'Green Dragon'	" 'Jersey Jewel'	" " 'Piccolo'	" serrata 'Kosobai'		Juniperus communis Compressa			" " 'Chrome Run'		" " 'Berkshire' (p. 247)	" " var. jackii		" " Echiniformis	Juniperus horizontalis 'Glomerata'	Leiophyllum buxifolium		" " 'Prostratum'	Larix kaempferi 'Blue Dwarf'	" x eurolepis 'Newport Beauty'	Nandina domestica 'Woods Red'

Woody Plants for the Alpine Rock Garden 247

the hardiest of the colorful dwarf forms	compact. Often confused with P. mariana 'Nana' and others		15" high in 30 years	compact, a little touchy for Picea abies	compact bun	a compact bun	a compact bun	и й и	green and blue mixed		very dense and neat	very dense and neat, more narrow	a bit irregular but neat	a much confused name but the true mariana 'Nana' is a great	reliable plant	silver underside of needle shows	bicolor form, silver underside	bicolor form, silver underside		should show gold color since it is derived from a witch's	broom on the Picea orientalis 'Skylands' ('Aurea Compacta')	compact	blue gray	almost a mat	very dense	compact	dense, almost the same as 'Tenas'	very dense bun	same as 'Papoose'?	needs good ventilation, no flowers, nice foliage color
	С	4	~	7	7	2	2	7	80	4	8	8	2	Ŋ		7	8	8	6	~			Э	S	6	Э	6	6	6	2
	Μ	D	M	M-D	Μ	Μ	M	Μ	D	Μ	Μ	М	Μ	M-D		Μ	Σ	M	Μ	D			Μ	D	Μ	Μ	Х	Μ	Μ	Μ
	Picea abies 'Echiniformis'	" " 'Globosa'	" " 'Humilis'	" " 'Little Gem'	" " 'Pusch'	" " 'Saint James'	" " 'Wagneri'	" " 'Witches' Brood'	" glauca 'Arneson's Blue Variegated'	" '' 'Cecilia'	" " 'Gnom' (p. 284)	" " 'Jean's Dilly'	" " 'Little Globe'	Picea mariana 'Nana'		Picea omorika 'Silberzwerg'	" " 'Pimoko'	" omorika 'Hexenbesen'	" orientalis 'Mt. Vernon'	", ", ", ", ", ", ", ", ", ", ", ", ", "		Picea pungens 'Gotelli's Broom'	" " 'Jean Iseli'	" '' 'Kellerman's Blue Cameo'	" " 'Mrs. Cesarini'	" "Yvette'	Picea sitchensis 'Papoose'	" " 'Sugarloaf'	" " 'Tenas'	Pieris japonica 'Bisbee Dwarf'

248 Bulletin of the American Rock Garden Society Vol. 52:4

a nice minature <i>Pieris</i> with white flowers	most dwarf of all pines	dense	compact slow				compact slow	can be restrained with pruning of selected branches and candeling	very short needles, very slow and upright	irregular globe	variegated(Dragon Eye) form	variegated	one of the many dense dwarf globes	probably smallest of this type	soft, compact		compact flat globe	good compact low globe	compact gray-green	dense long needled mound	very dense globe	w, unnamed candidates	small leaves, dark purple flower	6 low spreader, shade and sun, pink in bud with white fls.	sun or shade, pink mid-June	many raised from seed, look for runts whose foliage is healthy,	these can be very slow, pink bud, white flower	(type) very dwarf and slow, for shade	
L 0	იო	5	4	б	4	4	б	7	7	7	11	11	6	6	6	6	6	6	8	ю	7	n for nev	ю	M	З	ю		ŝ	
Хc	Σ	D	D	Μ	D	D	M	M-D	Μ	M	M-D	D	M	M	D	D	D	D	M	M	M	ur eyes oper	W	iy Gee'	W	Μ		W	
" " 'Bonzai'	r nus urisiuu Jiterwood Compact "echinata 'Paradekissen'	" leucodermis 'Schmidtii'	" mugo 'Ironside'	" " 'Mitsch Mini'	,sdoW, ,, ,,	" " 'Paul's Dwarf'	" " 'Valley Cushion'	" parviflora 'Adcock's Dwarf'	" " sdlg. #1 & #2	" " 'Hagoromo'	" " 'Ogon Janome'	" " " 'Tani Mano Uki'	" strobus 'Greg'	" " 'Horsford'	" " 'Minuta'	" " 'Sea Urchin'	" sylvestris 'Saxatalis' (p. 282)	" " 'Nana Compacta'	" " 'Pixie'	" 'Repens'	Pseudotsuga menziesii 'Idaho Gem'	Rhododendron-small leaf forms-keep your eyes open for new, unnamed candidates	" fastigiatum	keiskei 'Yaku Fairy' x racemosum 'Ginny Gee'	" ferrugineum	" yakushimanum		" keiskei 'Yaku Fairy'	

Woody Plants for the Alpine Rock Garden 249


salmon pink , very compact hot pink flower, compact	white flower, open	white flower, compact	lavender, more open	Salix—the dwarf alpine willows vary greatly in rate of growth which in turn varies considerably with the differences in the soil	and moisture. Most of them can be used if they are confined	with perhaps two prunings a season. There are numeruous	names, most are creeping mats. <i>Kock Garaening</i> 115ts 5. <i>nerbacea</i> , S. <i>nivalis</i> , S. <i>reticulata</i> , and S. <i>retusa</i> .	also known as 'Crispafolia', compact, small leaves, flowers	rose-crimson, can easily be kept in bounds by shearing	on upper edge of allowed range		technically not a woody plant, but otherwise fits the job specifi-	cations well. Compact dense, hardiness?—at least to 0°F	deciduous, good in wet location		all plants encountered under this name have been too fast	growing. I include 'Tiny Tim' because descriptions suggest a	much smaller plant is out there somewhere	formerly Woods #2	very slow, all Tsuga good in shade	dense, neat, one of the best	tight globe	especially small and dainty	dense neat globe	formly Woods #11	especially small and dainty
6 N	4	6	4	of growt				2		8	8	6		4	7	7			С	С	2	7	7	4	З	4
МЦ	D	Μ	D	in rate of				D		D	D	M		D	D	M			M	Σ	M	Σ	Σ	Σ	M	Μ
Azalea types Rhododendron x 'Kozan' (Rokosan) " x 'Chinsei' (Chinsayi)	" x 'Linwood Hardy Gardenia'	" × 'White Nymph'	Rhododendron kiusianum 'Multiflorum'	Salix—the dwarf alpine willows vary greatly				<i>Spiraea japonica '</i> Bullata'		Sciadopitys verticillata 'Picola'	", " 'Pygmy'	Scleranthus uniflorus		Taxodium distichum 'Secrest'	Taxus baccata 'Green Diamond'	Thuja occidentalis 'Tiny Tim'			Tsuga canadensis 'Aurora'	" " 'Cloud Prune'	" " 'Essex'	" " 'Jacqueline Verkade'	" " 'Little Joe'	" " 'Minuta'	" " 'Mollala'	" " 'Petite'

250 Bulletin of the American Rock Garden Society Vol. 52:4

does well in the East	deciduous, only dwarf elm which stays very small, a delight!	cowberry—all 3 are stoloniferus spreaders	small leaf, hardier (Mt. Cranberry)	very small leaves, excellent small spreader	
9	11	S	ŝ	Ŋ	
M	Μ	Μ	Μ	M	
caroliniana 'Elizabeth'	<i>parviflora</i> 'Hokkaido'	ium vitis-idaea	" " 'Minus'	" " 'Microminus'	
"	Ullmus	Vaccini			

As a starting point in the search for slower growing woody plants is the following partial list of potential suppliers. All of these nurseries sell at retail and most of them also take mail orders:

Bethlehem Nursery 66 Jackson Lane, Box 116, Bethlehem , CT 06751 Coenosium Gardens Box 847, Sandy, OR 97055 Collectors Nursery 16804 N.E. 102 Ave., Battle Ground, WA 98684 Girards Box 428, Geneva, Ohio 44041 Olivers Nursery 1159 Bronson Rd., Fairfield, CT 06430 Porterhowse Farms 413705 East Thomas Rd. Sandy, OR 97055 Raraflora 16 Beverly Drive, Kinthersville, PA 18930 Rich's Foxwillow Pines 11618 McConnell Rd., Woodstock, IL 60098 Rich's Foxwillow Pines 11618 McConnell Rd., Woodstock, IL 60098 Rich's Foxwillow Pines 11618 McConnell Rd., Woodstock, IL 60098 Rich's Forwillow Pines 11618 McConnell Rd., Woodstock, IL 60098 Rich's Forwillow Pines 11618 McConnell Rd., Woodstock, IL 60098 Rich's Forwillow Pines 11618 McConnell Rd., Woodstock, IL 60098 Rich's Forwillow Pines 11618 McConnell Rd., Woodstock, IL 60098 Rich's Forwillow Pines 11618 McConnell Rd., Woodstock, IL 60098 Rich's Forwillow Pines 11618 McConnell Rd., Woodstock, IL 60098 Rich's Forwillow Pines 11618 McConnell Rd., Woodstock, IL 60098 Rich's Forwillow Pines 11618 McConnell Rd., Woodstock, IL 60098 Rich's Forwillow Pines 11618 McConnell Rd., Woodstock, IL 60098 Rich's Forwillow Pines 11618 McConnell Rd., Woodstock, IL 60098 Rich's Forwillow Pines 11618 McConnell Rd., Woodstock, IL 60098 Rich's Forwillow Pines 11618 McConnell Rd., Woodstock, IL 60098 Rich's Forwillow Pines 11618 McConnell Rd., Woodstock, IL 60098 Rich's Forwillow Pines 1063 Barn Hill Rd., Monroe, CT 06468 Washington Evergreen Nursery Box 388 AC, Leicester, NC 28748



Arctostaphylos x nevadensis

Western Natives: Shrubs for the Rock Garden

by Jeffrey Wagner_

Jardening is very much tied to fashions that sweep through the horticultural world like summer breezes. Annuals are the most sensitive barometer for this behavior, as are popular genera such as roses, lilacs, rhododendrons, daffodils, etc. Oftentimes this type of gardening after a fashion or a particular interest is a beginner's window to the plant world, and it always has a place in amenity collections of one kind or another, be it botanic gardens or public plantings. There is even an art to "getting it right," which can reach a high level of tastefulness and polish through working with colors and blooming times, or with designs drawn in annuals. When I was an intern at Kew Botanic Gardens, people came worshipfully up to the Broadwalk from halfway around the world to see the annual displays, which were never the same two years running. Being an admirer of Rhododendron, and a member of the society dedicated to that genus, I have seen many gardens given wholly up to rhododendrons, to the exclusion of nearly everything, save a few other "tolerable" Ericaceae. This can be a very effective way of both maintaining

a garden, and for showing off the individual plants. As one wanders through such a collection in the spring Nepalese forests full of dazzling shrubs and trees or the Tibetan heath easily come to mind.

For me, ever since I saw some of the famous woodland and geographical gardens of Europe, and a number of incredibly well done private collections, in particular in Sweden, as well as the Berry Botanic Garden in Portland, Oregon, and the Rock Alpine Garden at Denver Botanic Gardens, I have delighted in a more "ecological" approach to gardening. By that I mean a garden that is assembled and that functions as a more or less naturally occurring plant community-one that has a life and rhythm of its own and that blends in with the surrounding landscape. Such a garden is a community of all kinds of plants living together-from annuals and biennials to perennials and shrubs and trees. There may be an emphasis on particular groups, but it is never done to the exclusion of the others. The Rock Alpine Garden of Denver is a very good example of this. Although alpines are the main attraction, it

becomes apparent that they grow together with a very wide range of woody plants, the majority of them shrubs or small trees, and that it would be a very different garden indeed without them. This is done so masterfully that even in this very small space, one only gradually becomes aware of the wealth of woody plants thriving in the midst of a premiere alpine garden.

There is such a diversity of woody plants, particularly native woody plants, that it seems a shame to exclude them from the rock garden. They are hardy, dependable, durable, easily cultivated, long-lived, interesting and beautiful the year round, and they complete a garden in a way that monoculture cannot. The room that woody plants create, their quiet, unfolding life, and the beauty of leaf and bud and flower is distinct from anything an herbaceous plant can provide. Many are perfectly sized to smaller gardens and can be shaped or moved easily when required. A fine array of shrubs and smaller trees is available in the nursery trade that would be appropriate to any garden. Here, however, I would like to point to a few of the exciting, little-tried shrubs that are gaining a foothold in some parts of the country, and that are being grown by a few nurserymen and amateurs. There is a surprising reservoir of remarkably hardy populations of plants growing at middle to higher elevations (5,000'-12,000') throughout mountainous western North America, and although they are known, they are rarely used in horticulture. That is unfortunate.

Philadelphus microphyllus

This is a wonderfully diminutive mock orange with a large range in the western states. First described by Asa Gray, it grows from 2'-6' and has a galaxy of starry white flowers in June that make this shrub a wonderful addition to the garden. Its stature, too, lets it fit into almost any garden, unlike its gargantuan, pedigreed cousins and foreign relatives in the same genus. Its structure of intricately branching, pale to golden yellow shoots give it a pleasing form during the winter after the yellow or red fall leaves are gone. *Philadelphus microphyllus* is extremely drought tolerant and easily propagated from seed or cuttings.

Petrophytum caespitosum

Growing along with Philadelphus microphyllus in rimrock areas, and especially in dolomitic or calcareous cliffs, is a wonderful little plant, the rock spiraea. I first saw it as cuttings in a bag at the nursery. The proprietor's description of how it clung and draped over Glenwood Canyon's rock walls, next to the river, was fascinating. We successfully rooted cuttings at summer's end under mist and plastic, and had plants filling 2" pots by the following summer. It was not until then that I actually saw the plant both as herbarium specimens and growing in tiny cracks of some immense dolomite cliffs that form the canyon around Rifle Creek in Colorado. It spills out of the cracks, growing in whatever mulch that accumulates around the woody crown, and what little soil and moisture there is in the rock face. The shoots slither stiffly about, raising flat mounds of small spathulate, pilose leaves. Sometime during July the tiny creamy flowers are borne aloft in spikelike panicles that are from 2"-4" high. The whole appearance conjures an elfin world among towering cliffs of mystical proportions. This plant would be well worth trying in almost any rock garden. It has an immense range-from southwest Texas, western Colorado,

254 Bulletin of the American Rock Garden Society Vol. 52:4

across Utah and Nevada, north through Idaho and into Washington, Oregon and California. To see specimens in the herbarium is a treat—they vary quite a bit. In some localities they are reported to make mats that cover considerable areas.

Manzanitas

Allan Taylor, who gardens in Boulder, Colorado, ranges all over the West in search of plant material to introduce into horticulture. An expert dendrologist and a good plantsman, he has followed several genera over many years, and made excellent selections of Pinus contorta, Chilopsis linearis, Juniperus, Quercus, Arctostaphylos, and many more. He is primarily concerned with gardening in the cool, dry climate along the Front Range of the Colorado Rockies, but many of his selections are adaptable to more distant climates that are not excessively wet or colder than USDA zones 3 or 4. Taylor has collected several taxa that are perfectly adaptable to cultivation. Of these, members of the genus Arctostaphylos are prominent and very promising plants in the garden, especially for drier climates that let the plants rest when they are dormant in the winter.

In the Savill-Valley gardens at Windsor, England, there was a magnificent plant of the green manzanita, Arctostaphylos patula for many years. It finally succumbed to the harsh winter of 1986, but until then its rich burgundy-red burnished trunks, the diameter of muscular legs, bore the large, dark green, beaver-tail leaves, and long pearl-strings of white, urceolate flowers aloft for decades. I knew that this plant was from California, but I never even dreamed of seeing it again outside of its native state, or in any but the most blessed of gardens. To my surprise I found it again in

Boulder and other Colorado gardens in a shorter form, A. patula var. coloradoensis. Allan Taylor and others have collected cuttings of this taxon from various places in the Colorado Plateau from sites between 5,000'-8,000' in elevation over the course of many years. and have proven it hardy to 25°F below zero. This population of plants is a remarkable disjunct of what was probably once a continuous distribution. Now, Utah, Nevada, and Arizona are the main extensions of its range outside of California. Yet here on the Uncompaghre Plateau, and a few other places in the state, it thrives and mixes in the open in the glades between ponderosas and pinyons, with A. nevadensis and A. uva-ursi. There are many attractive hybrids showing more or less of each species' influence. Some are prostrate; others more upright and scrambling; others open upright to fastigate. There are specimens of every conceivable combination between the three manzanita species populating these glades. There are some very good, densely growing forms of the pinemat manzanita and patula hybrids which grow either prostrate as kinnikinnik, or to 3' and have its wonderful cinnamon red bark and reddish fruits. I have seen a patula hybrid of this plant effectively covering up to several hundred square feet under a huge cottonwood in a Denver garden. Not only does this planting leave no space for weeds, but its billowy, fresh green appearance lends a very clean air to the whole spacemuch more so than a busy, crowded perennial bed or the usual somber ivy or scraggly Nummularia would have.

Allan's selections of forms of the greenleaf manzanita are stiffer and more upright that the pinemat manzanita, and are quite elegant plants. They make a rounded shrub of anywhere from 1'-3' high that is very com-

pact and attractive at all seasons of the year. They are sturdy, frost and heat hardy. Their large, thick, leathery leaves held around the sinuous branches look for all the world like so many attendant servants fanning their silky smooth, richly dark-complexioned mistress. The flowers are, depending on their ancestry, either red, rose, pink, or white, and are borne in early spring, either before winter has quit the stage, or with warmer weather in April. The fruits, only borne within the good company of other manzanitas, are either red or brownish red.

In addition to these selections, Allan has forms and patula hybrids with other species such as Arctostaphylos pringlei and A. pungens. Some hybrids have grayer or bluer leaves, or more orange, or darker, fascinating shades of bark-from dark mahogany-purple to rich brown. These plants all thrive in a neutral to slightly acid, well-drained soil, in full sun to light shade. They are also remarkably drought tolerant. They would undoubtedly struggle in areas that are too humid, or lacking a consistent snow cover or other protection from bare frost periods or direct winter sun in freezing temperatures. But given their performance so far in the Front Range of the Rockies, they are worth trying on a much larger scale.

Propagation requires attention to proper conditions during the rooting phase of cuttings; a few nurserymen and women have achieved consistently good results. The key to success seems to be collection of cuttings at the right time, and a barely moist, indeed nearly dry, rooting medium. An excess of moisture during this phase, more than at any other time during its life span, spells doom for the plant. Mildew, too, carries it off in a trice.

This is only a very short list of a few shrubs that will add immeasurably to the diversity, distinctiveness, and interest in a rock garden. There are many more that are either drought tolerant, cold hardy, colorful, diminutive, and unusual-unusual only because they are untried on a greater scale. Shrubs are a natural part of many ecosystems, and their absence in the garden, unless planned and deliberate, leaves something wanting. When one sees them both in the wild and in the wellmade garden, one appreciates them all the more.

Drawing by Rebecca Day-Skowron

Jeff Wagner is a nurseryman trained in Denmark and Sweden, with a particular interest in dendrology and alpines of the Northern Hemisphere.




Hebe species, Cobb Valley, New Zealand

Larry Korn

Hebe ochracea (p. 263)

David Palmer






Hebe odora, Mt. Lyford, New Zealand

Larry Korn

Hebe 'Pagei' (p. 263)

Panayoti Kelaidis




258 Bulletin of the American Rock Garden Society Vol. 52:3



Foreground, Juniperus squamata, Origanum vulgare 'Aureum', Hebe 'Youngii' (p. 263), Hebe pinguifolia (p. 263); background, Hebe 'Anomala', Salvia officinalis 'Icterina'

Hebe Emerald Green' (syn. H. 'McKeani', p. 263)

photos, David Palmer





Hebe subalpina, Fiordland, New Zealand

photos, Larry Korn



²⁶⁰ Bulletin of the American Rock Garden Society Vol. 52:4

Hebes

by David Palmer

In Greek mythology Hebe was the Goddess of Youth, the daughter of Zeus, king of the gods. As long ago as 1789 the Goddess gave her name to a group of plants that we have also known for many years as shrubby veronicas. The name *Hebe* was revived in 1921, but it wasn't until 1926, following a paper submitted by Drs. L. Cockayne and H.H. Allen, that the name was accepted in New Zealand. It took nearly 40 years before *Hebe* finally became accepted by the rest of the world as the proper designation for these plants.

All hebes come from the Southern Hemisphere. Of the nearly 100 species, 80 are native to New Zealand, with the remaining species coming from Tasmania, South Australia, Papua New Guinea, Tierra del Fuego, and the Falkland Islands. Two species, *H. elliptica* and *H. salicifolia*, occur both in southern South America as well as in New Zealand, the former also occuring in the Falkland Islands.

Hebes differ from veronicas primarily in being shrubby and evergreen, whereas veronicas are usually herbaceous and deciduous. The leaves come in a wide variety of shapes, sizes and colors, making hebes extremely valuable as foliage plants. The growing tips are always covered by a pair of leaves, which protect the terminal buds of coastal plants against damage from salt-laden winds. The flowers are generally displayed as short spikes in the leaf axils at the end of the branches. In the related species *H. hulkeana*, *H. raoulii*, and *H. lavaudiana* the flowers are in a panicle, and in the closely related genus *Parahebe* in a raceme. The seed capsules in *Veronica* split vertically; in *Hebe* they split horizontally.

As with many New Zealand plants, white is the predominant flower color, while some species bear blue, purple, or violet flowers. Among garden hybrids other colors have been added by primarily using *H. speciosa* to produce shades of carmine red, pink, and beetroot-purple. Flowering times for many of the low-growing and smallleaved forms are May to June; the medium to taller forms generally bloom from July through September, with the occasional hybrid blooming on into winter.

In New Zealand, *Hebe* is the genus of flowering plants with the most

species. Taxa range in size from low, prostrate groundcovers to large 6'-10' bushes. They are found growing from the sea coast to the verges of mountain streams to high mountain tops. They grow in a diverse range of soils, from volcanic to sand, to clay to silt.

The climate and latitude of the plant's natural habitat in New Zealand can determine a species' ability to grow in our climate. With a distance of 1,055 miles from latitude 34° south to 47° south, annual rainfall varies from an average of 40-50" on the westerly side of the North Island to 300" at the southerly tip of the South Island. On the drier, easterly side there can be as little as 10-15" in places. Because rain falls throughout the year, these plants have a tendency to root at the surface.

Many of the larger-leaved species, such as H. speciosa, grow in the moist, subtropical regions on the western coast, while the smaller-leaved and prostrate species are usually found in the drier, eastern sections, often amongst scrub and tussock grassland. Since most receive some rain throughout the year, it is necessary in cultivation to provide them with adequate moisture during the growing season. Beside normal soil preparation and adding organic matter, it is advisable to mulch during the summer months. Forms with medium to large leaves can be planted a little deeper, having two or three dormant buds below soil level. This not only helps them to root more deeply but provides some insurance for regrowth should the top of the plant be killed by winter cold.

Unfortunately, little is written on the hardiness of hebes in this country. Most literature describes their cultivation and hardiness in Britain, where they are listed as hardy from zone 7 to zone 10. As a general rule, the smaller the leaf, the hardier the plant will be. Growing naturally in a climate with a moist westerly air stream, many of the larger-leaved species are excellent for coastal gardens in milder areas. Those shorter and smaller-leaved species from drier areas make great plants for rock gardens. They are best planted in full sun, which brings out the best coloring in the leaves. Dryness and exposure to cold chilling winds are probably *Hebe*'s worst enemies.

Over the years several of the species have been used to provide us with a great number of hybrids. Most of these have been produced in Britain, France, and New Zealand. This cross-continent activity has led to a lot of name confusion, with the same hybrid at times being grown under several cultivar names. With the start of a Hebe Society in 1985, and now a National Reference Collection, it is hoped that this confusion will be straightened out.

With such a large number of both species and hybrids, there is a wide range of leaf shapes, from obovate to elliptic to lanceolate and linear, ranging in size from approximately 1/4" up to 5". The smallest leaves belong to the group commonly known as whipcords. In whipcords, leaves in the juvenile state are often small and roundish, while in the adult stage they are replaced by imbricated scales closely pressed to the stem, causing them to take on the appearance of a conifer. This is an adaptation to their native exposed mountain habitat, where reduced leaf size reduces water loss.

All whipcord hebes are excellent for the rock garden, as they grow fairly slowly and can often be used in place of conifers. *Hebe cupressoides* lives up to its name and closely resembles a *Cupressus*. It grows slowly at first, although it can eventually reach 5' in height. It forms a roundish bush of a glaucous green color. A dwarf selection called 'Boughton Dome' reaches only 18", and the foliage remains juvenile.

Most other species in the group are more of a yellow-green color. Hebe lycopodioides, H. salicornioides, H. tetragona, H. coarctata, and H. armstrongii reach about 24". This last species is often confused with H. ochracea, a commonly cultivated species, which grows into a rather rigid 30"-high plant, its ochre-colored branches fanning outwards with small, white, starry flowers on the tips in May (photo, p. 257). Hebe 'James Stirling' is a dwarf form of this species that is ideal for troughs. Hebe 'Edinensis' and H. hectori var. demissa are other dwarf whipcords that can also be used in troughs. Not belonging to this group, but having a similar stiff, erect habit, H. 'Emerald Green' forms a little cushion of a bright, shiny green that looks at home in a trough as well as the rock garden (photo, p. 259).

In keeping with the shorter varieties and adding a different color, *H. pimeleoides* and its forms have a glaucous effect with dark, purplish-brown stems. The bluish-purple flowers in summer are a good contrast. The cultivar *H. p.* 'Quicksilver', developed in England, has a silvery gray appearance and well lives up to its name. Though similar in color to *H. pimeleoides*, *H. pinguifolia* (photo, p. 259) and *H.* 'Pagei' (photo, p. 258) are a little shorter, with larger leaves, and both bear white flowers.

Hebe 'Carl Teschner' has been a frequently grown cultivar in gardens for many years. Unfortunately, due to some confusion over naming, we now have to use the earlier name of the identical cultivar *H.* 'Youngii' (photo, p. 259). A small, procumbent shrub, it has dark, almost brown stems with small, elliptic, dark green leaves. Loose racemes of violet flowers are borne in early summer.

These low-growing hebes can also be used for carpeting the ground when several are grown together. Belonging to the whipcord group, *H. propinqua* can make a yellow-green mat just a few inches high and some 3' across in the wild. Rather uncommon in cultivation, it unfortunately doesn't repeat this useful low habit when grown in the garden. The hybrid *H.* 'Prostrata', however, will mold itself around rocks when planted next to them.

The related genus *Parahebe* has several species and hybrids of interest to the rock gardener. *Parahebe catarractae* is probably the most commonly grown. Greatly variable, it usually has a low, spreading habit with elliptic, toothed leaves, and loose racemes of saucer-shaped, white flowers, veined purple. With the common name of waterfall veronica, it looks best planted on the edge of a rock ledge, allowing the flowers spill out over.


The genus *Hebe* has such diversity of both habit and foliage color that it can provide interest in the garden all year around. If planted in place of conifers, hebe species can give some structure to the rock garden, as well as adding that welcome foliage color during the winter months.

While many species are too tall for the average rock garden, they can still be used to great advantage in other parts of the garden. From the front of the border to the back, used to make a hedge, grown for foliage effect, or for the flamboyance of the flowers to attract butterflies, this genus has many uses. The hybrids with large, brightly colored flowers are probably too tender for many parts of the country, but there is still enough variety to interest the gardener and plant fanatic in trying something new. If the climate is too cold, then try cultivating hebes in containers that can be protected over the winter. Hebe 'Andersonii Variegata' and H. x 'Franciscana Variegata' are often sold as ornamental pot plants.

Sad to say, there are a limited number of hebes available in this country, yet hopefully more will become available in time. For those who cross the waters to England, you may want to check out County Park Nursery, in Essex, owned by Graham Hutchins. Over the years he has made many trips to New Zealand, both studying and collecting new and exciting hebes, as well as raising and naming selections himself. For more information on the many species and hybrids, the book *Hebes and Parahebes* written by Douglas Chalk, and published in 1988, is an excellent reference. Douglas Chalk also runs a small nursery in England where hebes are a specialty.

Drawing by Rebecca Day-Skowron

David Palmer is a transplanted Englishman who gardens in West Linn, Oregon. An avid plantsman, he enjoys growing a wide variety of plants from seed, everything from bulbs to shrub.



Hebe pinguiquifolia 'Pagei'

Dwarf Shrubs

for the Southeastern Rock Garden

by Paul Jones

Jet's take a look at some of the better small shrubs that are either in use or have good potential for use in the temperate southeastern United States, roughly USDA Zones 7 and 8. My garden observations are centered in the piedmont of North Carolina, where I live and work as a public gardening professional. Like much of the Southeast we receive about 40" inches of rain distributed more or less evenly throughout the year. Coastal and mountain areas are typically wetter. The temperature bottoms out about once each year in the neighborhood of 0-10°F, and the summer generally produces a couple of weeks of days between 95-100°F. These temperature extremes are important, of course, in limiting which shrubs we can grow, but probably not as important as is often asserted. Equally suppressing are those insidious little cohorts of Mother Nature such as 100% humidity in the entire month of July, coupled with nighttime temperatures of 80°F. If the plants don't sweat to death, those little beauties from cooler or drier climes generally fall prey to fungi, which act like gophers, stealing plants from the ground up. Showing no par-

tiality, Mother also decimates treasures from our warmer neighbors by sending her annual 20°F nights the last week of April, when their tropical plant tissues are in growth overdrive.

All that aside, the Southeast is, however, a wonderful climate in which to garden. The following list of small shrubs that can be successfully grown is a testament to this fact. I didn't realize until I put this article together that evergreens far outnumbered deciduous shrubs, at least in this size category. Throughout the text, unless otherwise noted, the plants are evergreen.

The genus *Daphne* has captured my interest far more than other broadleaf evergreens. All the eastern Asian species I've tried have adapted well. I suspect this is in large part due to similarities in climate between the two regions. *Daphne odora*, which matures roughly 2' x 3', is well known and becoming even more popular, judging by its availability. The species *D. retusa* and *D. tangutica* are about half the size and equally impressive—*D. retusa* has even re-seeded in my garden. Also from the Far East are two deciduous

species deserving greater popularity, D. genkwa and D. kamschaticum. Daphne genkwa admittedly stretches the limits of "small," standing easily one meter high by as much or more wide, but the tremendous lilac display of its early spring flowers demands mentioning. Its only shortcoming is its precocious nature, which often means, as mentioned above, that it gets damaged by cold weather in late April. It responds with a new set of flowers, though. Daphne kamschaticum and its variety jezoensis are summer-deciduous shrubs. This can come as quite a surprise if you don't expect it. Luckily I didn't throw mine out. These are both pretty shrubs with lush foliage that tackle winter head-on and still look like champs come spring. The bright yellow flowers are produced with the leaves and open intermittently through winter and early spring. Daphne jezoensis also adds fragrance to its dossier. There are additional Chinese species that I suspect would also be well suited to the Southeast.

Perhaps less well adapted, but satisfactory nonetheless, are the daphne species and their hybrids that hail from the greater Mediterranean region. Among those I have successfully grown or seen in area gardens, are D. cneorum 'Eximia' (photo, p. 281), D. caucasicum, D. collina, D. arbuscula, D. blagayana (thanks to Carol Fyler!), and the hybrids D. x napolitana, D. x mantensiana, and D. 'Carol Mackie'.(I use the past tense here because daphnes do have an often unexplained tendency to check out without warning. If I get four or five years I consider it a privilege to have known them, and a success.) Daphne caucasicum, like D. genkwa, is a larger shrub (to 3') that just has to be included anyway. It flowers year round and has a heavenly fragrance that kicks in around dusk. The remainder range from ground huggers

to simply beautiful, little, fragrant shrubs under two feet. 'Carol Mackie', a prettily variegated selection with pink flowers, is in my opinion the cream of the crop. Although not fully deciduous, it does lose all but a tuft of leaves at the tip of each branch by winter's end.

Success with daphnes seems to hinge on very good drainage and some attention to pH. I rarely add lime but do apply wood ashes liberally, which probably has a similar effect on pH. *Daphne cneorum* miraculously recovered from an apparent neardeath experience after such treatment. I don't give *D. kamschaticum* ash, however. Also, I have found the base of the trunk of some species to be a prime area for rot when moisture-retentive mulch is used too heavily. A light mulch such as pine needles, if any at all, seems to relieve this problem.

Rhododendrons need no introduction. In the Southeast, the durable azalea is synonymous with home landscaping, and just about every color and size is available for whatever the application. Many hybrids are certainly under 2' tall or can be kept small with only minor pruning. There are far too many to discuss, but at the risk of overlooking the very best I'll point out a few less frequently encountered selections that I like. Look to Fred Galle's *Azaleas* for the complete story.

Rhododendron indicum from southern Japan is an important parent in many dwarf hybrids. This includes the popular Satsukis, of which the well known 'Gumpo' is a selection. The tiny leaves and very small habit of 'Chinzan', 'Kazan' ('Rukizon'), and 'Kinsai' make them most appealing. My specimen of 'Kazan', now more than ten years old, is still under 8" with about a 12" spread. For a bit more size and bold color 'Yachiyo', 'Flame Creeper' and *R. indicum* 'Balsaminaeflorum' are sure bets. As with most shrubs, grow these and other azaleas in full sun and hold the nitrogen to a minimum; the results will be a smaller, tidier shrub that "flowers its fool head off."

Another useful species is R. nakaharai, a Taiwanese native that I must thank Polly Hill for introducing to me. Working from her garden on Martha's Vineyard, Mrs. Hill has selected several mostly low-growing forms collectively known as the North Tisbury Hybrids. My favorite of these is a tiny selection (1' x 1' in 10 years) with crimson flowers and leaves best measured in millimeters, which she calls 'Fuzzy'. 'Mount Seven Star', 'Joseph Hill', both of which are also red-flowered, and 'Pink Pancake' are three more of Hill's selections to look for, but any nakaharai hybrid is likely to be good.

Lastly, and certainly not least, there are the Beltsville Dwarfs, a group of hybrids introduced around 1960. According to Tony Avent of Plant Delights Nursery (to whom I'm indebted for providing information for this article), the Beltsville Dwarfs were in essence the runts of a USDA hybridization program in the 1950s. Luckily they weren't discarded, for they are truly wonderful small azaleas that smother themselves with flowers. 'Purple Cushion', 'Snowdrop', 'White Elf', and 'Dainty Rose' are names to look for.

The broader-leaved, true rhododendrons are considerably more tedious to grow than their relatives, at least in hotter parts of the Southeast. A nasty battle with root fungi usually develops, and fungi are seldom frustrated in the end, even with chemical warfare which I surely don't advocate. *Rhododendron yakushimanum* is a hero though, providing the gardener does his part to provide good drainage and adequate moisture or shade. And fortunately for us, there are numerous "yaks" and "yak" hybrids from which to choose. *Rhododendron hyperthrum* and *R. keiskei*, which are small (2'-3' at most for many years), will also succeed well when attention is paid to siting. Additionally, there are some very select, small forms of *R. metternichii* (or *R. degronianum*, depending on which author you follow) that I have known to be adequately successful, although I guess I'd have to stop short of a wholehearted recommendation.

By some estimates there are as many as 900 species of *Rhododendron*, and heaven only knows how many hybrids have now been generated. The few mentioned hardly skim the surface, but there is information galore for those interested in knowing more. In my own modest efforts, I have found rhododendrons to be an unpredictable lot, and to reward persistence, so what the heck, give 'em all a try.

Other Ericaceous Shrubs

Pieris japonica has yielded several nice dwarf forms for tight places. 'Pygmaea' is a rather statuesque little plant with crowded, narrow leaves that are most "un-Pieris-like." It and the more typical looking 'Bisbee Dwarf' have been around for many years. More recent comers are 'Little Heather Green', 'Bonsai', 'Nocturne', and variety yakushimanum. Dwarf Pieris are often sparse to bloom, at best. 'Nocturne' is an exception, and according to the folks at Siskiyou, so too is Pieris japonica var. yakushimanum 'Variegata' a pretty, white-variegated selection that, although not dwarf, is quite slow. Another variegated form, 'Little Heath', is truly dwarf.

Several other ericaceous genera are well represented by small, ornamental shrubs native to the eastern USA. One of my favorites is *Leiophyllum buxifolium*, a delicate, rather twiggy species that is at its best in sandy, sunny habitats. A prostrate form found in rocky scree hails from just a few counties in the Appalachians and is perhaps the better choice for rock gardens. *Leiophyllum* needs full sun in order to age nicely, and this also produces the most flowers, an attraction if only for the parade of insects that come to visit and frolic about.

Gaylussacia brachycera is another sand lover that forms beautiful rhizomatous carpets in the wild. Heavier soils hold this tendency in check. The most magnificent quality of box huckleberry, as it is commonly known, is the blood-red foliar tint throughout winter. Acid soil is a must, and full sun produces the most handsome and colorful plants.

Vaccinium macrocarpon 'Hamilton' is one of the many jewels of this extensive and useful genus. Though typically a creeping species, this little cranberry, which flowers and fruits, is exceptional in its neat, mounding habit. Winter foliage color is dark burgundy. 'Hamilton' grows exceedingly slowly for me, but this is no doubt in part due to just how far removed the climate of Hillsborough, North Carolina is from home base for this plant.

A seldom cultivated relative of cranberry, Vaccinium stamineum, the squaw huckleberry, ranks as one of my favorites (I have a lot of favorites). This variable, deciduous species reputedly attains 10' or more in height, but I have never seen a specimen taller than 5' and know of many individuals which have remained under 12" for the many years I have observed them. It tolerates, even prefers, poor soils and dry sites, with a bit of shade, but will reward a little care. I know of no other Vaccinium as attractive in flower and look forward to the time when a few good selections become popular.

A shrub that you can often find growing in the vicinity of *V. stamineum*, but which is seldom noticed, is *Ceanothus americanus*, the New Jersey tea. I always look for its midsummer gift of flowers and am never disappointed. This is another good example of a native with unrealized potential.

Yet another neat little ericad is Chamaedaphne (formerly Cassandra) calyculata 'Nana', a dwarf form of the acid-loving leatherleaf found in and alongside coastal plain pocosins and bogs. 'Nana' grows at less than a quarter the rate of the species, maturing around a foot or so, and like the species adapts nicely to drier feet. A species not too dissimilar in appearance, though not ericaceous, is Pachistima canbui, a low-growing, spreading plant native to rocky, calcareous soils in a few mountain counties of Virginia and West Virginia. Well-drained, sunny sites, organic soil, and pH corrected upward are recommended.

Erica and *Calluna* are also useful additions to the Southern gardeners repertoire, but I wouldn't suggest spending much money on them. I look on them as extended biennials; they sometimes look good for more than a couple of years but not often. It's hard to repress the urge to buy a couple, though, if you happen to be shopping at a garden center that offers them.

Other Shrubs

Nandina domestica rivals azalea in the "most common shrub of the South" category, and I won't bore you with the many common selections. But there are some very unusual dwarf forms with contorted features, extremely narrow leaves, tufted habits, etc., which apparently are classified as part of variety *capillaris*, though I'm not certain about the taxonomy. What I am certain about is their interesting peculiarity and suggest that, if you can find them, 'Aome', 'Aochirimen', 'Soga Ikada', and 'Tamazuru' are collectors items. If you're more comfortable with Western names, 'San Gabriel' is a first rate, low, exceedingly drought tolerant cultivar which is in mass production.

Three more commonly seen shrubs, Gardenia, Ilex, and Buxus, must also be mentioned. Gardenia jasminoides is well-known for the fragrance of its flowers. 'Kleins Dwarf' is no exception in this respect and reaches only 2'. If flowers or ornamental fruits are of no concern then either Ilex crenata 'Dwarf Pagoda' or Buxus microphylla 'Kingsville Dwarf' are good choices. 'Dwarf Pagoda', with its tiny, crowded, coin-shaped leaves and beautiful branching character is really a hot item. Full sun is a must or the character is spoiled.

For Shade

For shady gardens, Danae racemosa, poet's laurel, and Sarcococca hookeriana var. humilis, sweet box, are similar, useful shrubs. Danae has especially nice marble-sized red fruits and Sarcococca a beautiful late winter fragrance, and the foliage of both is a lustrous dark green when grown in shade. If you can bring yourself to cut it, the foliage is super for flower arrangements. Skimmia is another first class shade-loving evergreen. Skimmia japonica 'Rubella' is a compact, low growing male clone which sets panicles of red flower buds in autumn that wait patiently and ornamentally atop the foliage then open white in spring. Skimmia reevesiana is more loose and open, grows to 2' tall by at least as wide, and carries a load of clustered red berries, also ornamentally, through the winter months. Skimmia is a member of the Rutaceae or citrus family, and consequently most plant parts, including flowers, are pungently fragrant. Also preferring shade is *Ruscus aculeatus*, a stiff and prickly leaved (actually the prickles are cladodes) member of the lily family. *Ruscus*, too, produces red fruits obvious throughout winter.

Dwarf Conifers

As best as I can discern, dwarf conifers began trickling into nurseries and garden centers in the Southeast only as recently as the 1970s. And today, even though a reasonable selection is available, the potential of this useful group remains underrealized. I often hear the myth, perpetuated even by nurserymen unfortunately, that dwarf conifers are unsuited to our climate. Nothing could be further from the truth. Some of the very best genera, Chamaecyparis, Picea, Juniperus, Pinus, etc., etc., thrive. The biggest problem is that species, such as Tsuga, that grow more or less continuously during the summer, as opposed to those that have a single flush of growth in a season, will grow more during our long season than their counterparts in cooler climates. This means some dwarfs might not be as dwarf as described.

Of course, many of what are described as dwarf conifers are anything but after a few years in the landscape anyway, no matter what the climate or geographic region. This raises the question of descriptive "standards" for sizes and I think the American Conifer Society is tackling that problem. I won't try. But I will recommend some very nice dwarf selections that can be depended on to stay under 2' for 10 to 12 years or so.

My favorite is the appropriately named *Juniperus chinensis* 'Echiniformis', which means urchin-shaped. It does form a dense, "hard" mound. *Picea glauca* 'Echiniformis' is similarly named but tends to be just low and as wide as tall, and it is not mound shaped. It is a great plant though. In fact, any dwarf cultivar of white spruce is a favorite of mine. The now familiar dwarf Alberta spruce, which does marvelously well, too, grows beyond our 2' limit, of course, but look for 'Monstrosa' and 'Cecilia' and expect them to remain in bounds.

Chamaecyparis obtusa, the Hinoki false cypress, has produced an abundance of miniatures. Though generally well suited, dwarf Hinoki, more than any other species I know, can have pitiful, inadequate roots. But not all do. 'Nana', although it can vary from source to source, has been around for a long time and is still a good choice. 'Flabelliformis', 'Bess', 'Rigid Dwarf', 'Chilworth', and 'Juniperoides' will also please with no problems, and all are especially nice among rocks. Another stalwart Hinoki is the yellowvariegated 'Nana Lutea', maybe the prettiest selection (photo, p. 281). It must have full sun in order to color well, and it may scorch a bit during establishment, but hold on to it, for it's a gem with age.

Speaking of gems, *Tsuga canadensis* has produced an abundance. 'Minuta', 'Lewisii', 'Hussii', and 'Jervis' are all tiny little plants with crowded foliage and interesting shapes. 'Palomino', 'Jacqueline Verkade', and 'Stewarts Gem' are more formal and rounded in outline. If you don't have a rock wall or ledge, build one just so you can plant 'Cole's Prostrate'. Canadian hemlock does well in full sun but welcomes a little shade.

A few other "best bets" include: any cultivar of *Picea orientalis* you can get your hands on, but especially 'Witches Broom'; *Picea pungens* 'St. Mary's', or 'Globosa', although it is ultimately rather large; *Picea omorika* 'Nana'; Pinus strobus 'Horsford' or 'Merrimac'; Pinus parviflora 'Adcock's Dwarf'; Juniperus squamata 'Blue Star', a relatively common plant now, and it is a marvelous blue; Podocarpus nivalis; Cryptomeria japonica 'Vilmoriniana', 'Globosa Nana', and 'Elegans Nana'; and Pinus sylvestris 'Girard's Dwarf', upright, dark green, and the best sylvestris, I think.

There are just too many good dwarf conifers to mention all. With the exception of firs (*Abies*), I don't know of any of the commonly propagated genera that aren't suitable. No special requirements or licenses are necessary, just interest and a shovel.

Well, that's a few of the small shrubs I'm familiar with. Some very good plants were certainly overlooked (I see *Viburnum davidii* on my list and wonder why I didn't include it!) Hopefully though, if there's a little nook in your garden that begs for something woody, this list will start you thinking and be helpful.

Paul Jones gardens near Hillsborough, North Carolina and at Sarah P. Duke Gardens in Durham. At home he dabbles in whatever plants interest him. Currently these include especially perennials and native plants; he has been a rock gardener since 1985.

270 Bulletin of the American Rock Garden Society Vol. 52:4

Alpines in Containers Growing Small Things in Small Places

by Lawrence B. Thomas

I garden in the alpine zone of Manhattan on an eleventh floor terrace—a 13' x 40' strip that some people, considering the price of real estate in midtown New York City, think an extravagance. Others of my gardening friends, who count acres the way I count square feet, think my layout pretty small potatoes. I, on the other hand, have come to appreciate the beauty of small.

While I've grown a gamut of plants, I find myself concentrating on alpines and rock garden plants-mostly because the scale of them appeals to me. I've grown them in large container boxes and tubs with occasional success, but I've found they respond much better to the confined space of a pot, pan, or trough. Like many weeds, alpines seem to thrive when they're forced to lead a hard-scrabble existence. Over-potted, with too much space in which to roam, they are apt to sit and sulk. Give them a little stiff competition, and they'll surprise you with their vigor.

When I first became interested in rock gardening in the mid-1970s, New York City was in the throes of a drought that necessitated severe restrictions just short of outright rationing, an experience that still causes city gardeners to shudder.

At the time, one raffish wag coined the bumper sticker slogan: "Save Water-Shower with a Friend!" While I didn't feel quite that gregarious, I did adapt the sentiment to my own needs by forcing my plants to double up and share their space with at least one friend. By potting them together, I was able to use less water, but I discovered an added bonus—the plants seemed to love it. The competition for root space, for water, for food, seemed tailormade for alpines, replicating the conditions in which they often growtight crevices with little nutriment and water, and a perilous clasp to life itself.

After the water crisis was over, I continued to experiment with this method, growing alpines in smaller pots with leaner, grittier mixes, forcing them to compete for space, for food, for water with companion plants.

We've all seen the way sempervivums languish if overpotted but become a succulent carpet once they're confined to a tight space. I tried a similar treatment on lewisias, planting a clutch of *Lewisia cotyledon* within the confined pockets of a strawberry jar (photo, p. 277). They quickly filled the neck of each opening with their carroty crowns, and within one short season were of a size to put on a splendid display the following spring. Growing lewisias in such cramped quarters discourages rot and rampant growth while keeping the crowns dry. It also allows me to dose them frequently with liquid fertilizer to ensure a good bloom set.

When I visited Linc Foster's garden, Millstream, some years ago and expressed dismay at the cabbage-sized rosettes he was growing upright on a gravel mound, he told me he'd found lewisias to be a clan of greedy, gross feeders, and that it was difficult to overfeed them provided they had the drainage they require. I've followed his advice ever since, giving them a shot of liquid fertilizer every two or three weeks.

I grow many of the lewisia species and treat them similarly, with the exception of catering to their different watering needs at different seasons. I dry off the deciduous ones in the summer and reverse the treatment for the succulent ones, keeping them mostly dry in winter. I begin watering in late February.

One reason often cited for growing alpines in containers is that it allows one to tailor the soil to the specific needs of the plant. Much has been written about the lime-lovers and the "acid heads" of the plant world, and how one must cater to their soil pH needs—particularly those of alpines. Actually, I've found many of the socalled "lime-lovers" to be remarkably adaptable—if not downright indifferent—when it comes to soil preference. This isn't true, of course, for acidlovers, as most of them are downright picky about their needs and will curl up and die at the first hint of alkaline soil. Accordingly, I pot dwarf rhododendrons, azaleas, primulas, and their kissing kin in the loose, rich, peaty soil they seem to need.

The majority of my plants, however, thrive on my standard lean potting mix, which is 1/4 garden loam, 1/4peat moss, 1/2 quartz chicken grit, to which I add a tablespoon or so of Osmocote, the amount depending upon the quantity of soil I'm mixing. Occasionally, I alter the mix by adding a very light sprinkle of dolomitic limestone for those alpines that the books say "absolutely demand it." This lean, gritty mixture serves for most of my plants for it allows both quick drainage and an adequate supply of oxygen to the root area. With any heavier soil, many alpines go down very quickly in the close confines of a pot.

Another benefit of container growing is that it brings you into close proximity with your plants. This allows frequent visual checks for disease or pests, and inspection of the pots' drainage holes for slugs, sow bugs, ants and such. Pots are portable, too, and this allows one to shift pots frequently and cater to their sun/shade needs. I window-dress my terrace constantly, putting whatever is in best bloom where it can be seen. My work area serves as a sick bay for any plant that has bloomed out, gone scraggly, or is ailing and showing signs of giving up the ghost.

One obvious virtue of pot culture is that your plants, if you've grown them properly, are ready to show. Many of my in-ground gardening friends dig and pot up plants for competitive showing a short time before the event. No matter how well done, these plants never seem to have settled into their containers and usually can be spotted on the bench. Unfortunately, some of the plants resent the experience and never recover from the trauma.

Two words of warning: Don't overpot! The tendency of most gardeners is to put plants into pots that simply are too big. Alpines love tight spots, the tighter the better. Some of them are so shallow-rooted that they can be grown in an inch and a half of soil with no problem. I'm not talking just of sempervivums. Many saxifrages-particularly the kabschias-will do remarkably well in a shallow 2" to 3" pot. They tend to spread horizontally more quickly than vertically. My rule of thumb is to pot them up to next widthsize only when the bun has reached the edge of the pot. This holds true for drabas as well, unless you want those exhibition-sized monsters that fill a 10" to 12" rose pot and take the blue ribbon year after year.

Campanulas are a different matter. Some adapt readily to pot culture; others simply hate the confines of a pot. The garganica group thrives under adversity, growing easily in the tightest situation with the least amount of soil, requiring only that you divide and reset them every two to three years (photo, p. 278). Some of the other crevice-growing forms respond similarly. I've grown the difficult Campanula zoysii in a pot that is only 3" wide, 5 1/2" deep. Others, however, require considerable root room, frequently replenished and enriched soil, along with the sharp drainage all of them appreciate. Some of the smaller, running forms, Campanula cochlearifolia and C. lasiocarpa for instance, resent the confines of a pot or pan and won't stay around very long unless allowed to run about freely. Most are more tractable, however, if given sufficient root room.

An English "Long Tom" pot that is 5" or 6": wide at the mouth and at least 8"to 10" deep suits the ones accustomed to sending roots a foot or two deep into rock crevices or beneath a constantly shifting scree. I grow *Campanula aucheri*, one of the gems of the *tridentata* group, in this manner, repotting every second or third year if the soil seems exhausted. A close ally, the beautiful *C. bithynica*, responds well to similar treatment.

The problem, of course, lies in finding such pots. Readily available to our Scottish, English and Irish friends, "Long Toms" are not produced commercially in this country and are virtually unknown. While some occasionally show up in outrageously pricey garden ornament boutiques, they boast price tags that account for the dust they usually accumulate, untouched on the shelf. Your best bet lies in finding a potter friend and coaxing him/her to throw and high-fire a dozen or so for you. Failing that, you might consider learning to throw them yourself, as I did some years ago when I couldn't obtain the pots I wanted in this country.

I mentioned that I high-fire my pots. Most commercial pots have been low-fired, are quite porous, and are so "soft" or fragile that they will shale and crack during winter months in any area where the ground freezes. High-fired pots are not porous and require careful attention in watering, but usually withstand the alternate freezing and thawing that splinters commercial pots. The trade-off is that they are more brittle and will crack or break easily if knocked over or given a hard lick.

Selecting a container for a plant becomes an esthetic decision, for the pot should not only fit the plant in size but enhance it as well. Be creative in choosing your containers; imaginative, in fact. One of my terrace-gardening friends has a foot-wide, foot-long length of weathered tree trunk standing on end that is covered with sempervivums growing happily in nothing more than the rotted end of the stump. While she grows many sophisticated alpines, this is the show-stopper that grabs every visitor.

Several years ago, both she and I independently of each other, improvised troughs from 2" thick Styrofoam containers in which frozen steaks had been shipped. Since the white surface of the containers seemed a bit intrusive, we spray-painted them. Fortuitously, we found that chemicals in the paint melted the surface of the Styrofoam, giving it a rough-textured look that mimics Hypertufa. She used a blackish-gray; I used a terra-cottacolored rust preventive.

I've seen terra-cotta drain tile and chimney flue-liners used as containers. They not only make handsome containers but offer good depth for those requiring a deep root run. Even ubiquitous cinder block can be used as a container of sorts. I've seen a splendid terrace herb garden constructed of nothing more than a series of cinder blocks artfully stacked and planted to perfection. Alpines could be similarly displayed.

What to grow in containers? Try any of the alpines or rock plants. A few may resent it and chafe under the conditions I've described, but you'll find many will adapt readily and thrive-some surprisingly so. I'm thinking particularly of one of the rock garden mainstays, Acer palmatum 'Dissectum', the beautiful cut-leafed maples that win every heart. Plantsman Barry Yinger makes the point in his lectures that the Japanese devised these beauties solely for pot culture. One rarely finds them planted inground in a garden setting in the Orient, though literally hundreds of varieties are grown in pots.

I have six of them growing in pots

that range from a 6"-wide, 10"-deep "Long Tom" to a 14" rose pot. Clustered around a fountain, their lacy foliage is simply enchanting, and they are absolutely spectacular in full fall color.

Species iris lend themselves readily to the shackles of pot culture. I grow a number, among them *Iris setosa*, *I.* graminea, *I. prismatica*, *I. forrestii*. Our native forms, *I. cristata*, *I. lacustris*, and *I. verna*, like a bit more space in which to run and will do better in a trough than in smaller pots. My favorite, *Iris* gracilipes 'Alba', a perfectly ravishing plant in or out of bloom, is at its best in a larger pot where its fountain of leaves can cascade artfully over the side. Grown side by side with *Hakonechloa macra* 'Aureola,' it is a living sculptural delight of which I never tire.

Dwarf forms of hosta seem tailormade for container growing. While larger forms take almost yearly division, the smaller forms grow much more slowly and will rest happily in a pot for three or four years. I ring the fountain and larger tubs with their billowing mounds of foliage to give a sculptured look to areas of the terrace. The truly dwarf forms work beautifully in troughs. I have one of my own seedling crosses whose leaves are a mere inch long.

Species *Dianthus* put on a splendid show in the spring, some of them continuing to bloom through the heat of the summer. Over the years I've grown many forms from seed but have come to concentrate almost exclusively on the bun or moundforming ones. *Dianthus simulans*, *D. monspessulanus* ssp. *sternbergii*, *D. haematocalyx*, *D. callizonus*, *D. erinaceus*, *D. anatolicus*, and everybody's favorite, *D. alpinus*, are among them. There are at least a half-dozen more that make good pot plants. Their only drawback for me is that few of the alpine pinks have much in the way of scent, an exception being *Dianthus tianschanicus*, which is deliciously pungent.

The 8'-long windowsill overlooking my terrace is the year-round home to a group of smaller species Penstemon grown in remarkably small pots. I grew them for some time without ever blooming them. Finally, in exasperation, I put them on the windowsill, the hottest, brightest spot on the terrace, and within a remarkably short time, each of them had set flowers. There, year 'round, they bake happily in strong sunlight reflected from the expanse of window behind them. Penstemon davidsonii ssp. menziesii, several forms of P. davidsonii, P. linarioides ssp. coloradoensis, P. rupicola, P. crandallii, and P. pinifolius are a few that have persisted with never a trace of fertilizer. Despite this seemingly harsh treatment, they put on a spectacular show of bloom early each spring (photo, p. 277).

All rock gardeners are a little soft in the head over that gem of our Western alpines, Aquilegia jonesii. Indeed, I'd grow it for its tightly-furled, gray-blue foliage even if it didn't bloom. With a bit of smugness, I can say that without wincing, for I did finally bloom it this year after replanting it against the wall of a newly-made trough that had not had all the lime leached from it. I'm convinced the overdose of lime triggered its bloom, despite the fact that I've babied other plants in the past, growing them in pieces of limestone rubble laboriously toted home from its native habitat in the Wyoming's Big Horns, with nary a bloom to show for the trouble...

Other Westerners that I grow with varying degrees of success are Smelowskia calycina, Physaria alpina, Townsendia rothrockii, Douglasia montana, Phlox condensata, Draba oligosperma, and species of Talinum. The lovely prairie phlox, P. bifida, and its whiteflowered form are one of the spring delights of my terrace, for sheets of it cascade from virtually every corner. Out of its flowering season, however, it can look downright scruffy as the foliage browns off. This makes it an ideal candidate for pot culture since it can be stuck out of the way behind better-looking plants during summer and fall.

Probably the question I am most asked-even by sophisticated gardeners-is: "What do you do with your plants in the winter? Bring them indoors?" The answer is simple: for many of them, I do nothing. A wide range of my alpines stay where they are throughout the growing seasonin their pots, naked, so to speak, to the whims of Mother Nature in her Zone 6 mode. Penstemons, dianthus, and phloxes, for instance, come through with no problem. Some alpines, however, demand a bit more care. While they can take almost any amount of cold, they give up the ghost at the slightest bit of winter wetness. Dampness at the crown spells sudden death for these.

In the wild, alpines grow high in the mountains where they are subjected to high winds, intense solar radiation, and wide variations of temperature from daytime to nighttime. During winter months, they are protected from these elements by being blanketed with snow cover that, regardless of its depth, keeps them in a state of dormancy or suspended animation by 1) reducing the light level, 2) keeping them at a constant temperature of around 28°F. (no matter how sub-zero surface temperatures may be), and 3) keeping them absolutely dry until spring melt occurs.

Having lost my fair share of these miffy plants over the years, I devised a system for container-grown alpines that mimics to a degree the conditions they face in the wild during winter. It works for me, and I'll share it with you.

I have two 6' x 2' cedar potting benches that I use as shallow sand plunge display beds during the growing season, then convert to improvised alpine houses at season's end. To the upper worktable shelf, I added footlong 2" x 4" upright stanchions and connected them with 2" x 1" wood strips, creating an open framework on top of each bench that allows a foothigh space. Late each fall, usually in November, I pack each bench with those potted alpines that require the winter-dry treatment, plunging them into the inch or so of sand, and watering them one last time. Next, I cover the top of the benches with lighting louver (the sort you see in elevators). This effectively reduces the light level, and protects the plants and pots from the harsh sunlight that can thaw the soil and crack the pots. I top this waffle-grid with sheets of Plexiglas, then drape a large sheet of heavy-gauge plastic over the top, stapling it only at the top so that a foot-long overlap hangs loosely down the side of the bench. This allows adequate air circulation but keeps out the moisture.

Though my jerrybuilt alpine house is no thing of beauty, it functions perfectly, which is reason enough for me to overlook its esthetic shortcomings. Midwinter I check the state of things and sometimes succumb and add a quart of so of water to the sand, thinking I am doing my dehydrated, sadlooking plants a favor. I am not, and often live to regret it, for this early watering can stimulate the plants to break dormancy too early and go down as a result. Bone dry is the answer. Steel yourself to this reality, and withhold all water until the plants break into growth on their own, and you'll find yourself admiring your

alpines in bloom come springtime.

For my troughs, I use a variation of this treatment. At season-end, I insert four 12" lengths of bamboo upright in the corners of each trough. Over these, I set sheets of Plexiglas that have been cut to allow a 2" overhang. To hold the Plexiglas in place and keep the wind from lofting it around, I heated an icepick, melted holes in each corner of the Plexiglas, and threaded lengths of cord through. I cinch up the cord and and knot it at the top, and make a loop of cord that fits under the edge of the trough at each corner. This holds the Plexiglas rigidly in place, effectively keeping out most winter moisture, while allowing good air circulation in the 4"-6" space underneath each cover. Alpines seem to love it. Even those that I find difficult to winter-over, such as Campanula raineri, come through the rigors of winter without a hitch.

Container gardening of the sort I have described is largely a matter of trial and error—of trying and re-trying techniques until you find a method that works. I have a fairly extensive gardening library, but, frankly, little of the gardening literature has been of much help to me. Basically, I have learned by doing, devising and improvising methods that work for me. I hope some of them will work for you as well, or, at the least, encourage you to experiment and find ways that will.

Along the way, I've discovered bits and pieces of disconnected information that have helped me grow alpines and rock plants. Perhaps they will be of help to you. Some specific tips you might consider:

• Forget about crocking your pots and troughs. Use nylon or wire-mesh screening to cover drainage holes.



Lewisia cotyledon and sempervivums in strawberry jars hand-thrown by Lawrence Thomas (pp. 271-272) photos by Lawrence Thomas Penstemon davidsonii and Rhododendron 'Komo Kulshan' (p. 275, p. 272)





Campanula garganica, several forms in a strawberry jar (p. 273)



Verbascum 'Letitia' (Verbascum dumulosum x spinosum)

photos by Larry Thomas

Sempervivums in hand-thrown strawberry jar (p. 272-3)



278 Bulletin of the American Rock Garden Society Vol. 52:4

Geranium dalmaticum with *Erodium chamaedryoides* 'Rosea'





Enkianthus cernuus

Paul Jones

Picea orientalis 'Gracilis Nana', durable, slow-growing (4' wide by 15"-18" high in 25 years), but appears less tidy and dwarf than it is. James Cross






Rhododendron 'Beattie'

Paul Jones

Juniperus communis 'Berkshire', an excellent candidate in rate of growth and as a contributor to both winter and summer foliage color. James Cross



280 Bulletin of the American Rock Garden Society Vol. 52:3




Daphne cneorum 'Eximia' (p. 266)

Paul Jones

Chamaecyparis obtusa 'Nana Lutea', below, both left and right. With time it will reach a size too large for the alpine garden. (pp. 246, 270)

James Cross









An Ed Rezek collection of dwarf and miniature conifers carefully kept within limited space by judicious and regular pruning

photos, James Cross

Pinus sylvestris 'Saxatilis', durable and maintenance-free (p. 249)



282 Bulletin of the American Rock Garden Society Vol. 52:4




A planting showing how the even the most dwarf of the severely narrow, upright forms like *Juniperus communis* 'Compressa', 'Pencil Point', and 'Chrome Run' outgrow their place in height before long. photos, James Cross

Pinus sylvestris 'Viridis Compacta Aurea' in Anita Kistler's garden is getting a bit large but served well for a respectable number of years.



Dwarf form of *Tsuga canadensis* in Anita Kistler's garden, also becoming too large.





A small collection of dwarf conifers that in 25 years have outgrown their use.



Picea abies 'Gnome'

Juniperus conferta 'Silver Mist', attractive, but don't be tempted unless you love to prune once settled in, it grows too fast. photos, James Cross



Your pots will have better capillary action (i.e., soak up water easier and quicker from below), and you'll alleviate the problem of slugs, sow bugs, and ants taking up residence in the drainage hole.

 When potting up mail-order or commercially grown plants, bare-root them first. Do this by dipping the plant gently up and down in water until the roots are clean, then dredge the roots in sharp sand and pot up in your own mix. I do this for two reasons. First, the plant settles in to my soil mix more easily. I've found that if the original soil ball is left intact and planted into a new soil mix, the plant often simply sits there without making new root growth outward and goes downhill quickly. Secondly, this helps alleviate the problem of slugs that has plagued me over the years. People often wonder how slugs manage to get 11 floors up to a mid-Manhattan terrace. The answer is simple-slug eggs arrived in the soil of mail-order plants, hatched, and grew into voracious monsters, necessitating frequent and savage forays on my part. I do it with a vengeance that would do Rambo proud.

While I shy away from chemical means of control because of a cat who thinks he owns my terrace, I did try something different this yeardiatomaceous earth, an inert, silicalike substance made from ground-up, fossilized, prehistoric algae, which presumably disembowels the critters. I would say it worked considerably well, for I have seen little evidence of my dreaded foe this summer. On the down side, a gardening friend commented recently that she thought the summer had been remarkably slugfree, that possibly the unseasonable spring might have contributed to it. Whichever, it's a blessing that I accept readily.

Take a tip from our bonsai ø friends: practice frequent root-pruning. My method does not involve actual root-pruning but will allow you to put plants that grow too vigorously into a trough or planter-box. Keeping a plant root bound in a pot dwarfs it somewhat. What I sometimes do is to knock the plant out of the pot and tease the rootball apart. Then I knock the bottom out of the pot, insert the plant into it once more, and plant itpot and all-in a trough, being certain the rim of the pot is submerged. Restricted to the confines of the pot, the roots ultimately will grow out the bottom of the pot, but they spread at that level without rising to the surface. This allows shallow-rooting alpines to grow with less competition from the more vigorous plant. I've used this technique successfully with dwarf conifers whose root systems can quickly take over an entire trough and deplete the soil. Try it-it works.

• Top-dressing your pots with grit will save you a host of problems. It keeps the soil cooler and moister; weeds are easier to pull, and the plant looks better. Quartz chicken grit, if you can get it, is ideal. Turface, an expanded, fired clay product that is used by golf courses to recondition their greens, also works well. I have used it in place of chicken grit as both an aerator in my soil mix and as a topdressing. It also works well for cuttings in place of vermiculite or perlite.

• Many rock gardeners think of moss as the bane of their garden. I find it can be a valuable and decorative mulch for some alpines. Several of my best plants grow vigorously through a velvety bun of moss, sometimes half an inch thick. I once had *Aquilegia jonesii* growing happily through a thick pad of moss into a limestone wall. Some gentians and encrusted saxifrages also thrive in this company.

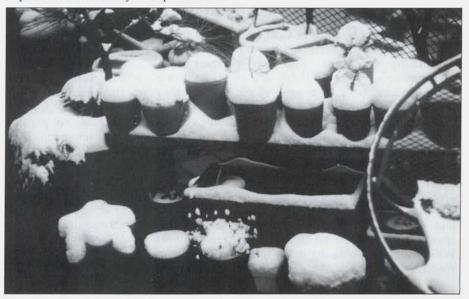
To encourage moss to grow on the exterior of a hypertufa trough, puree a 2"-wide pad of moss with 1/2 cup buttermilk, 1/2 cup water, and paint the slurry on the sides of your troughs. Water trough frequently to keep it dampish, and you'll soon have a fine stand of moss. The curator of a beautiful moss garden on Long Island feeds his many varieties of moss monthly with a buttermilk/water cocktail of equal proportions.

• I often direct-sow seed of the same plant under a mature one growing in a pot. Young sprouts seem to like growing in the shadow of their Big Daddy, are easily identifiable, and I don't have to make out a label until I've pricked them out.

• Make your plants share their space. Choose different types of plants for the same pot. Underplant taller growing species or small evergreens with low-growing or mat-forming sorts. Tight, low, gray forms of *Dianthus*, for instance, set off the sharp greens of dwarf conifers beautifully. A mat-former such as *Veronica oltensis* is a perfect understory companion for many plants, though it sometimes can be a bit vigorous. It has taken over one of my troughs, weaving itself into an alpine lawn with a variety of kabschia saxifrages.

If I've piqued your interest in growing these small alpine beauties in smaller spaces, I hope you will consider joining us in New York City for the Eastern Winter Study Weekend, January 27 through 29, for an in-depth study of THE CONTAINED ALPINE. As I'm sure you know, alpine madness is an all-consuming passion, and we have assembled an all-star group of some of our finest alpine specialists who'd like to share their passion with you. We hope to see you there.

Larry Thomas fell in love at first sight with alpines in pots at Kew Gardens' Alpine House and has remained faithful ever since. He is founder of the Manhattan Chapter of NARGS.



286 Bulletin of the American Rock Garden Society Vol. 52:4

Stellar Asters New Worthies from the West

by Panayoti Kelaidis.

am always surprised that the only aster I seem to see in most rock gardens is *the* alpine aster, *Aster alpinus*—often in one of its deep violetblue or pink forms, such as 'Goliath'. Now, mind you, my garden has more than its share of alpine aster—it is such a wonderful foil for the dianthus and phlox of high spring. But to sit down at the rich, many course banquet of *Aster* and quit after just one appetizer, this surely will not do.

Unfortunately, gardeners who want to test this genus find themselves drifting in a veritable galaxy of asters that occur in both Northern and Southern Hemispheres, almost as abundantly in the Old World as in the New. Many are very, very large. Others are very, very weedy. And, of course, there are problem asters: the endless array of New York and New England.asters that can vary from a foot to over a yard high and spread up to a yard across in time. For larger rock gardens the dwarf forms would seem to be the autumn equivalent of creeping phloxes, they are so easy to grow, so showy and so American. And there are so many colors and selections. But some conspiracy of rock garden taste makers apparently placed a curse on these, and they are deemed inappropriate for rock gardens. More's the pity. I suspect part of the reason *novi belgii* asters are neglected is due to the laziness and fatalism rock gardeners lapse into after the headiness of spring. How can our gardens ever again aspire to the glory of May? If we would only climb out of the dank chasm of *Primula* out onto the sunny alps of the Daisy clan, rock gardens (and their owners) might not become so very dull the first warm days of summer.

I never tried to systematically explore the genus Aster. I have simply been lucky enough to stumble first on one, then another stunning miniature in this genus-plants largely missing from reference books-and in one case, dropped from floras! Despite the haphazard nature of my own experience, I am surprised how little known and appreciated asters really are, beginning with Aster alpinus itself. Nowadays the huskier European form of the species can be found at many garden centers. But you would expect a circumboreal alpine that grows in a score of countries around the world to be somewhat variable, wouldn't you? The first variation I obtained was collected in the Balkans and called var. *dolomiticus*. This is barely half the size of the typical Alpine form, with dusty gray leaves and over an inch across on stems 3-4" tall—far more in scale to rock gardens than the common sort. For many years some leading mailorder alpine nurseries have sold *Aster tibeticus*, often classified as a subspecies of alpine aster proper.

I was intrigued to notice that *Aster alpinus* was listed as native to Colorado by several floras. There are hundreds of thousands of acres of tundra in Colorado, and I have walked only a fraction of these, so I wasn't surprised that I hadn't run across it. But then neither had anyone else in recent memory. It had last been collected in the 1890s on Berthoud Pass, to the west of James Peak in the central Front Range of Colorado. Local botanists had explored the area repeatedly in search of it and not rediscovered this station.

A few years ago our family decided to finally explore James Peak from the

east. On one of the many rugged, fourwheel-drive roads that crisscross this portion of the Front Range we drove onto a stunning meadow just above treeline on a nearby mountain. We unpacked our picnic lunch and sat down among an anthology of alpine daisies (Erigeron, Hymenoxys, Haplopappus) among which I noticed a particularly large head of bloom, of a soft silvery blue. Townsendia? Erigeron on steroids? I looked more carefully at the basal leaves, and then it struck me, Aster alpinus! It was only a few inches tall, with white or pale lavender rays, the flower head almost the size of those of its European cousin. Almost 30 miles by air from where it had first been found a century ago. As luck would have it someone had just found the same species in the La Garita Mountains just east of the San Juans in southern Colorado, over 200 miles away. How many colonies might still be lurking between these two outposts? If this variety vierhapperi occurred in a darker, purer shade of blue or lavender, it would make an



288 Bulletin of the American Rock Garden Society Vol. 52:4



outstanding garden plant. As it was, we found only a few hundred plants on the hill and thought it ought to stay on the mountain and prosper.

Aster pattersonii

We likewise stumbled on our first endemic species of alpine aster in the Rockies by accident. First on the lower slopes of Mt. Evans and later on nearby Grays Peak we found a few dense but local colonies of a very tiny, mounding aster with huge, deep violet rays that blooms much of the late alpine summer. I keyed it out in an older flora to Aster pattersonii, but in recent floras this name is used for Aster bigelowii as well. There are significant differences between the two plants. Aster pattersonii grows entirely at or just above treeline, while Aster bigelowii grows well below treeline. The latter is abundant from the roadside verges of the lower subalpine and montane zones all the way down to the plains. The principal distinction between the two is size: Aster bigelowii is invariably 12", even 24" tall. It is a definite biennial, dying as the plant forms seeds. Aster pattersonii rarely exceeds 3" in height and barely twice that in width. Significantly, it is a true perennial, living five or more years in our experience.

We have grown Aster pattersonii in troughs, on sunny scree, and in part shade, and it seems to be quite happy anywhere we put it. In places where water lingers on the leaves, it can be prone to mildew. Badly powdered plants are unsightly but seem to come back the next spring just as strong. Even out of bloom, the blue-green rosettes of neatly scalloped leaves are quite attractive. We rate this the queen of springtime alpine asters.

This and the following aster are sometimes segregated into the genus *Machaeranthera*—a group of two dozen or so tap-rooted asters mostly from the American West, mostly biennial or even annual. These are distinguished primarily by their sharply dentate leaves that often end in soft prickles. *Aster tanacetifolia* is one of the best known and loveliest of these larger cousins. It forms mounds a foot or more high on sandy soils of the Great Plains, producing 2" flower heads with bright yellow centers contrasting brightly with the luminescent lavender rays—a superb ephemeral for the wildflower meadow.

Aster

coloradoensis

I remember I first saw this plant in a photograph in Ruth Ashton Nelson's

Handbook of Rocky Mt. Plants. The picture showed a daisy with such a large head, proportionate to its leaves, of such a lovely pink shade-I discounted the whole thing, thinking it was some sort of trick of the camera. But then when I read Dwight Ripley's account of finding the plant, where he avers that this was the best alpine aster in America, I reconsidered. At the soonest opportunity I departed for South Park, entered the general area Dwight alluded to, and stumbled on the very same tufa hillock where he, too, first saw this star among our native asters. Tucked in this crevice and that over the entire hill-several acres in extent-were the trim, gray, jagged leaves of Colorado's namesake endemic aster. Each tuft consisted of several rosettes-over a half dozen in some instances-each of which in turn would have a 2-3" stem with its own reduced leaves culminating in prickly involucral bracts forming a spiny ball in bud, expanding to a shimmering pink blossom an inch and a half across.

It isn't for a year or two that the full glory of this plant reveals itself. In the



garden it produces its first flush of blooms in late spring, completely covering trim rosettes with dozens of sugar-pink daisies. Even if you forget to deadhead the plant, you can count on periodic repeats of this wonderful show throughout the summer months. In early autumn, the same plants that have flowered through the whole summer are still loaded with buds and open blooms.

Few plants seem to grow happily in such a range of conditions. Aster coloradoensis tolerates lime or acid conditions. It likes full sun but blooms just as well in half shade. Once it is established, you will find it hard to kill Aster coloradoensis in a trough—even if you forget to water. It seems to bloom more generously in open soil, however—it may like lots of nutrients.

In nature, Aster coloradoensis is almost entirely restricted to its namesake state. There are apparently a few colonies sneaking across the border into southern Wyoming in North Park, and I know it grows perilously close to New Mexico in the San Luis Valley. I have found it most commonly on a certain tufa cliff, and on a number of

290 Bulletin of the American Rock Garden Society Vol. 52:4

very unlikely roads in South Park where it can grow quite thickly in the borrow ditch along the highway, and even more densely on the steep roadcut above. Most of the parkland stations occur around 9000' elevation.

Romantics might be disappointed to find it growing ignobly next to asphalt. They are welcome to comb the tundra of the Mosquito Range, where we have found it growing in sparse colonies at almost 13,000'.

I find this aster particularly pleasing in the garden, where its repeated flushes of bloom bring to mind the clean, clear vistas where it grows wild. You will find it strikes easily from cuttings, while seed also will produce blooming-sized plants in a year or two. Lest you suppose all these *Machaeranthera*-style asters are exquisite, be warned that *Aster grindelioides* with such a superlative tuft of tiny leaves, growing on the choicest bunneries with the most aristocratic companion plants, lacks ray flowers altogether.

Xylorhiza

Just as the spiny, tap-rooted asters have been classified as Machaeranthera by botanists who love to carve up genera, another group within the genus has been segregated as Xylorhiza by many botanists in recent years. These are mostly very large, pale-rayed asters that form neat mounds up to 12" high from a woody taproot. The species I know best in this group is Aster xylorhiza (Xylorhiza glabriuscula) from the badlands of Wyoming. It can form wide colonies that glisten white from a distance among sparse Great Plains grassland, blooming for much of June in nature.

The larger and even showier *Xylorhiza venusta* is from the deserts of Utah and western Colorado. These seem to grow most vigorously on

rather barren sites that average less than 12" of rainfall a year. I remember driving a hundred miles through the San Rafael Swell one May accompanied along the roadside by a more or less continuous patchwork of this aster in full bloom with seas of pink and white Sego lilies.and stout columnar cacti (*Sclerocactus parviflorus*)—a spectacle one doesn't see every year.

These and their even more stunning Mojave cousins have thus far proven to be somewhat fussy to cultivate in a conventional rock garden. They will probably demand very dry conditions and semi-arid climates to adapt to garden culture. Someday they may become a mainstay of the young art of xeriscape.

Aster alpigenus

Anyone who visits the Middle Rockies at the height of the summer season is apt to find a grassy-leaved composite with decumbent stems 3-6" long ending in frilly, rayed flowers an inch or more across. These come in a multitude of hues that can be characterized as lavender, from nearly pink to nearly blue. It takes a while to decide this is an aster, it is so distinct. Aster alpigenus comes in two subspecies, varying in rather fine details, from Washington and southernmost British Columbia to the high peaks of northern and central Wyoming. As is the case with many asters, this is a plant of turfy meadows, thriving in competition with a welter of tiny sedges, grasses and rushes. We have found it growing alongside a tiny form of Dodecatheon, Myosotis alpestris, erigerons galore and Delphinium menziesii. It does best in the garden in a scree that's neither too lean nor too hot.

Don't be confused if you see *Townsendia alpigena* listed alongside *Aster alpigenus*. These are two very different names. The townsendia grows over much the same range; however, it has much grayer, spoon-shaped leaves in a dense rosette 2-3" across. It is a plant of screes and exposed rock outcrops.

Bush Asters

There are a handful of asters found over much of the continental United States that have been segregated into yet another distinct genus, Ionactis, by many botanists. These are the bush asters, quite woody at the base, with stiff, erect stems, including Aster linariifolius from the eastern half of the United States, and a handful of showy counterparts in the Rocky Mountains and Great Basin. This eastern toadflax aster may grow by the thousands along roadsides in New England, but it seems to be practically absent from gardens. I've planted a small colony of a dozen or so plants that has hardly seeded about at all, although the spectacle it produces would make seedlings very welcome. Lincoln Foster described the plant superbly in an early Bulletin of the American Rock Garden Society. If you would like to have these dense little candelabra mounds of lavender stars in your garden, seed can produce blooming-sized plants in a year or less.

The two western cousins of the toadflax aster are even smaller plants, with dusty blue, wavy margined, crisp-textured leaves half an inch long in stiff curls about erect stems to 6" tall. The rays of terminal clusters of heads are often deep purple-blue. *Aster scopulorum* has a huge range throughout the northern Great Basin far up into Idaho and Montana. It can flower from June to frost. It seems to favor exposed slopes among sagebrush, often near the welter of ornamental cushion plants one finds on the ecotone of sagebrush and grassy meadow. It grows with *Castilleja*, *Lesquerella*, *Calochortus nuttallii*, *Sphaeromeria nuttallii*, *Erigeron tweedyi* (with lavender daisies and round, powdery white leaves) and, of course, *Eriogonum ovalifolium* and *E. caespitosum*—and let's not forget penstemons. *Aster stenomeres* grows a bit farther east and north, Idaho to British Columbia, often at higher elevations. This has softer leaves up to an inch and a half long and stems to 12" tall. The flower heads are larger, too, up to 2" across.

This by no means exhausts the theme of asters in the West. We have seen and grown compact, deep violet forms of *Aster foliaceus* var. *apricus* that are lovely in wild, but bloom sparsely in the garden. Claude Barr's stunning pink *Aster kumleinii* 'Dream of Beauty' is a trifle too quick to spread, and tall for all but the largest rock gardens. It is now classed as a form of *Aster oblongifolius*. There are still dozens of species of asters that abound after the summer solstice. Many more will find their way into gardens with time.

A garden that contained representatives of all these new micro-genera would have vivid bursts of color long after the cool season alpines of spring are forgotten. There are asters that rise with the dawning of the flower season, and a good many last until the twilight of September and October when their bright stars seeem to shine even more brightly.

Drawings by the author

Panayoti Kelaidis gardens at Denver Botanic Gardens and spends as much time as he can exploring for decorative plants on alps, steppes and deserts of the world. He is a devotee of native plants, utterly excluding extraterrestrials.

Garden Etiquette

Showing Your Garden: A Modest Proposal

If you were selling your home, your realtor would recommend that you vacate the premises when he was showing the house. You know its defects and are perhaps all too likely to mention them. I suggest the same line of reasoning can be applied to showing your garden.

I know the argument that what makes your garden unique is you. Implicit in this is that to visit your garden in your absence would be to miss an important part of the experience. No doubt there is a great deal of truth in this. Only you can relate the history of your garden and of your efforts to turn a weed patch, thicket, or grove of trees into a beautiful bed or landscape. Only you can explain your idiosyncratic choice of plants, such as "They serve as food plants for butterfly larvae," or "That was during my hosta period," or "I never thought they would grow that large."

However, most gardeners are too modest. How often have you heard a gardener say, "Yes, I think it's a terrific garden, and you've come at just the perfect time"? Much more commonly, you hear remarks such as "I haven't had much time for weeding," or "This plant [or bed] looked much better last week [or last year]," or "We've lost so many plants this year," or "This tree needs pruning." It seems gardeners are a bit ashamed of their gardens and the state in which visitors find them.

As an alternative, I suggest having a knowledgeable friend show your garden. That way, he or she can point out your lovely color schemes and meticulous attention to detail, your thoughtful pruning of trees and shrubs, and much more, without sounding immodest. True, he won't know everything, but he will certainly sing your garden's praises (and yours) far more sweetly than ever you would. And what's more, you can reciprocate the favor.

We often have visitors dropping by our garden unexpectedly, mostly neighbors, people just passing by, or friends bringing friends or relatives. It may not be the greatest garden in the world—there I go again—but at least it stands out on the block. Needless to say, we are always behind in something, such as mowing the lawn, or weeding the beds, and we never fail to mention these lapses. Perhaps on these occasions we should call up the designated friend and then tell the visitor, "Your guide will be with you in half an hour."

-Bob Faden

Reprinted with permission of the newsletter of the Potomoc Valley Chapter of the North American Rock Garden Society.

Plant Portrait

Hedera helix 'Arborescens'

English ivy, *Hedera helix*, is usually seen covering a wall or enveloping the trunk and major branches of large trees. It can climb up 80' or more with the aid of aerial rootlets. The well-known, coarsely dentate or lobed ivy leaves are the juvenile form of the foliage. *Hedera helix* 'Arborescens' is a form with unlobed mature leaves. The most common forms of the species are easily rooted and easily grown. *Hedera helix* 'Arborescens' is propagated only from fertile stems (which bear flowers and produce fruit). These flowering stems are seen high on the tops of old vines.

A misapprehension which persisted for years was that the mature growth of *Hedera helix* 'Arborescens' was difficult or impossible to root. This was given as an excuse for the scarcity of this choice item. Yet various friends have taken cuttings from my plant and had no trouble rooting them. Still, this plant is rarely seen for sale.

Once rooted, the mature twigs of this selection no longer climb. Each develops into a grand evergreen shrub which in 10-15 years attains a height of 2' and a width of 3'-4'. The plant should not be fertilized if you wish to keep it compact. My own is in full sun, has good leaf color, and in late spring every twig is surmounted by an umbel of flowers.

This would be a fine background plant for a small rock garden and can be placed anywhere in a larger planting. The shiny, unlobed, evergreen leaves are attractive all year. The umbels of greenish-yellow flowers are attractive on close inspection, and they bear enormous amounts of nectar. I don't know any plant that attracts so many bees—and a dozen species of wasps. The insects are never aggressive while feeding, as I've discovered while working near the plant in the flowering season. Flowers are followed by black fruit, held well into the winter.

The genus *Hedera* is Eurasian; it occurs as far east as China. I have *H. nepalensis* (from Nepal, of course), which is hardy to about 0°F. It winter-kills occasionally and rarely gets taller than 12'-15'. The leaves are very nice.

Hedera shares the family Araliaceae with such plants as ginseng, devil's club, spikenard, and wild sarsaparilla. It is a native of Europe. Surely it should join other small-growing, broad-leaved evergreens so often featured in our rock gardens.

-Nickolas Nickou


Plant Portrait

Androsace foliosa

Poor Androsace foliosa! If only it had been called a fall-blooming primrose, everyone would want it. But, somebody once poor-mouthed it and called it "coarse" which it is, at least when compared to aretian androsaces, those classic, tight buns covered with overlapping blossoms, most often seen imprisoned in pots in alpine houses. As a result of its bad press, this apparently good-natured androsace seems to be quite rare in cultivation. It's too bad. Clear your mind of preconceptions and look at *A. foliosa* for what it is: a plant of great sculptural beauty that looks best in the open garden, where it produces a long succession of soft pink flowers from late July until hard frost.

At times this plant looks like a primrose, and at other times like a sempervivum, but what it doesn't look like is an androsace. In winter, there is a circle of old, withered leaves centered by a neat rosette about 1 1/4" wide, made up of small, sharply pointed leaves folded lengthwise into neat packages. As the weather warms, these open and elongate to form a starfish of light green leaves more than 1 1/2" wide and 4" long, virtually hairless except at the margins. In midsummer, a thick, brown, almost woody stem snakes out horizontally and at the tip, about 4" out, an umbel of pink, orange-eyed "primrose" flowers appears. The flowers are small, maybe a third of an inch across, and only a few open at any one time, but new tiers of buds keep forming, and the plant is never out of bloom. In fact, long after a new winter rosette has begun to form and the last flowers are nipped by a hard frost early in November, there are still unopened buds as well as pods splitting to release their contents of hard, black seeds.

Androsace foliosa is one of a small group of androsaces from the Himalaya and western China that grow in lower alpine meadows and scrubby woodlands. These large-leafed and rosaces are quite closely allied to primulas, and they and their nearest relatives fall within the group of *chamaejasme*. These include the androsaces which are most easily grown in the open garden, since they seem to tolerate summer heat and humidity: A. sarmentosa, A. lanuginosa, A. villosa, and A. sempervivoides, all of which make rosettes at the ends of strawberry-like runners. These are popular and well-known plants; by contrast, the large-leafed androsaces are rarely seen in gardens. Androsace geranifolia (stoloniferous) and A. rotundifolia (no stolons) both have leaves and long-stemmed umbels of flowers which look much like one of the Japanese woodland primulas. Then there are two that are easily confused with A. foliosa: A. spinulifera (the winter rosette is round and made of hard, spiky leaves while the umbels of lilac flowers appear on tall stems among upright, rather hairy leaves) and A. strigillosa (the winter rosette is also round but quite woolly, and the flowers are most often white with a red reverse). There is a small version of A. strigillosa called A. wardii, but it may not be in cultivation, though it will probably appear



as more botanists are able to visit western China. Another androsace from that area, this time a small relative of *A. spinulifera*, is already beginning to appear in the seed exchanges; it has scarlet flowers and is called *A. bulleyana*.

Truth to tell, the literature on these androsaces is extremely confusing. Androsace foliosa, for example, is often described as having hairy leaves and purple flowers, but in their classic monograph on the genus (Androsaces, published by the Alpine Garden Society in 1977 and reprinted in 1988), George Smith and Duncan Lowe describe the leaves as smooth and the flowers as soft pink. On the other hand, they describe A. foliosa as being stoloniferous while they say A. spinulifera is not, and A. strigillosa often puts up stems bearing leafy rosettes instead of flowers. Some of these root down. My "foliosa" acts that way-but only if I firmly pin the rosette down with a rock. Otherwise my plant most certainly doesn't have stolons; under optimum growing conditions it would like to form a mound of rosettes all growing from a rather woody center. In other respects-the shape of the winter rosette, the smooth leaves, and the extremely long bloom season-it meets the Smith-Lowe criteria for A. foliosa. Of course, the experts all agree that most plants of A. foliosa seen in gardens are really A. strigillosa, so who knows? After reading all the contending botanical descriptions, I sometimes think my plant must be a hybrid with the qualities of both parents. It was grown from seed offered as "A. foliosa" several years ago in one of the seed exchanges. Two seedlings resulted, but the one potted for the alpine house died before flowering. Either the soil mix was too austerely sandy, or the plant just hates pots. Some plants do.

As might be expected from its habitat, *A. foliosa* prefers to grow in light, dappled shade. In my garden in eastern Massachusetts (zone 6) close to sea level, the plant gets some morning sun, but most of the day it is in the light shade cast by tall pine trees. The soil is rather acid, sharply drained, but with far more organic material than most androsaces care for—a mix suitable for primulas or gentians is about right. Smith and Lowe report that the resting rosette "tends to rot in winter," but in my climate, the rosettes are more likely to suffer from wind-burn during subzero, snowless periods. A light covering of hay, evergreen branches, or Reemay seems to offer sufficient protection.

-Joan Means

opposite, Androsace foliosa. Drawing by Joan Means

Japanese Violets An Introduction

by Kim Blaxland

In spring of 1994 I was invited by Dr. Jun'ichi Miki to visit Japan to study violet species in the wild and at the Japanese Violet Society's exhibit at the Hyogo Flower Show. Dr. Miki, who has collected violet species for over 40 years, is a leading member of the J.V.S. and author of a book about violets, "Sumire Jiten." At 82, he is still practicing as a pediatrician and was a most delightful, thoughtful host. Another active J.V.S. member, Mr. Iizuka, who was my guide in the field and host in the Himeji area, was very helpful in every way.

The area I visited is west of Osaka, centered on Fukusaki and Himeji with visits to Mt. Sepiko in the north, and Kyoto. The time was the second week in April, also, by coincidence, Cherry Blossom week.

With limited space for ornamental gardening, cultivation of small plants like violets is very popular in Japan. Hybridization of violets has produced many interesting named and unnamed cultivars. Natural hybridization is also common among species in the wild.

The three-day spring show at the Hyogo Flower Centre was in a large park setting. The J.V.S. exhibit displayed nearly 200 pots of Japanese species violets, natural and cultivated hybrids, and a small number of foreign species—a fascinating collection. There are 58 recorded species of violets in Japan. The most stunning cultivar on the show bench was a cross between *Viola eizanensis* and the redflowered form of *Viola chaerophylloides* producing large flowers the petals of which were white on the outside but bright crimson-red on the inside with a fine white outline. The leaves were very divided, like those of both parents (see photo, p. 303).

Many native species were growing wild on the grounds of the Flower Centre. Viola sieboldii and its variegated leaf form were both growing in semi-shaded areas. The tiny plants were 4-5 cm. high, its white flowers with pink-purple sepals and large, rounded, pink spurs held well above the leaves on purple pedicels. Pale gray-green outlined the veins of the variegated leaf form, the underside of the leaves of both forms was purple (see photo, p. 302). A larger lowland species, Viola japonica, common to all Japan, was growing in part sun, its ovate leaves pubescent on the top and

298 Bulletin of the American Rock Garden Society Vol. 52:4

purple underneath. The large flowers had narrow purple petals. I saw a white-flowered form growing on Mt. Sepiko in the north, but the most attractive was the variegated form on the show bench with leaves of a yellow background splattered with dark green spots (photo, p. 301).

Three stemmed species were flowering at the Centre. In the sun at the edge of the car parking lot, Viola obtusa produced rounded, fragrant, purple flowers each with a large, contrasting, central white eye. The leaves were cordate with rounded tips. Viola grypoceras, also in full sun, was very floriferous. Showy, large, pale mauve flowers were held well above the foliage. The leaves were more pointed and obviously serrated. White- or pink-flowered forms of V. grypoceras can occur. A mountain form has more cuneate leaves, and there is a form in which the leaves have deep red veining in the center. Viola ovato-oblonga was growing in sun to part shade

under deciduous trees. Its pale mauvepurple flowers had a less obvious eye, no perfume, and more pointed leaves on the upper branches. The leaves had dark purple veining especially in the center, some purple coloring on the underside, and dark purple petioles. Dr. Miki has found and propagated a flore-plena form of *Viola ovato-oblonga*. *Viola obtusa* and *V. ovato-oblonga* were hybridizing here also.

During the week I was shown five forms of *Viola violacea*. The normal species type growing on the more sunny edge of a path through woods near Himeji had mid-pink flowers, dark pink-purple pedicels and petioles, elongated leaves, green on top and purple underneath. A variegated leaf form, *Viola violacea* f. *versicolor*, with paler green outlining the veins of the top of the leaf, produced pale pink flowers (photo, p. 304). It grew on exposed sunny roadside slopes of Mt. Sepiko. Only three colonies of a rare black-leaved form have been found.



Viola violacea

Introduction to Japanese Violets 299



Viola yedoensis

With white or pale pink flowers, red petioles and pedicels its coloring was very dramatic at flowering time; later in the season the leaves are not as black (photo, p. 304). *Viola violacea* var. *makinoi* growing in semi-shade on the Flower Centre grounds had deep pink flowers, long red-purple petioles and pedicels, and narrower, elongated, dark green leaves (photo, p. 301). All forms were between 6 cm. and 9 cm. high.

Along the roadside on south-facing slopes beside a small cemetery we found *Viola yedoensis*. This very pubescent species had large, dark purple flowers that faded in the full sun. A white-flowered form also occurs. This should not be confused with *Viola yezoensis*, a different species.

Three very common species are so prolific that they are weeds in any open sunny ground. The Japanese word for violet, "sumire," is also the Japanese name of the species *Viola mandshurica*, the most common violet found all over Japan. Many localized forms of this species occur. Flowers of

most forms are deep purple, but there are many variations(photo, p. 302). These robust plants have long, narrow leaves, but the most distinguishing feature is the constriction on both sides of the top of the petiole. Viola betonicifolia var. albescens has leaves similar in shape to V. mandshurica but does not have the constriction at the top of the petiole. Flower color is usually white with purple striations. Navy or pink striations can occur. There is also a pure white form, and a variegated leaf form.

The wide range of the species stretches southwest through Asia, dividing into


two arms, one spreading west towards the Himalayas, the other through New Guinea to southeastern Australia. *Viola confusa* ssp. *nagasakiensis* grows in all Japan except Hokkaido. It has smaller, purple flowers on long petioles. The two top petals point stiffly up, the lower three point downwards, with the horizontal sepals showing in the space left in the middle. The small, narrow, spring leaves grow larger and much wider at the base in summer.

One memory that will always stay with me was the beauty of a small Buddhist temple, O-Shi-Ji, surrounded by blossoming cherry trees and heavily scented *Spiraea* bushes in the late afternoon light. I am very grateful for the overwhelming hospitality of everyone I met.

Drawings by Lynn Janicki

Kim Blaxland is an Australian who gardens near Philadelphia where she moved six years ago from the Netherlands.

300 Bulletin of the American Rock Garden Society Vol. 52:4



Viola violacea var. makinoi (p. 300)

Viola japonica forma variegata (p. 299)



Viola sieboldii (p. 298)

photos, Kim Blaxland

Viola mandshurica var. mandshurica forma albovariegata (p. 300)





Viola eizanensis x chaerophylloides, red form (p. 298)





Viola violacea, black variegated leaf (p. 300)

photos, Kim Blaxland

Viola violacea forma versicolor (p. 299)



304 Bulletin of the American Rock Garden Society Vol. 52:3

Books

Encyclopaedia of Alpines, Kenneth Beckett, Editor. AGS Publications, Ltd.: Pershore. Two volumes, hardback. 1411 pp. Price, \$315.00 postpaid, by check or credit card to AGS Publications, Ltd., AGS Centre, Avon Bank, Pershore, Worcestershire, WR10 3JP, Great Britain. ISBN 0-900048-63-8.

The long-awaited *Encyclopaedia of Alpines* is finally here! A remarkable achievement, it covers nearly 1000 genera and will be the standard rock garden reference for the foreseeable future.

The coverage of genera and species is impressive. Each genus is well introduced, and the species are described with their key botanical features and natural habitats. As promised in the introduction, a significant number of Andean and Australasian species are included. These plants have been generating a lot of excitement within the last few years, but until now comprehensive information has been difficult to find in one place.

The book is illustrated with a generous number of color plates, and the line drawings are useful, especially where several species of the same genus are shown together. It would be nice to see the entries on favorite North American genera, such as *Eriogonum*, expanded. Deficiencies like this seem to occur where taxonomic work is overdue and good monographs are lacking. Cultural information is concise and very useful, but North Americans will have to extrapolate for their local climate.

The book is generally consistent and complete, but I have two significant reservations. First, anyone expecting to use the *Encyclopaedia* for identification will find it rather clumsy. Unfortunately, there are no keys to the genera or species—these are becoming distressingly rare throughout contemporary horticultural literature. Secondly, the number of cultivars listed for each species varies greatly. For example, there are over eight pages of detailed *Sempervivum* cultivar descriptions, while very few are listed for *Saxifraga* or *Primula*.

Not since Farrer's *The English Rock Garden* (1919) have rock gardeners had such a complete reference to alpines in cultivation. What a pleasure it is to go to one work and find useful information on just about any plant one might want to grow. The serious rock gardener will find the substantial investment worthwhile.

-Robert Bartolomei

A Garden of Conifers—Introduction and Selection Guide, by Robert A. Obrizok. Second edition, revised and expanded, 1994. Capability's Books: Deer Park, Wisconsin. 117 pp., 50 color photographs. 11" x 8.5". ISBN 0-913643-08-4. \$24.95, paperback; NARGS Bookstore, \$20.00.

Don't let the title of this book put you off! Few rock gardeners are likely to be interested in having "a garden of conifers." Of course, the author, Robert Obrizok of New York State, has one. But the book is really an introduction to dwarf conifers for the garden and a guide to their selection, significant because it describes conifers available in the United States and Canada, whereas previous conifer books have been written by Europeans.

What are dwarf conifers? They are naturally slow-growing small trees that attain only a small fraction of the size of their species. Dwarf conifers are natural genetic mutations, occurring as dwarf seedlings of a normal tree or coming from an unusual dwarf cluster of twigs called a "witch's broom" on an otherwise normal tree. Dwarf conifers may retain the color and shape of the species, but usually have more dense branching and smaller needles.

Why dwarf conifers in rock gardens? Their small size and year-round evergreen presence suggest their use as accents, anchors or backdrops for rock garden plants, which are usually small, more fragile alpine, saxatile or woodland plants. And the dwarf conifers' variety of shapes, colors and foliage textures makes them instantly appealing and continuously rewarding as companion plants in the rock garden.

Author Robert Obrizok presents salient facts on the culture of conifers in general and then describes the unique characteristics and cultural requirements of each conifer genus. A section entitled "A Conifer Sampler" gives information about 31 cultivars across the spectrum of genera, including some of the author's favorites. However, since ten of the evergreens listed have yellow foliage, his list seems skewed beyond the average gardener's taste.

All this is a preamble to the main body of the book, which is a descriptive list of 2,550 conifer cultivars generally available here. The presentation is organized by botanical name and provides a brief description of each cultivar, including size, growth habit, color, and hardiness zone. But one wishes for more than a line or two describing the more popular or most highly regarded plants. A novel innovation is the use of symbols for size and shape before each plant name, which makes it easy for the reader to search for conifers of the character he is interested in.

Superb color photographs show off over 60 cultivars, mainly from the gardens of the author and his brother and from the National Arboretum in Washington, D.C.

The book concludes with four useful lagniappes: 1) explanations of the meanings of botanical names of the species; e.g. *scopulorum*—Latin—of the cliffs; 2) a list referencing common names to botanical names; 3) a directory of 22 principal conifer nurseries in the USA and Canada; and 4) a bibliography.

Obrizok abundantly conveys his enthusiasm for the usefulness of dwarf conifers in the garden. Rock gardeners will appreciate that he has filled a void in North American books on this important companion for their gardens.

-Clark Coe

Waterscaping: Plants and Ideas for Natural and Created Water Gardens, by Judy Glattstein. 1994. A Garden Way Publishing Book. Storey Communications, Inc. Pownal, Vermont. 184 pp., paperback (\$18.95) and hardcover (\$27.95).

Occasionally there comes a book that could rightfully include in its title the word "Complete." Judy Glattstein's just published text on waterscaping is one of the few. If I had been collecting all the articles from various magazines about water gardening that I thought worth saving, I would now put them in the "dead" file and substitute in their place this one book.

Glattstein takes us through the realm of gardens from the natural wetlands to pools and ponds and on to water gardens in containers. Important variables such as sun and shade are considered. Various ecosystems are also well defined and suitable plants suggested. And, no, this book is not just another dictionary of plant names. The shaded window inserts throughout the book give details about selected related topics, another excellent feature. Of course, in my opinion, a book on gardening must include color pictures to increase the adrenaline flow within the body. This requirement is well met.

Glattstein is an author, lecturer, and landscape designer who currently lives in Connecticut. This is her second book on gardening, and it is sure to be well received: it will appeal to both the novice and to the most sophisticated gardener. Simple facts presented in a refreshing manner are its backbone.

-Bobby G. Wilder



Viola obtusa



NARGS COMING EVENTS

Winter Study Weekends_ Eastern: The CONTAINED ALPINE

January 27-29, 1995 Manhattan, New York

at the Roosevelt Hotel

Western:

February 24-26, 1995 Tuckwila, Washington

Annual Meeting ______ Springtime in the Berkshires

June 2, 3, & 4, 1995

Pittsfield Massachusetts

at the Berkshire Hilton Inn, sponsored by the Berkshire Chapter.

Speakers:

Tass Kelso, Geoffrey Charlesworth, John Spain, Jim Archibald.

Two full days of garden visits:

the Berkshire Trail tour—the colonial garden of Maryjane and Carl Beach, the historic rock garden at Smith College, and the hilltop forest garden of Clifford Desch; the Berkshire and Litchfield Hills tour—the extensive hilltop garden of Norman Singer and Geoffrey Charlesworth , the sparkling hillside garden of Ruth and Herbert Sheppard, and the unique hillside moraine of John Spain.

This full weekend includes a Plant Show and Plant and Book Sale. Mark your calendars now. Don't miss this opportunity. Look for our brochure in the winter *Bulletin* or write for advance information to:

Shirley Redington, Registrar

1169 Mohawk Road, Schenectady NY 12309-1607

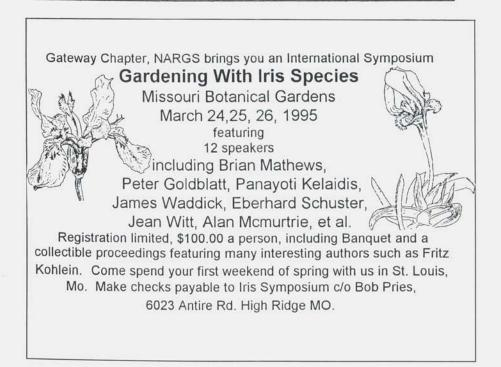
Manhattan Chapter of NARGS invites you to join us at the Roosevelt Hotel in Midtown Manhattan for the

Winter Study Weekend JANUARY 27-29, 1995 THE CONTAINED ALPINE



in Pots*Pans*Troughs*Raised Beds*Alpine Houses Speakers include: Dr. Alfred Evans, RBG, Edinburgh... Steve Doonan, Grand Ridge ...Bob Bartolomei, NYBG... Michael Slater..Anne Spiegel..Anita Kistler..Mary Homans John Jacobus.....Roberta Berg.....Lawrence Thomas

Information: Registrar: Jacques Mommens, PO Box 67, Millwood, NY 10546 Plant Show: Steve Whitesell, 150-67 Village Rd, Kew Garden Hills, NY 11435



THE CUMMINS GARDEN

DWARF RHODODENDRONS DECIDUOUS AZALEAS DWARF EVERGREENS COMPANION PLANTS Yes, We Ship!

Catalog \$2.00

(Refundable With Order)

Phone (908) 536-2591 22 Robertsville Road Marlbo

Marlboro, NJ 07746


COLLECTORS DWARF BULBS

Our catalogue contains many old favorites for Garden andAlpine House. In addition, we offer numerous rare and new introductions.

Full and Descriptive Catalogue \$3.00

POTTERTON & MARTIN

Nettleton, Nr. Caistor, North Lincs. LN7 6HX, ENGLAND Tel/Fax 44-1472-851792



THE PERMANENT METAL LABEL

A 11 1 A 1 A 1	00 (010 (0
A- Hairpin Style Markers	30 for \$12.60
B- Plant or Shrub Labels	100 for \$8.70
C-Cap Style Markers	30 for \$13.00
D- Swinging Style Markers	30 for \$11.40
E- Rose Markers	30 for \$11.90
F- Tall Display Markers	30 for \$15.20
G-Tall Single Staff Marker	s 30 for \$12.90
H- Flag Style Markers	30 for \$10.95
J- Small Plant Labels	100 for \$8.25
K- Tie-on Labels	100 for \$13.30
M-Miniature Markers	30 for \$11.00
PO Box 93-E, Paw Paw, I	
Quantity Prices Av Prices Include Prepa	

Northwest Native Seed

Wild collected seed from the Pacific Northwest, California, Utah and Nevada. A selection of over 750 alpine, steppe, and woodland species - many of which are suitable for troughs and raised beds - will be offered in this year's catalogue. Allium, Calochortus, Fritillaria, Iris, Lilium, Astragalus, Lewisia, Polemonium, Penstemon, Eriogonum, Gilia, Draba, Phlox, Erigeron, Townsendia are a few of the genera well represented in the catalogue. For a catalogue send \$1.00 to

> Northwest Native Seed Ron Ratko 915 Davis Place South Seattle, WA 98144

North American Rock Garden Society

Join Today!

Benefits of Membership Include: Beautiful, Colorful Quarterly Bulletin; Seed Exchange offering Thousands of Species of Seed at Low Prices; Spectacular National Meetings; Meet Fellow Gardeners

Send \$25 to:

Jacques Mommens Executive Secretary, PO Box 67, Millwood, NY 10546

310 Bulletin of the American Rock Garden Society Vol. 52:4



Hypertufa Troughs Handcrafted with the look of weathered stone

Mail Order U.S. Only

For Further Information Send SASE

KAREN HARRIS 200 East Genesee St. Fayetteville, NY 13066

THE RUGGED NEWFOUNDLAND

Walk through alpine meadows, hike the eerie, alien landscape called the Tablelands. See whales, moose, caribou; gannet & puffin colonies; the fjords of Gros Morne. Stay at local inns



World Travel to Enrich Your Mind and Awaken Your Senses

Weekly Departures July & August from \$650 U.S. Custom, family-priced itineraries available.

Call for information: 800-643-0060 203-868-1710 Washington Depot, CT 06794

CHEHALIS RARE PLANT NURSERY 2568 Jackson Hwy., Chehalis, WA 98532 Herb Dickson, Prop. After 30 years of selecting and breeding, I have developed an improved strain of Garden Auricula with a complete palett of color Garden Auricula - 75 seeds per packet Brown Yellow Mixed Blue Picotee Red White Petite Hybrids Exhibition Alpine - 75 seeds Hand pollinated Double Auricula 15 seeds Hand pollinated Show Auricula 20 seeds Red Self. Yellow Self - Green Edge Primula Florindae - 150 seeds or more Mixed Candelabra - 200 seeds or more All packets \$2.00 each 50 cents postage & handling in U.S. & Canada

Other foreign orders \$1.00 postage & handling Washington residents add 7.5% sales tax MINIMUM ORDERS 3 packets

NATURE'S GARDEN

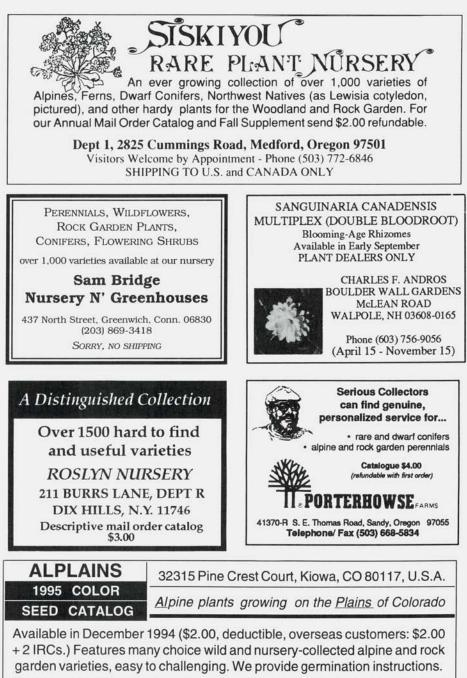
Woodland and Rock Garden Perennials incl. Primulas Gentiana & Edelweiss Write for Plant List Please Send First Class Stamp

> 40611 Hwy 226 Scio, Oregon 97374

EUROSEEDS

Unusual and rare seeds of alpine and bulbous plants from various areas of the world such as: Tien-Shan, Africa, Spain, the Alps, etc. Some selected garden seeds are also available. Please send \$2.00 (in bills only) for our descriptive October catalog to:

Mojmir Pavelka P.O. Box 95 74101 Novy Jicin Czech Republic



Aquilegia, Astragalus, Callirhoe, Campanula, Claytonia, Collomia, Draba, Eriogonum, Eritrichium howardii, Eustoma, Gilia caespitosa, Hymenoxys lapidicola, Kelseya uniflora, Leptodactylon, Lepidium, Leucocrinum montanum, Penstemon, Phlox, Polemonium, Primula, Silene, Shoshonea pulvinata, Townsendia, Zinnia grandiflora and many more!



Mt. Tahoma Nursery

Alpines for the Enthusiast

Rick Lupp (206) 847-9827 Alpines, Washington State Natives, Species Primulas, Troughs and Trough Plants Dwarf Shrubs

Nursery open weekends and by appointment

Send \$1.00 For List 28111-112th Avenue E., Graham, Washington 98338

THE PRIMROSE PATH

R.D. 2 Box 110 Scottdale, PA 15683

Choice and unusual perennials, alpines, woodland plants, all nursery-propagated. Specializing in new hybrids and selections from our breeding program, species Primulas and Phlox, native wildflowers, western plants adaptable to the East. *Mail-order Catalog* \$1.50 (412) 887-6756



Primula veris

THE ALPINE GARDEN SOCIETY

Membership of the Alpine Garden Society puts the American Alpine gardener in close touch with those throughout the world who share his interest in one of the most absorbing branches of horticulture. The Quarterly Bulletin of the A.G.S. is respected internationally as one of the most informative publications of its kind. It will bring into your home a distillation of the experience and ideas of some of the finest gardeners, plant explorers, and horticultural thinkers of our time.

Among the many other benefits of the Society, its uniquely comprehensive seed list alone is worth more than the modest subscription of \$32.00 US. For Overseas Members Apply to:

The Secretary, The Alpine Garden Society

AGS Centre, Avon Bank, Pershore, Worcestershire WR10 3JP, England




American Penstemon Society



Learn all about the largest genus of flowering plants endemic to North America. Bulletins twice a year, seed exchange, round robin correspondence, and yearly meetings. Join us by sending \$10

to Ann Bartlett, 1569 South Holland Court, Lakewood, Colorado 80232.





New England grown Heather

We grow the hardy cultivars of Calluna and Erica in 4", 5 1/2" and 1 gallon pots. Excellent availability of cultivars selected for their unique foliage and flower color. Visit our garden shop April-Oct.We ship UPS the year-round! Wholesale-Retail

Color catalog loaded with all the information you will need in selecting plants for your garden only \$1.00. (508) 349-6769



PETITE ALPINES LOW-GROWING PERENNIALS SELECTED SHADE-DWELLING PLANTS Some choices are: Allium cyaneum, Arabis androsacea, Dryas octopetala 'Minor', Gypsophila nana, Hylomecon japonicum, Iris gracilipes, Primula modesta alba, Sedum sieboldii, Solidago cutleri, Tiarella wherryi, and a variety of other favorites. WOODLAND ROCKERY 6210 KLAM ROAD **OTTER LAKE, MI 48464** Mall order catalog \$1.00 Shipping within USA only All plants nursery propagated Marty and Sandy Jones olorado Alpines, Inc Grown at 8,000' in the Rockies, our plants are hard and hardy Plants shipped in 2-1/4' pots to help insure healthy arrival and transplant. Shipped regular or blue label U.P.S. Send \$2 (\$5 for overseas) for catalog. P.O. BOX 2708 AVON, CO 81620 (303) 949-6464 Unique and Unusual Plants 1000 Hardy Perennials Including Penstemons, Dianthus, Salvias and Northwest Natives Catalogue: \$2.00 - Refundable With Purchase 20300 N.W. Watson Road, Bin 1- Scappoose, OR 97056 WESTERN WILDFLOWERS over 1000 varieties, nursery propagated plants WILDFLOWERS, PERENNIALS, WESTERN SHRUBS & TREES for free catalog, WRITE OR VISIT AGUA FRIA NURSERY 1409 Agua Fria St. Dept. ARG, Santa Fe, NM 87501

WE-DU NURSERIES

A SPECIALTY NURSERY WITH AN INTERNATIONAL REPUTATION, FEATURING:

American and Asiatic wildflowers; unusual perennials; rockery plants; species iris and daylilies; ferns and fern relatives; hardy and tender bulbs. All nursery propagated.

Catalogue (over 650 items) \$2.00, refundable with first order. Sorry, no shipments to CA, AZ, or HI.

We enjoy having visitors; please call ahead for directions and hours.

RTE. 5, BOX 724, MARION, NC 28752-9338

TEL. (704) 738-8300

WOODLANDERS

NURSERY GROWN TREES, SHRUBS, PERENNIALS, SOUTHERN NATIVES & EXOTICS

Please send \$2.00 for mail-order list


WOODLANDERS, DEPT. RG 1128 COLLETON AVENUE AIKEN, SC 29801

Pacific Horticulture

a magazine about plants and gardens of the west

illustrated color quarterly

annually, in US currency: US \$15; Canada & Mexico \$18; overseas \$20 write to: Circulation Department PO Box 680, Berkeley, CA 94701



Portland, OR 97236 USA FAX (503) 762-0289

SEED GERMINATION THEORY AND PRACTICE By Norman C. Deno

The only book you need on seed germination. Extensive data on 146 families, 803 genera, and over 2000 species. Optimum conditions for germination are given for nearly evers species studied. Extensive data on the effects of gibberelic acid on seed germination. Extensive discussion of the theory and principles governing seed germination. The second edition is priced at \$20 (postpaid by surface mail anywhere in the World). Order from Norman C. Deno, 139 Lenor Drive. State College PA 16801 USA

Vild Collected and Cultivated Seed of Cushion and Saxatile Plants Send \$1 for November catalog to PO Box 200483, Denver, Colorado 80220.



OVERSTOCK SALE-50% OFF

Annuals, by R. Proctor	\$15.00
Perennials, by R. Proctor	\$15.00
Catalog of the Colorado Flora, by W.A. Weber & R.C. Wittmann	
Country Gardens, by N. Williams & R. Sawyer	
Rare & Endangered Plants of Oregon, by D.C. Eastman	
The Year In Bloom, by A. Lovejoy—AT COST	
L.L. Foster Drawings—Inquire	

NOW COLLECTOR'S ITEMS—WHILE THEY LAST!—40% OFF, Postpaid with book order Decal —ARGS Dodecatheon—specify glue on front or on back......\$75 ARGS Shoulder Patch\$1.00

A Gardener Obsessed: Observations, Reflections, and Advice for other Dedicated Gardeners*, by Geoffrey Charlesworth, recipient of the NARGS Award of Merit and the Carlton Worth Award for distinguish writing. Just off the Presses!......\$20.00

BOOKS	* denotes hard cover
Alpine Gardening*, by Roy Elliot	\$20.00
The Alpine House*, by R. Rolfe	
Alpines in Sinks and Troughs, by Joe Elliot	
Alpines The Easy Way, by Joe Elliot	\$6.00
Alpines: The Illustrated Dictionary*, by C. Innes-NEW, Pub. Dec. '94	\$32.00
Alpine Wildflowers, by D. Strickler	\$8.00
Androsaces, by Smith & D. Lowe	\$9.00
Aroids*, by D. Brown-Now Out of Print	
Asiatic Primulas, by Roy Green	
Auriculas*, by B. Hyatt	\$14.00
Azaleas*, by F. Galle	\$56.00
The Bernard Harkness Seedlist Handbook	
Best Bulbs for Temperate Climates*, by J. Hobbs & T. Hatch	\$26.00
Bitterroot, by J. DeSanto	\$10.50
Cape Bulbs*, by R.L. Doutt-NEW	\$28.00
A Century of Alpines, by AGS	\$22.00
Color Encyclopedia of Garden Plants and Habitats*, Köhlein &. Menzel-NEW, Nov. 'S	94\$40.00
Concise Flowers of the Himalaya, by O. Polunin & A. Stainton	\$29.00
Conifers for your Garden*, by Adrian Bloom	\$15.00
The Crocus*, by B. Mathew	\$20.00
Crocus and Colchicum*, by E.A. Bowles	\$13.00
The Dolomites, by R. Farrer-Now Out of Print	\$8.00
Ferns for American Gardens, by J. Mickel-NEW	\$48.00
Ferns to Know and Grow, by F.G. Foster	
A Garden of Conifers, by R.A. Obrizok	\$20.00
The Gardeners Guide to Growing Hardy Geraniums*, by T. Bath & J. Jones	\$24.00
The Gardeners Guide to Growing Hellebores*, by G.Rice & E. Strangman	\$20.00
Garden Flowers from Seed, by C. Lloyd & G. Rice -NEW, Pub. Oct., '94	\$16.00
The Genus Arum*, by P. Boyce-NEW	\$42.00
The Genus Cyclamen*, by C. Grey-Wilson-Now Out of Print	\$22.00
The Genus Dionysia*, by C. Grey-Wilson-Now Out of Print	\$32.00
The Genus Hosta*, by W.G. Schmid	

N · A · R · G · S BOOKSTORE

The Genus Lewisia*, by B. Mathew-Now Out of Print	\$23.00
The Genus Pleione*, by P. Cribb & I. Butterfield-Now Out of Print	\$25.00
The Genus Primula, by J. Halda	
Growing Alpines in Raised Beds, Troughs & Tufa, by D. Lowe	
Growing Bulbs*, by M. Rix-Now Out of Print	
Growing Winter Hardy Cacti, by J. Spain-NEW, expanded edition	\$10.00
Hardy Plants & Alpines, by Alan Bloom-NEW	\$24.00
Himalayan Cobra Lillies (Arisaemas)*, by U.C. Pradham	\$24.00
Index of Garden Plants: The New RHS Dictionary*, by M. Griffiths	\$48.00
The Land of the Blue Poppy, by F. Kingdon-Ward-Now Out of Print	\$10.00
Making the Most of Conifers & Heathers, by Adrian Bloom-NEW	
Manual of Alpine Plants*, by W. Ingwersen-Now out of Print	
Mystery Rivers of Tibet, by F. Kingdon-Ward—Now Out of Print	\$8.00
A Naturalist in Western China, by E. Wilson-Now Out of Print	
The Opinionated Gardener*, by G. Charlesworth-Now Out of Print	
Orchids of the Western Great Lakes*, by F. Case	
Pests & Diseases of Alpine Plants*, by P.R. Ellis, et alNEW	\$36.00
Plant Hunting on the Edge of the World, by F. Kingdon-Ward-Now Out of Print	\$8.00
Pool & Waterside Gardening*, by P. Robinson	\$16.00
Porophyllum Saxifrages*, by R. Horné	\$40.00
Primula*. by J. Richards	\$40.00
Primulas of Europe & America*, by Smith, Burrow & Lowe	\$30.00
Rainbow Bridge, by R. Farrer-Now Out of Print	\$8.00
Random House Book of Bulbs, by Phillips & M. Rix-NEW	\$20.00
Random House Book of Perennials, Early, Vol.1, by -NEW	\$20.00
Random House Book of Perennials, Late, Vol.2-NEW	\$20.00
Rocky Mountain Alpines*, by Alpines '86-Now Out of Print	\$30.00
Saxifrages, by W. Harding—NEW color edition	\$16.00
Sedum: Cultivated Stonecrops*, by R. Stephenson-NEW, Pub. Nov., '94	\$40.00
Seeds of Wildland Plants*, by I.A. Young & C.G. Young	\$20.00
Shade and Color with Water-Conserving Plants*, by J.E. Walters & B. Backhaus	\$30.00
Successful Southern Gardening, by S. Ladendorf	\$10.50
Succulents: The Illustrated Dictionary*, by M Sajeva & M. Constanzo NEW	\$32.00
Trees of Georgia and Adjacent States*, by C.L. Brown & L.K. Kirkman	\$27.00
The Valley of Flowers, by F.S. Smythe-Now Out of Print	\$10.00
Wildflowers in Your Garden, by V. Ferrenia—NEW	\$28.00
Woody Iridaceae*, by P. Goldblatt-NEW	\$24.00
The World of Magnolias, by D. Calloway	\$36.00

Order now for Christmas. Please mail inquiries and orders to:

Ernie O'Byrne, North American Rock Garden Society Bookstore 86813 Central Road, Eugene, OR 97402 USA

Please print name and address clearly. Country of origin and postal code must be included. Allow 8-12 weeks for overseas shipment. Orders must be prepaid in US dollars by check on a US bank or by intl. money order (VISA and MC accepted—include signature, date of exp., and full acct. #). Add postage and handling

First Book, US	\$3.00
Each Additional Book	\$1.50
First Book Outside US	\$5.00
Each Additional Book abroad	\$2.50

This is a partial listing. For additional titles, see previous bulletins, or write.

Index to Volume 52____

Scientific Names of Plants

Abies		hedraeantha	91
concolor	245	helvetica	93
koreana	245	hirtella	91
lasiocarpa	245	lactaea	91
pinsapo	245	lactiflora	92
procera	245	lanuginosa	93,295
Acantholimon araxanum	212	mathildae	88,92,96
Acanthopanax sieboldianus	33	x 'Millstream'	90
Acaulimalva engleriana	138	muscoidea	90
Acer		obtusifolia	91
palmatum	26,274	pubescens	91
palmatum v. dissectum	245	pyrenaica	90
pennsylvanicum	11	rotundifolia	295
saccharum	11	sarmentosa	92,94,130,295
shirasawanum	184	sempervivoides	92,295
spicatum	11	septentrionalis	92
Aconitum		spinulifera	295
reclinatum	11	strigillosa	295
uncinatum	11	vandellii	65,93,214
Adiantum		villosa	88,90,96,207,295
pedatum 'Japonicum'	180C,183	wardii	295
venustum	178C,181	Anemone	
Adonis vernalis	165	caroliniana	224C,227
Aethionema armenaum	212	narcissiflora	166,222C
Agapanthus campanulatus ssp. patens	194,203C	nemerosa	56
Ajania xylorrhiza	131	ranunculoides	56
Albuca	189,193	Antennaria dioica	112
Allium	189	Aptosimum	
geyeri	112	procumbens	190,197C
Alnus		spinescens	190,197C
glutinosa	53	Aquilegia	
serrulata	11	jonesii	93,143C,216,275,285
Aloe		saximontana	207
aristata	193	Arabis	
ecklonis	193	alpina	166
Alstroemeria	139,140	androsacea	91
Aloinopsis spathulata	189	bryoides	88,91,96,131
Alyssum		lyrata	12
davisianum	95	Arctostaphyllos	
propinguum	93	x nevadensis	252P,255
pulvinaris	94	patula	255
Amianthium muscaetoxicum	12	pringlei	256
Anacampseros	186	pungens	256
Anchusa caespitosa	94	uva-ursi	255
Andromeda polifolia 'Nana'	245	Ardisia japonica	33
Androsace		Arenaria	
alpina	93	balerica	112
armena	92	obtusiloba	207
brevis	93	Arisaema	
brigantiaca	92	backii	214,215
bulleyana	297	candidissimum	215
carnea	88,90,92,96	purpureogaleatum	215
chamaejasme	85,92,207	sikokianum	214,215
ciliata	91	triphyllum	11
foliosa	295,296P	Aristea	194
geranifolia	295	Aristolocha macrophylla	11
hausmannii	91	Armeria juniperifolia	130

Arnebia echioides	90	Boltonia	28
Artemisia	189	Boykinia jamesii	168
arbuscula	85	Bruckenthalia spiculifolia	53,245
frigida	143C	Buddleya loricata	191
Aruncus sylvester	165	Bulbine	193
Asarum europaeum	52,55,165	Butomus umbellatus	204C
Asclepias incarnata	25	Buxus microphylla	245,269
Asperula		Calceolaria	
gussonii	94,110	biflora	95
pontica	111	darwinii	93
Asplenium		Calluna	245,268
incisum	181	Calochortus	169
sarelii	181	apiculatus	171,174
tenuicaule	181	catalinae	169,170
Aster		clavatus	169
alpigenus	288P,291	eurycarpus	172,174
alpinus	23,287,288	greenei	174
alpinus v. dolomiticus	288	gunnissonii	171,174
alpinus v. vierhapperi	288	kennedyi	169,169,173
bigelowii	289	lyallii	171
coloradoensis	290P,cov	macrocarpus	169,171,174
foliaceus v. apricus	292	nitidus	174
grindelioides	291	nuttallii	170,171,172
kumleinii	292 292	plummerae	170
linariifolius		purpurascens	172
oblongifolius	292	venustus venustus v. citrinus	169,172
pattersonii	289P 292		174 174
scopulorum	292	venustus v. oculatus	174
stenomeres	292	venustus v. purpurascens vestae	
tanacetifolia tibeticus	289	Calyptridium umbellataum	171,172,174 95
venusta	200	Campanula	95
xylorhiza	291	alpina	166,222C
Astragalus	201	andrewsii v. hirsuta	212
ceramicus	95	aucheri	273
gmelii	95	betulifolia	94
spatulatus	84,85,141C	bithynica	273
Athyrium	01,00,1110	carpatica	167
filix-femina	181	cashmeriana	212
goeringianum v. pictum	181	cochlearifolia	88,94,96,129,167,273
iseanum	181	garganica	273,278C
niponicum v. pictum	179C,181	glomerata	165
otophorum	179C,183	hakkiarica	212
Atriplex	188,189	'Joe Elliott'	134
Aubrieta	100	lasiocarpa	273
canescens	94	patula	165
pinardii	94	persicifolia	165
scardica	94	piperi	94,134,216
thessala	94	raineri	88,94,276
Azalea (named forms)	266,267	shetleri	134
Azorella	(17.16.17.16)	tatrae	166,223C
compacta	138	trachelium	165
patagonica	138	waldsteiniana	212
trifurcata	130	zoysii	134,212,216,273
Ballota africana	189	Carduncellus rhaponticoides	95
Barliera monticola	193	Carlina	
Bellium minutum	110	acanthifolia	131
Berkheya	192	acaulis	165
Betula	126,245	Carpinus betulis	53
Blechnum		Cassandra calyculata	268
niponicum	183	Castanea aentata	11.12
niponicum penna-marina	183 177C,183	Castanea dentata Castilleja coccinea	11,12 11

Cedrus deodara	245	× mantensiana	266
Centaurea achtarovii	94	x 'Napolitana'	246,266
Cercis		odora	265
canadensis	15	petraea	94
chinensis	15	retusa	88,94,96,246,265
Chaenorrhinum oreganifolium	90	tangutica	265
Chamaecyparis		Daucus carota	13
obtusa	112,246,270,281C	Degenia velebitica	91
pisifera	130,246	Delosperma	187,189,92,198C,200C
'Snow'	88	ashtonii	193
Chamaedaphne !calyculata	245	cooperi	192,200C,225
Chilopsis linearis	255	nubigenum	187,195,225
Chloraea	139	Delphinium	
Chrysanthemum alpinum	166	elatum	165
Cladium mariscoides	10	luteum	95
Cladonia psoromica	11,12	menziesii	291
Claytonia megarhiza	95	Dianthus	05 010 054
Clethra acuminata	11	alpinus	95,210,274
Colchicum		anatolicus	274
autumnale	165	basuticus	194
autumnale 'Waterlily'	16	callizonus	274
Conopholis americana	11	carthusianorum	165
Convallaria majalis	12,165	erinaceus	274
Convolvulus	10/	freynii	92
boissieri	136	gallicus	211
cantabricus	212	haematocalyx	274
Cornus		hungaricus	112,167
florida	15	microlepis	ernbergii 274
mas	54	monspessulanus ssp. st	SUBS 70 9 000 SUBS
Corydalis		pavonius	91
cava	54,56	simulans	26,110,274
flexuosa	135	tianschanicus	275
lutea	26	Diascia	186
marschalliana	54	anastrepta	192,200C
solida	54,56	integerrima	198C
Corylus maxima	53,54	Dicentra peregrina	88,94,216
Coryphantha vivipara	95	Dierama	191,194
Cotoneaster		Diervilla lonicera	11
adpressa	246	Digitalis grandiflora	165
apiculata	112,246	Dionysia involucrata	216
'Toulon Porter'	110	Disa	196 222C
Cotyledon orbiculatum	192,198C	Doronicum styriacea	2220
Crassula	192,193,199C	Douglasia	91
Crepis pygmaea	95	laevigata	91,275
Crocosmia	186,195	montana nivalis	91,273
Crocus vernus ssp. heuffelianus		Draba	91
Cryptomeria japonica	246,270		93,212
Cymophyllus fraseri	15	acaulis	
Cypripedium		aizoides	91,210
acaule	11	bryoides	88,91,96,112 111
calceolus	38C	bryoides v. imbricata	91
Dactylorhiza majalis	165	caucasica	91
Danae racemosa	269	compressa	112
Daphne	04.04 1400 147 044 044	ericoides	91
arbuscula	94,96,162P,167,246,266	hispanica	91
blagayana 'Carol Machie'	266	hoppeana	91
'Carol Mackie'	266	mollissima	93 275
caucasica	266	oligosperma	
cneorum	94,246,266,281C	paniculata 'Minutifolia	1 88 91
collina	266	parnassica	91
genkwa	266	paysonii	
jasminea	94	polytricha	93,131
kamschatica	266	propingua	93

rigida	88,91,96	Galaxia	189
rosularis	88,91,96	Galtonia viridiflora	194,203C
sibirica	94	Gardenia jasminoides	269
sierrae	91	Gaylussacia	
Drosanthemum	189	baccata	11
Drosera rotundifolia	10	brachycera	246,268
Dryopteris		Gazania	186,193
bissetiana	183	Gentiana	
championii	184	clusii	168
decipiens	183	froelichii	94
erythrosora	177C,182,183	grossheimii	93
erythrosora v. prolifica	182	newberryi	65
polylepis	180C,184	orbicularis	94
	183	punctata	166
purpurella	184		94
wallichiana		pyrenaica	36.37C
Eberlanzia	189,190	sedifolia	
Echeveria	186	sino-ornata	93,128
Edraianthus		verna	83,92,207
dinaricus	91	verna v. angulosa	65
pumilio	91	Gentianella	AL (10
serpyllifolia	91,117C	hirculus	36,61C
Enkianthus cernuus	279C	incurva	36
Ephedra		peruviana	36
americana	138	rupicola	37C
rupestris	138	saxicola	36,61C
Erica	192,268	vaginalis	36
Erigeron		weberbaurii	36
aureus	92,136	Geranium	
chrysopsidis	92	argenteum	91
compositus	92	dalmaticum	278C
pinnatisectus	119C,205,207	pulchrum	191
scopulinus	110	Geum radiatum	12
tweedyi	292	Gladiolus	165,193
Erinus alpinus	23,90	Glaucidium palmatum	215
Eriocephalus	189	Gypsophila	
Eriogonum	107	aretioides	91
· · · · · · · · · · · · · · · · · · ·	91,292	nana	211
caespitosum	91,292	repens	23
douglasii	85,93	Habenaria	11
flavum		Hakonechloa macra	274
kennedyi	93		36
ovalifolium	88,93,96,292	Halenia weddelliana	
thymoides	95	Haplopappus acaulis	142C
Eritrichium		Hebe	257C
howardii	88,94	'Andersonii Variegata'	263
nanum	85,94,216	'Anomala'	259C
Erodium chamaedryoides	130,278C	armstrongii	263
Erythronium dens-canis	50P,52,55	'Carl Teschner'	263
Eucomis humilis	194	coarctata	263
Eumorphia sericea	196	cupressoides	246,262
Euonymus japonica	246	'Edinensis'	263
Euphorbia		elliptica	261
clavarioides	193	'Emerald Green'	259C,263
pulvinata	193	'Franciscana Variegata'	263
	189	hectori v. demissa	263
Euryops	185	hulkeana	261
acraeus		lavaudiana	261
tysonii	191,198C		261
Fagus sylvatica	54	lycopodioides	257C,263
Felicia filifolia	191	ochracea	
Festuca	110	odora	258C
Fragaria vesca	53	'Pagei'	258C,263
Fumana thymifolia	95	pimeleoides	263
	56	pinguifolia	259C,263
Gagea pusilla Galax aphylla	11	propinqua	263

(D)	202	mintata	11,274
'Prostrata' raoulii	263 261	cristata forrestii	274
	261	graminea	274
salicifolia salicornioides	261	innominata	26,38C
speciosa	261,262	lacustris	274
subalpina	260C	laevigatua	25
tetragona	263	prismatica	274
'Youngii'	259C,263	pseudacorus	25
Hebenstreitia	193	setosa	274
Hedera		verna	274
helix	246	Isopyrum thalictroides	54
helix 'Arborescens'	294	Jasione amethystina	91
nepalensis	294	Jasminum parkeri	130
Helianthemum		Jeffersonia dubia	216
bryoides	91	Juniperus	
canum v. balcanum	93	chinensis	269
Helichrysum	190,191	communis	247,280C,283C
aureum	192	communis 'Compressa'	112
bellum	192	conferta	284C
chionosphaerum	193	horizontalis	248
flanaganii	195	squamata	259C,270
marginatum	186,192	Jurinella moschus	95
milfordiae	186	Kalmia latifolia	11,12
retortoides	196	Kelseya uniflora	84.93
sessiloides	192	Kniphofia	186
splendidum	196	Krapfia lecheri	138
trilineatum	196	Krigia montana	12
Helleborus		Lapeirousia	189
argutifolius	16	Laretia	138
orientalis	16	Larix	247
purpurascens	53	kaempferi	247
Hepatica	54	x eurolepis	95
× media		Laurentia minuta Laionhullum hurifolium	247,267
nobilis	52,53,165	Leiophyllum buxifolium Leontopodium nivale	91
transsilvanica	51,53P 199C	Lepidium nanum	84
Hermannia stricta	1990	Lesquerella	04
Hesperantha Heuchera	195	alpina	84,143C
grossularifolia	93	arizonica	207
pulchella	93	tumulosa	91
villosa	12	Leucanthemopsis alpinum	166
Hirpicium	186,194	Leucosidea	191
Homeria	189	Lewisia	272
Hosta yingeri	34,218	columbiana	60
Houstonia caerulea	11	cotyledon	57,95,272,277C
Hydrangea 'Pia'	34	longipetala	135
Hypericum		pygmaea	90,110
athoum	212	rediviva	88,95,135,146
coris	95	rupicola	95
densiflorum	10	stebbinsii	135
empetrifolium	130	tweedyi	90,216
gentianoides	12	Liabum	138
Iberis		Liatris aspera	11
candolleana	95	Lightfootia	189
pygmaea	92	Lilium	
saxatilis	92	auratum	16
Ilex	247	grayi	11
ambigua v. montana	11	mackliniae	132
crenata	247,269,247	martagon	165
Inula acaulis	95	Limonium minutum	95
Ionactis	292	Liriodendron tulipifera	12
Ipomoea	198C	Lithops	186
Iris		Ludwigia alternifolia	25

Lupinus		vulgare v. viride	4
breweri	95	Ornithogalum	189
lepidus ssp. lobbii	95	Orostachys spinosa	95
Lysimachia		Osteospermum	186
japonica v. minutissima	210	barberiae	195
punctata	204C	cuneatum	189
Machaeranthera	289,291	jucundum	195
Macowania		Othonna (sp. Basutoland)	186
glandulosa	202C	Oxalis	
sororis	196	geminata	139
Magnolia		depressa	186
acuminata	12	inops	186
grandiflora	34	squamata	139
tomentosa	16	Oxypolis rigidior	11
Malvastrum	138,140	Papaver	
Malephora	189	alpinum	26,92
Meconopsis betonicifolia	132	somniferum	163
Menziesia pilosa	11	Parahebe catarractae	263
Mertensia		Paranephelius bullatus	138
alpina	85,95,141C	Paraquilegia grandiflora	94
viridis	95	Paris quadrifolia	165
Mesembryanthemum	186,189	Parnassia grandiflora	10
Mibora minima	100,109	Paronychia	10
	167	argyrocoma	12
Moneses uniflora	186,189,194	chionaea	131
Moraea	100,109,194	Passerina montana	191
alpina	194	Paxistima canbyi	268
alticola			166,223C
carnea	194	Pedicularis verticillata Pediceastus simusonii	213
inclinata	194,203C	Pediocactus simpsonii	193
modesta	194	Pelargonium luridaum	195
trifida	194	Penstemon	225
Mutisia	140	'Claude Barr'	225
Morus bombycis	34	acaulis	84
Myosotis		angustifolius	84,131
alpestris	207,291	aridus	93
scorpioides	25	caespitosus	93
uniflora	135	caryi	84
Nandina		crandallii	275
v. capillaris	268	davidsonii	94,96,275
domestica	34,247,268	davidsonii ssp. menziesii	275
Nemesia	189,190,193	eriantherus	207
Nerine bowdenii	195	hallii	207
Notothlaspi rosulatum	94	humilis	84,142C
Oenothera tetragona	13	laricifolius	84,93,142C
Olsynium	139	linarioides	93,275
Ophiopogon juburan	34	newberryi	94
Origanum	3	pinifolius	275
acutidens	64C,cov	pumilus	84
amanum	2P,7,64C	rupicola	94.275
'Barbara Tingey'	8	teucrioides	93,207
calcaratum	4,5,64C	Petrocallis pyrenaica	91,207
heracleioticum	4	Petrophytum	
× hybridinum	8	caespitosum	83,254
'Kent Beauty'	8	cinerascens	93
laevigatum	6,64C	Phacelia sericea	95
libanoticum	6,63C	Phegopteris decursive-pinnata	183
marjorana	4	Pherolobus	189
microphyllum	4	Philadelphus microphyllus	254
rotundifolium	5,62C	Phlox	
scabrum	6P,7,62C	bifida	275
tournefortii	4	bryoides	91
vulgare	4	condensata	91,275
vulgare 'Aureum'	4,259C	douglasii	129
0			

hoodii	91,142C,216	hirsuta	207
maculata ssp. pyramidalis	12	hyacinthina	132
mesoleuca 'Mary Maslin'	135	japonica	25
pulvinata	88,91,96	marginata	207,212
subulata	11,12,23	minima	91,93,166,207
Phygelius capensis	191	modesta	92
Phyllactis	140	scotica	92
Physaria	110	tyrolensis	207
alpina	92,275	veris	165
	204C	villosa	91,207
didymocarpa aburniflora	85	'Windrush'	207
eburniflora	93,212	wulfeniana	93,207
Physoplexis comosa	93,212	Prunus spinosa	53
Picea abies	126,248,284C	Pseudotsuga menziesii	249
'Echiniformis'	16,205,248,270	Pteronia	189
	248,270	Pulmonaria angustifolia	52
glauca 'Little Gem'	240,270	Pulsatilla	01
	248	alpina	166
mariana	248,270	vulgaris	26,54
omorika		Quercus	20,04
orientalis	248,270,279C	alba	11,12
pungens	248,270 248	petraea	54
sitchensis			11
Pieris japonica	248,267	rubra v. borealis	11
Pinguicula vulgaris	167	Ranunculus	165
Pinus	240	aconitifolius	138
aristata	249	gusmannii	138
contorta	255	lecheri	
echinata	249	plantanifolius	165 139
leucodermis	249	Raoulia eximia	362C
mugo	249	Rhodiola rosea	302C
parviflora	249,270	Rhododendron	11
strobus	12,249,270	calendulaceum	11
sylvestris	249,270,282C,283C	catawbiense	11,12
taeda 'Nana'	34	degronianum	267
Platanthera chlorantha	165	fastigiatum	249
Pleione	186	ferrugineum	249
Podocarpus nivalis	270	hyperythrum	267
Podophyllum peltatum	11	indicum	266
Polemonium viscosum	95	keiskei	249,267
Polygala curtissii	12	kiusianum	250,277C
Polystichum		leucaspis	132
makinoi	184	maximum	11
neolobatum	184	metternichii	267
polyblepharum	178C,181,184	nakaharai	267
rigens	184	roseum	11
Poncirus trifoliata 'Flying Dragor	n' 34	yakushimanum	249,267
Potentilla		Rhodohypoxis	130,195
nevadensis	131	Rhynchospora alba	11
nitida	131	Rosa	
tridentata	12	gallica var. officinalis	28
Prenanthes altissima	11	'Petite Pink'	35
Primula		Ruschia	189,190,192
allionii	93	putterillii	192
angustifolia	85,cov	Ruscus aculeatus	269
auricula	93,167,168,207	Salix	
× bileckii	91	herbacea	250
clarkei	93	nivalis	250
clusiana	207	reticulata	95,250
daonensis	207	retusa	250
farinosa	206	Salvia officinalis 'Icterina'	259C
frondosa	206	Sanguinaria canadensis	11
glaucescens	207	Sarcococca hookeriana	269
halleri	206	Sarcopoterium	189
(matter)	200		107

Saxifraga		Sympnyanara wanneri	211
\times apiculata	91	Syringa oblata v. dilatata	35
\times elisabethae	91	Talinum	275
federici-augusti	91	brevifolium	84
ferdinandi-coburgi	91	okanoganense	84,95
flagellaris	141C	pulchellum	84
'Foster's Red'	111	sedoides	84,95
hostii	111	Taxodium distichum	250
'Lady Beatrix Stanley'	111	Taxus baccata	250
	90	Telesonix jamesii	85,93
longifolia michauxii	12	Teucrium subspinosum	212
	111	Thalictrum kiusianum	112
'Opalescent'			112
paniculata	110,111	Thlaspi	01
paniculata 'Minutifolia'	92,96	rotundifolium	91
trifurcata	94	stylosum	91
× engleri	111	Thuja occidentalis	250
× mariae-theresiae	111	Thymus 'Elfin'	91,212
× petraschii	111	Tofieldia racemosa ssp. racemosa	10,11
x salmonica	111	Townsendia	207
'Winifred Bevington'	111	alpigena	84,291
Scabiosa		exscapa	85,129P
drakenbergensis	192	hookeri	84
lucida	167	rothrockii	93,275
ochroleuca	165	Trifolium pratense	13
Sciadopitys verticillata	250	Trillium	
Scilla bifolia	56		3C,45,163,49C
Scleranthus	00	grandiflorum 'Smith's double'	41C
biflorus	130	grandiflorum v. roseum	43C
uniflorus	250	grandiflorum f. petalosum	47
	291	Trollius altissimus	167
Sclerocactus parviflorus	291		107
Sedum		Tsuga canadensis 12,16,250	,269,270,283C
pachyclados	COV		12,251
pilosum	95	caroliniana Training Basedari	
spathulifolium	110	Tulipa vvedenskyi 'Tangerine Beauty'	16,17C
spectabile	28	Tylocodon	188
telephoides	12	Ulmus parviflora	94,251
Selaginella densa	85	Ursinia alpina	196
Selago	189,192	Utricularia cornuta	10
Senecio		Vaccinium	
canaus	143C	constablaei	11
speciosus	192	macrocarpon	268
Sequoia sempervirens 'Adpressa'	16	myrtillus	53
Shortia		stamineum	268
galacifolia	216	vitis-idaea	53,168,251
soldanelloides	216	Valeriana rigida	140
Silene acaulis	23,88,96,166,207	Verbascum	
Sisyrinchium	139	acaule	131
Skimmia		dumulosum	212,278C
japonica	269	Veronica	
	269	bombycina	93
reevesiana Condemakia askaina	209	liwanensis	225
Smelowskia calycina	2/5		12
Soldanella	211	officinalis	
carpatica	166	oltensis	286
hungarica	167	serpyllifolia	12
Sphaeromeria nuttallii	292	Viburnum	
Sphagnum subsecundum	11	awabuki 'Chindo'	35
Spiranthes cernua	11	davidii	270
Spirea japonica	250	× carlcephalum	16
Spraguea umbellata	95	Viola	
Stachys	189	bangii	137
Streptocarpus gardenii	193	betonicifolia	300
Styrax japonicus	35	cazorlensis	134
Sutera	192	chaerophylloides	298
	172	chine of high states	200

confusa v. nagasakiensis	300	violacea f. makinoi	300,301C
cornuta	185	violacea f. versicolor	299
eizanensis	298,303C	yedoensis	300P
grypoceras	299	Vitaliana primuliflora	88,94,96,144C,145
japonica	298,301C	Wahlenbergia undulata	194
mandshurica	300,302C	Werneria humilis	139
nivalis	137	Woodsia polystichoides	177C,183
obtusa	299	Xerophyllum asphodeloides	15P
ovato-oblonga	299	Xylorhiza glabriuscula	291
parvifolia	137	Xyris torta	11
sieboldii	298,302C	Yucca baccata	204C
variegata	131	Zaluzianskya	192
verecunda v. yakushimana	109P	Zantedeschia albimaculata	191
violacea	299P,304C	Zizia aurea	11

Titles and Subjects_

Andes, A Few Gentianaceae of the	
Anemone caroliniana	227
Asters	287
Awards	
Award of Merit: Ev Whittemore2	18P
Award of Merit: Barry Yinger2	17P
Edgar T. Wherry Award: Noel Holmgren22	26P
Marcel LePiniec Award: Panayoti Kelaidis22	20P
Marvin Black Award: Eleanor Brinkerhof Spingarn2	I9P
Blue Mountain Pass	2C
Bluff Mountain	9
Book Review	
A Garden of Conifers, Robert Obrizok	306
Bitterroot, Jerome deSanto	146
Blooms of Bressingham Garden Plants, A. & A. Bloom	147
Encyclopaedia of Alpines, Kenneth Becket, Editor	305
Gardening with Perennials, Joseph Hudak	147
Nature's Champion: B. W. Wells, James Troyer	.66
The Genus Arum, Peter Boyce	228
Waterscaping, Judy Glattstein	307
Calochortus, Sensational Native American	169
Country Garden in North Carolina	
Care of Troughs Conifers, Dwarf	25
Conifers, Dwarf	4C
Daphne arbuscula, On the track of,	63
Design, Rock Garden: Tips for Beginners	21
Drakensberg1	
Dwarf Shrubs For the Southeastern Rock Garden	.65
Elizabeth Lawrence Writes to a Gardening Friend	27
Fern Garden, Pacific Treasures for the1	81
Etiquette2	93
Gardens	
Brockengarten (Germany)1	33
Faiferlik's Garden (Czech Rep.)175,204C,21	9C
Fort Courage (NC)	DC
Kenilworth Gardens (NC)	14
The Lake Garden (NC)15,1	7C
Murphy's Garden (NC)	9C
Growing from Seed	
Harmony with Nature1	
Hebes	
Hedera helix 'Arborescens'	94
Hellehores, Henstiges and Other Plants in Romania	

Hepaticas and Other Plants in Romania	
Hypertufa Rocks	
Karroo	
Mont-aux-Sources	
Japanese Violets	
Notes on Nomenclature	
On the Track of Daphne arbuscula	
Origanums	
Pacific Treasures for the Temperate Fern Garden	
Plants for Troughs	
Propagating Some Unusual Plants	
Rock Garden Design: Tips for Beginners	
Romania, Hellebores, Hepaticas and Other Plants in	
Santa's Helper	
Seed, Growing from	
Showing Your Garden	
Shrubs for the Rock Garden, Western Natives	
Shrubs for the Southeastern Rock Garden, Dwarf	
Soils for Troughs and Other Containers	
South African Journal, Karroo to the Drakensberg	
Stellar Asters	
Thirty-six Years Ago	
Tips on Propagating Some Unusual Plants	
Tips on Troughs	
Trillium grandiflorum, Forms, Doubles and Diseases	
Troughs Care of	
Trough Construction101,103P,104P,107	P,108P
Troughs, a Few More Comments	205
Transher A Consist Louis Affair	
Trough Landscaping 87P.88P.96P.110 to 112	P,130P
Trough Landscaping	212,271
Troughs, Planted	C,143C
Troughs, Soils for	113
Troughs Tips on	127
Two Gardens of North Carolina's Blue Ridge	14
Unusual Plants to Accompany Your Rock Garden	
Violets, Japanese	
Vitaliana primuliflora	145
Western Natives: Shrubs for the Rock Garden	
What Do They Want?	
Woody Plants For the Alpine Rock Garden	
woody man's for the Alphie Rock Guidenamina	

Hellebores, Hepaticas and Other Plants in Romania5

Artists_

Albert, Betty Ann	
Bartlett, Ann	
Bartlett, Dick	97,98,100,117,118
Blaha, Millie	
Blaxland, Kim	
Case, Frederick W.	
Crawford, Carolyn	
	9,280,282,283,284
	9,129,162,252,264
Faiferlik, Jaroslav	
	3,104,107,108,124
Janicki, Lynn	
Jones, James	144
Jones, Paul	
Kelaidis, Gwen	120,141,142,143
Kelaidis, Panayoti2,64,121,197 to 203,2	58,288 to 290,361
Kittredge, Wayne	

Authors and Reviewers_

Barr, Claude

Calochortus, Sensational Native American Tulips169
Bartolomei, Robert
Encyclopaedia of Alpines, Kenneth Beckett, Editor305
Bishop, Matt
Hellebores, Hepaticas and Other Plants in Romania51
Blaxland, Kim
Japanese Violets, An Introduction
Borland, Jim
Soils for Troughs and Other Containers113
Case, Frederick W.
Trillium grandiflorum, Forms, Doubles and Diseases45
Charlesworth, Geoffrey Plants for Troughs
Coe, Clark
A Garden of Conifers, Robert Obrizok
Cross, James
Woody Plants For the Alpine Rock Garden243
Davidson, LeRoy B.
Bitterroot, Jerome deSanto
Faden, Bob
Showing Your Garden
Faiferlik, Jaroslav
Harmony with Nature175
Fingerut, Joyce
Growing from Seed
Noel Holmgren (Edgar T. Wherry Award)226
Glattstein, Judy
The Genus Arum, Peter Boyce
Gregg, Jude
Ev Whittemore (Award of Merit)218
Hale, David
A Few Gentianaceae of the Andes
Jones, James
Vitaliana primuliflora145
Jones, Paul
Dwarf Shrubs For the Southeastern Rock Garden265
Kelaidis, Gwen
Troughs: A Special Love Affair
Kelaidis, Panayoti
Origanums: Seasonings for the Summer Doldrums3
South African Journal, Karroo to the Drakensberg 185
Stellar Asters: New Worthies from the West
Kistler Anita
Care of Troughs
Kittredge, Wayne
Hypertufa Rocks
Santa's Helper
Loewer, Peter

Knapp, Joann	
Korn, Larry	
Lambert, Jack	
Loewer, Peter	
Lowry, Ned	
Martin, Paul	
Means, Bob	
Means, Joan	
Murfitt, Rex	
Murphy, G.L.	
Nelson-Nold, Cindy	
Palmer, David	
Schellinger, Karen	
Slater, Michael	
Thomas, Lawrence	
Vanderpoel, Waid	100,119,120,122,123

Two Gardens of North Carolina's Blue Ridge	
Means, Joan	
Androsace foliosa	
On the Track of Daphne arbuscula	
Murfitt, Rex	
Tips on Troughs	127
Murphy, Norma	
A Country Garden in North Carolina	25
Nicholls, Graham	
Tips on Propagating Some Unusual Plants	
Nickou, Nickolas	
Hedera helix 'Arborescens'	
Nold, Bob	
What Do They Want?	
Olsen, Sue	
Pacific Treasures for the Temperate Fern Gar	den 181
Palmer, David	
Hebes	
Raulston, J. C.	
Unusual Plants to Accompany Your Rock Ga	rden 33
Redfield, Richard	a diciti minoo
Eleanor Brinkerhof Spingarn (Marvin Black A	Aurand) 210
	Awaru) 219
Richter, Wolfram	100
The Brockengarten	
Schellinger, Karen	0.07
Anemone caroliniana	
Shapiro, Cecile	
Blooms of Bressingham Garden Plants, A. & A. I	Bloom .147
Gardening with Perennials, Joseph Hudak	147
Slater, Michael	
Trough Construction	
Snyder, Sandy	
Panayoti Kelaidis (LePiniec Award)	220
Thomas, Lawrence B.	
Container Alpines	
Vanderpoel, Waid	
Troughs, a Few More Comments	
Wagner, Jeffrey	
Western Natives: Shrubs for the Rock Garder	n253
Walker, Sally	
Thirty-six Years Ago	132
Ward, Bobby	
Bluff Mountain: North Carolina's Natural Ro	ck Carden9
Elizabeth Lawrence Writes to a Gardening Fr	
Nature's Champion: B. W. Wells, James Troyer	
Watson, John	
Notes on Nomenclature	127
Whittemore, Ev Rock Garden Design: Tips for Beginners	
Rock Garden Design: Tips for beginners	

Chapter Chairpersons _____

Adirondack	Bill Plummer, 10 Fox Lane East, Painted Post, NY 14870	
Allegheny	Al Deurbrouck, 6915 Hilldale Drive, Pittsburgh, PA 15236	
Berkshire	Doroyth Clark, Route 1, Box 58, Stamford, NY 12167	
Calgary/Alberta	Sheila Paulsen, 6960 Leaside Dr., SW, Calgary, Alberta, Canada	
Columbia-Willamette	Don Howse, 41370 SE Thomas Road, Sandy, OR 97055	
Connecticut	Sally Katkaveck, 82 Ashford Road, Ashford, CT 06278-9609	
Delaware Valley	Jane Grushow, 213 Meadow Valley Road, Ephrata, PA 17522	
Emerald	Loren Russell, 3420 SW Willamette, Corvallis, OR 97330	
Gateway	June Hutson, 10601 Knollside Circle, St. Louis, MO 62123	
Great Lakes	Richard Punnett, 41420 Harris Rd., Belleville, MI 48111	
Hudson Valley	Thomas Stuart, PO Box 517, Croton Falls, NY 10519	
Long Island	Shelley Herlich, 43 Greenfield Lane, Commack, NY 11725	
2	Fred Knapp, 58 Kaintuck Lane, Locust Valley, NY 11560	
Manhattan	Lawrence Thomas, 340 E. 74th, #11G, New York, NY 10021	
Minnesota	Steve Roos, 311 Sunnydale Ln. S.E., Rochester, MN 55904	
Mt. Tahoma	Steven Hootman, PO Box 3798, Federal Way, WA 98063	
New England	Stuart Sotman, 73 Mt. Vernon St., West Roxbury, MA 02132	
Newfoundland	Bodil Larsen, Box 50517, SS#3, St. John's, Newfoundland A1B 4M2	
Northwestern	Judith Jones, 1911 Fourth Ave. W., Seattle, WA 98119	
Ohio Valley	Barbara Abler, 990 Blind Brook Dr., Worthington, OH 43235	
Ontario	Andrew Osyany, Box 146, Shelburne, Ontario, L0N 1S0, Canada	
Ottawa Valley	Lois Addison, 201 Wagon Dr., Box 9015, RR 1 Dunrobin,	
	Ont. KOA 1T0 Canada	
Piedmont	Norman Beal, 2324 New Bern Ave., Raleigh, NC 27708	
Potomac Valley	Robert Faden, 415 E. Mason Ave., Alexandria, VA 22301	
Rocky Mountain	Marilyn Raff, 8055 W. Ontario Place, Littleton, CO 80123	
Shasta	Fai Schwarzenberg, 7800 French Creek Rd., Etna, CA 96027	
Siskiyou	Barbara Lane, 2945 Lone Pine Road, Medford, OR 97504	
Southern Appalachian	Furman (Frank) Strang, 105 Albany Rd., Oak Ridge, TN 37830	
Watnong	Jeanne Will, Rd. 2, Box 119, Chester, NJ 07930	
Wasatch	Bruce Grable, 2166 Wellington, Salt Lake City, UT 84106	
Western	Jana Olson Dobrinsky, 917 Avis Dr., El Cerrito, CA 94530	
Wisconsin-Illinois	Jack Ferreri, 3118 Timber Lane, Verona, WI 53593	
Bulletin Staff		

Editor	Gwen Kelaidis	(303) 32	2-1410
1410 Eudora Stre		et, Denver, Colorado 8	0220
Advertising M	anager Al Deurbrouck	(412) 65	3-0281
	6915 Hilldale Dri	ve, Pittsburgh, Pennsy	lvania 15236
Proofreading A	ssistants Barbara and Ted		
	Bernice Petersen,	Littleton, Colorado	
	Anne Spiegel, Wa	appingers Falls, New Y	(ork
Editorial Advis	sors Grazyna Grauer,	Columbus, Ohio	
	Rochelle Herlich,	Commack, New York	
	Faith Magoun, M	lanchester, Massachuse	etts
Guest Artists	Cindy Nelson-Nold	James Cross	Larry Korn
	Kim Blaxland	David Palmer	Paul Jones
	Betty Ann Sacks Albert	Lawrence Thomas	Lynn Janicki
	Rebecca Day-Skowron	Panayoti Kelaidis	Joan Means

Chapter Chairpersons _____

Adirondack	Bill Plummer, 10 Fox Lane East, Painted Post, NY 14870
Allegheny	Al Deurbrouck, 6915 Hilldale Drive, Pittsburgh, PA 15236
Berkshire	Doroyth Clark, Route 1, Box 58, Stamford, NY 12167
Calgary/Alberta	Sheila Paulsen, 6960 Leaside Dr., SW, Calgary, Alberta, Canada
Columbia-Willamette	Don Howse, 41370 SE Thomas Road, Sandy, OR 97055
Connecticut	Sally Katkaveck, 82 Ashford Road, Ashford, CT 06278-9609
Delaware Valley	Jane Grushow, 213 Meadow Valley Road, Ephrata, PA 17522
Emerald	Loren Russell, 3420 SW Willamette, Corvallis, OR 97330
Gateway	June Hutson, 10601 Knollside Circle, St. Louis, MO 62123
Great Lakes	Richard Punnett, 41420 Harris Rd., Belleville, MI 48111
Hudson Valley	Thomas Stuart, PO Box 517, Croton Falls, NY 10519
Long Island	Shelley Herlich, 43 Greenfield Lane, Commack, NY 11725
U	Fred Knapp, 58 Kaintuck Lane, Locust Valley, NY 11560
Manhattan	Lawrence Thomas, 340 E. 74th, #11G, New York, NY 10021
Minnesota	Steve Roos, 311 Sunnydale Ln. S.E., Rochester, MN 55904
Mt. Tahoma	Steven Hootman, PO Box 3798, Federal Way, WA 98063
New England	Stuart Sotman, 73 Mt. Vernon St., West Roxbury, MA 02132
Newfoundland	Bodil Larsen, Box 50517, SS#3, St. John's, Newfoundland A1B 4M2
Northwestern	Judith Jones, 1911 Fourth Ave. W., Seattleo, WA 98119
Ohio Valley	Barbara Abler, 990 Blind Brook Dr., Worthington, OH 43235
Ontario	Andrew Osyany, Box 146, Shelburne, Ontario, LON 1SO, Canada
Ottawa Valley	Lois Addison, 201 Wagon Dr., Box 9015, RR 1 Dunrobin,
	Ont. KOA 1T0 Canada
Piedmont	Norman Beal, 2324 New Bern Ave., Raleigh, NC 27708
Potomac Valley	Robert Faden, 415 E. Mason Ave., Alexandria, VA 22301
Rocky Mountain	Marilyn Raff, 8055 W. Ontario Place, Littleton, CO 80123
Shasta	Fai Schwarzenberg, 7800 French Creek Rd., Etna, CA 96027
Siskiyou	Barbara Lane, 2945 Lone Pine Road, Medford, OR 97504
Southern Appalachian	Furman (Frank) Strang, 105 Albany Rd., Oak Ridge, TN 37830
Watnong	Jeanne Will, Rd. 2, Box 119, Chester, NJ 07930
Wasatch	Bruce Grable, 2166 Wellington, Salt Lake City, UT 84106
Western	Jana Olson Dobrinsky, 917 Avis Dr., El Cerrito, CA 94530
Wisconsin-Illinois	Jack Ferreri, 3118 Timber Lane, Verona, WI 53593
D II I' CI K	

Bulletin Staff_____

Editor	Gwen Kelaidis	(303) 322-1410	
	1410 Eudora Street, Denver, Colorado 80220		
Advertising Manager	Al Deurbrouck	(412) 653-0281	
	6915 Hilldale Drive, Pitts	burgh, Pennsylvania 15236	
Proofreading Assistant	s Barbara and Ted Cochrar	e, Madison, Wisconsin	
	Anne Spiegel, Wappingers Falls, New York		
	Bernice Petersen, Littleton, Colorado		
Editorial Advisors	Rochelle Herlich, Commack, New York		
	Grazyna Grauer, Columb	ous, Ohio	
Guest Artists	Cindy Nelson-Nold	James Cross	
	Kim Blaxland	David Palmer	
	Paul Jones	Lawrence Thomas	
	Panayoti Kelaidis	Larry Korn	